

# PENNSYLVANIA PUBLIC UTILITY COMMISSION RATE COMPARISON REPORT APRIL 15, 2008

PREPARED BY:
THE BUREAU OF FIXED UTILITY SERVICES



Pennsylvania Public Utility Commission Rate Comparison Report April 15, 2008

Prepared by: The Bureau of Fixed Utility Services The Honorable Edward G. Rendell Governor of Pennsylvania

The Honorable Catherine Baker Knoll Lieutenant Governor of Pennsylvania

Members of the General Assembly,

I am pleased to submit for your review the Commission's Rate Comparison Report.

Act 201, signed into law on Nov. 30, 2004, added Section 308.1(b) to the Public Utility Code, 66 Pa. C.S. §308. Section 308.1(b) requires the Public Utility Commission to file an annual Rate Comparison Report (Report) with the Governor and the General Assembly on April 15, every year. The Report compares all categories of ratepayers for all electric and gas public utilities so that a reasonably accurate comparison of rates can be made between similar ratepayers receiving services in different service areas of the Commonwealth.

The first section of the Report provides information on electric service. The second section provides information on natural gas service. Each section contains a comparison table of all companies followed by individual company information.

Kendell J. Folland

Sincerely,

Wendell F. Holland

Chairman

# **Table of Contents**

Table of (	Contents	2
Introduct	ion	4
Section 1	: Electric Utilities	6
Ele	ctric Utilities Comparison	7
Ele	ctric Utilities Residential Monthly Bill Comparison	8
Citi	zens' Electric Company	10
Due	quesne Light	11
Me	tropolitan Edison Company	12
PE	CO Energy Company	13
Per	nnsylvania Electric Company	14
Per	nnsylvania Power Company	15
Pik	e County Light & Power Company	16
PP	L Electric Utilities Corporation	17
UG	I Utilities Inc.	18
We	Ilsboro Electric Company	19
We	st Penn Power d/b/a Allegheny Energy	20
Section 2	: Gas Utilities	21
Ga	s Utilities Comparison	22
Lar	ge Gas Utilities Residential Monthly Bill Comparison	25
Abl	e Company Ltd.	27
And	dreassi Gas Company	28
Baı	keyville Gas Company	29
Cha	artiers Natural Gas Company Inc.	30
Col	umbia Gas Company	31
CR	G Inc.	32
C.E	. Dunmire Gas Company	33
Equ	uitable Gas Company	34
Hei	rman Oil & Gas Co Inc.	35
Hei	man Riemer Gas Company	36
Kai	b & Kaib Gas Company	37

Larkin Oil & Gas Inc.	38
Mountain Energy Ltd.	39
National Fuel Gas Distribution Company	40
North East Heat & Light Company	41
PECO Energy Company	42
Peoples Natural Gas Company	43
Philadelphia Gas Works (PGW)	44
T.W. Phillips Gas & Oil Company	45
Pike County Light & Power Company	46
Pine-Roe Natural Gas Company Inc.	47
PPL Gas Utilities Corporation	48
SAR Gas Company	49
Sergeant Gas Company Inc.	50
Sigel Gas Company	51
UGI Utilities Inc.	52
UGI Penn Natural Gas Inc.	53
Valley Energy Inc.	54
Walker Gas and Oil Company	55
Wally Gas Company	56
Wyant & Mcrea Gas Company	57

# Introduction

To achieve an accurate comparison, the Commission established ratepayer categories and monthly usage parameters. These usage parameters include a demand component where applicable. The Commission also established that the rates used would be as of Jan. 31, 2008, and would be based on the Provider of Last Resort (POLR) default service for electric customers, or Supplier of Last Resort (SOLR) default service for gas customers<sup>1</sup>. All rates are for ratepayers not currently purchasing their gas or electric generation from competitive suppliers (non-shoppers) and reflect a monthly bill at the given usage parameters. The ratepayer classifications and usage assumptions are detailed below.

	Ratepayer Classification	Electric Usage	Gas Usage
1.	Residential	500 KWH	2 MCF
2.	Residential Heating	2,000 KWH	15 MCF
3.	Small Commercial	5 KW demand	150 MCF/year
		1,000 KWH	
4.	Medium Commercial	25 KW demand	500 MCF/year
		10,000 KWH	
5.	Large Commercial	500 KW demand	9,000 MCF/year
		200,000 KWH	
6.	Industrial	1,000 KW demand 400,000 KWH	>9,000 MCF/year
7.	Public Street Lighting (sodium vapor)	250 watts	N/A

KWH = Kilowatt hour, a standard measure of electricity usage calculated by multiplying total wattage by hours of use divided by 1,000, e.g. one 100-watt bulb will use 24 KWH in one month (30 days) if used eight hours a day [(100\*240)/1,000 = 24 KWH].

KW = Kilowatt (1000 watts), used as a demand measure for larger users of electricity. Essentially, it is a measure of the electrical capacity required by the customer at any instantaneous moment.

MCF = 1,000 cubic feet of gas, a standard measure of gas usage. It is the measure of the flow of cubic feet of gas through the meter.

Street lighting is determined as the cost of running one 250-watt sodium vapor light for a month.

4

<sup>&</sup>lt;sup>1</sup> PPL Electric Utilities, PECO Energy, Metropolitan Edison Company, Pennsylvania Electric Company and West Penn Power rates are subject to rate caps resulting from restructuring decisions. All other electric and gas customers are subject to POLR or SOLR decisions.

The Commission issued a Secretarial Letter by certified mail to the appropriate contact for every electric and gas utility. Utilities with Internet access were asked to download and fill out a rate table based on the ratepayer categories and usage parameters above. Utilities then submitted the forms via email with subsequent printed copies mailed to the Commission. Utilities without Internet access were asked to fill out enclosed hard copies of the rate tables and to submit those hard copies to the Commission. The Commission is grateful for the timely response of the utility companies.

The following sections present the rate tables for each utility, so an accurate comparison between utilities can be made. Section 1 begins with a comparison table between all of the electric utilities. After the comparison table, Section 1 presents each of the electric utilities, in alphabetical order, with their individual rate tables and a brief description of the utility, the applicable tariff number, and any unique company-specific information that is relevant to the rate information provided.

Section 2 contains the same information, also in the same format, for the gas utilities. The only exception is the beginning comparison tables, which are divided between the 1307(f)<sup>2</sup> and GCR<sup>3</sup> gas utilities. The comparison tables in the beginning of each section show the total charges for each rate classification between all of the electric and gas utilities. The individual company rate tables detail the separate pieces that make up the total charges for each rate classification. While the beginning tables of each section present the easiest measure of comparison for rates, the Commission encourages readers of this report to examine the full contents of Sections 1 and 2, to understand the components that make up the rate for any company and any unique situations that may affect the company's rates.

-

<sup>&</sup>lt;sup>2</sup> Gas utilities with over \$40 million in revenues and subject to rate filings under Section 1307(f) of the Public Utility Code, 66 Pa. C.S. § 1307(f).

<sup>&</sup>lt;sup>3</sup> Gas utilities with revenues under \$40 million that file annual Gas Cost Rate (GCR) adjustments.

# **Section 1: Electric Utilities**

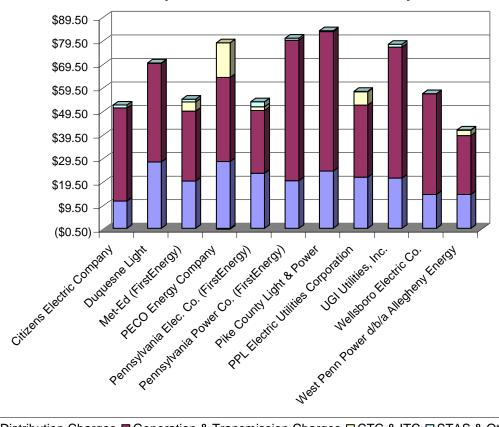
# **Abbreviations Used In The Tables**

- ➤ KWH Kilowatt Hours
- ➤ KW Kilowatt
- CTC Competitive Transition Charge, for companies still recovering stranded costs
- > ITC Intangible Transition Charge, for companies still recovering stranded costs
- > STAS State Tax Adjustment Surcharge

# **Electric Utilities Comparison**

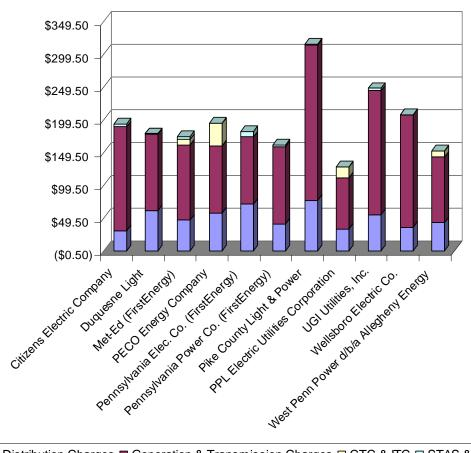
		เแซง		-							
Rate Classification	Citizens' Electric Company	Duquesne Light Company	Metropolitan- Edison Co. (FirstEnergy)	PECO Energy Company	Pennsylvania Elec. Co. (FirstEnergy)	Pennsylvania Power Co. (FirstEnergy)	Pike County Light & Power Co.	PPL Electric Utilities Corporation	UGI Utilities Inc.	Wellsboro Electric Co.	West Penn Power d/b/a Allegheny Power
using 500 KWH	<b>^</b>	<b>^-</b>	25105	<b>^-</b> 0 44	450.75	400 70	****	<b>A=0.10</b>	<b>***</b>	<b>A== 10</b>	
using 500 itevit	\$52.37	\$70.25	\$54.85	\$78.44	\$53.75	\$80.79	\$83.94	\$58.18	\$78.19	\$57.18	\$41.81
Residential Heating											
using 2000 KWH	\$192.95	\$178.24	\$174.02	\$193.96	\$181.38	\$161.26	\$314.66	\$127.55	\$247.42	\$206.91	\$152.13
Small Commercial											
(5KW Demand) using 1000 KWH	\$113.06	\$123.66	\$95.16	\$158.75	\$86.83	\$112.67	\$163.85	\$117.08	\$150.16	\$139.37	\$82.02
Medium Commercial	<u> </u>										
(25KW Demand) using 10,000 KWH	\$1,000.14	\$986.96	\$814.78	\$1,187.37	\$775.76	\$1,004.56	\$1,578.45	\$820.79	\$1,289.43	\$1,182.41	\$701.75
Large Commercial											
(500KW Demand) using 200,000 KWH	\$18,565.64	\$19,401.49	\$14,998.93	\$20,478.74	\$14,248.41	\$19,264.71	\$29,310.73	\$14,842.10	\$24,051.65	\$23,648.20	\$12,049.25
Industrial	<u> </u>										
(1000KW Demand) using 400,000 KWH	\$36,972.88	\$38,616.91	\$28,674.40	\$40,672.27	\$24,845.63	\$36,853.45	\$58,618.35	\$29,684.16	\$47,146.56	\$42,024.45	\$23,605.63
Public Street											
(Sodium Vapor Service) at 250 Watts	\$13.43	\$20.52	\$8.73	\$13.22	\$14.84	\$17.97	\$25.90	\$23.59	\$18.67	\$13.42	\$17.27

Electric Utilities: Residential 500 KWH
Total Monthly Bill Calculation as of January 31, 2008



□ Customer & Distribution Charges ■ Generation & Transmission Charges □ CTC & ITC □ STAS & Other

# Electric Utilities: Residential Heating 2,000 KWH Total Monthly Bill Calculation as of Jan. 31, 2008



■ Customer & Distribution Charges
■ Generation & Transmission Charges
□ CTC & ITC □ STAS & Other

# **Citizens' Electric Company**

Citizens' Electric Company, a subsidiary of C&T Enterprises Inc., serves roughly 5,500 residential, 1,000 commercial and 40 industrial customers. Their service territory consists of Lewisburg Borough and the townships of East Buffalo, Buffalo and Kelly in Union County, as well as West Chillisquaque in Northumberland County. Citizens' operates under the terms of Electric Tariff Pa. P.U.C. No. 14. With a service area of only 55 square miles, Citizens' is one of the smallest electric companies both in area and in number of customers included in this rate comparison. C&T Enterprises Inc. is a holding company owned by the Claverack and Tri-County Rural Electric Cooperatives for their for-profit enterprises. C&T also owns Valley Energy Inc. (gas) and Wellsboro Electric Company. Citizens' was engaged in a long-term contract to purchase power that expired this past year. Consequently, they had to purchase their power on the wholesale competitive market, leading to large increases in generation rates.

Utility: Citizens' Electric Company

Default Rate Schedule for Electric Service in the Commonwealth of Pennsylvania

Rates for Default Service

Rate Classification	Customer Charge	Distribution Charges	Generation (Energy) Charges	Transmission Charges	CTC (if applicable)	ITC (if applicable)	Universal Service	Education Charges	STAS	TOTAL
Residential										
using 500 KWH	\$3.56	\$8.05	\$39.51						\$1.25	\$52.37
Residential Heating										1
using 2000 KWH	\$3.56	\$26.73	\$158.06						\$4.60	\$192.95
Small Commercial										
(5KW Demand) using 1000 KWH		\$31.34	\$79.03						\$2.69	\$113.06
Medium Commercial (25KW Demand) using 10,000 KWH		\$186.04	\$790.28						\$23.82	\$1,000.14
Large Commercial										
(500KW Demand) using 200,000 KWH	\$40.63	\$2,277.20	\$15,805.60						\$442.21	\$18,565.64
Industrial										
(1000KW Demand) using 400,000 KWH	\$40.63	\$4,440.40	\$31,611.20						\$880.65	\$36,972.88
Public Street			<u> </u>			1			<u> </u>	l 
(Sodium Vapor Service) at 250 Watts***	) \$13.43									\$13.43

Notes: \*\*\* We only have 100 watt @ flat rate of \$8.28 per month, 400 watt @ \$13.43 per month.

# **Duquesne Light Company**

Duquesne Light, a subsidiary of Duquesne Light Holdings, serves approximately 525,000 residential, 54,000 commercial and 1,440 industrial customers. The service territory consists of parts of Allegheny and Beaver counties, in Western Pennsylvania. Duquesne Light operates under the terms of Electric Tariff Pa. P.U.C. No. 24. Duquesne Light Holdings was recently acquired by a consortium led by the Macquarie Group, which is a diversified international financial services organization based in Australia. This acquisition was originally announced on July 5, 2006, and became official on May 31, 2007, with approval from FERC and the PAPUC.

Utility: Duquesne Light Company

# Default Rate Schedule for Electric Service in the Commonwealth of Pennsylvania

# Rates for Default Service

Rate Classification	Customer Charge	Distribution Charges	Generation (Energy) Charges	Transmission Charges	CTC (if applicable)	ITC (if applicable)	Universal Service	Education Charges	STAS*	TOTAL
Residential										
using 500 KWH	\$7.00	\$21.16	\$35.78	\$6.17					\$0.14	\$70.25
Residential Heating										
using 2000 KWH	\$7.00	\$54.03	\$102.32	\$14.52					\$0.37	\$178.24
Small Commercial										
(5KW Demand) using 1000 KWH	\$30.00	\$8.32	\$72.72	\$12.35					\$0.27	\$123.66
Medium Commercial										
(25KW Demand) using 10,000 KWH	\$30.00	\$180.03	\$677.29	\$97.25					\$2.39	\$986.96
Large Commercial**										
(500KW Demand) using 200,000 KWH		\$3,658.20	\$14,540.00	\$1,155.00					\$48.29	\$19,401.49
Industrial**										
(1000KW Demand) using 400,000 KWH		\$7,130.40	\$29,080.00	\$2,310.00					\$96.51	\$38,616.91
Public Street					<u> </u>					
(Sodium Vapor Service) at 250 Watts		\$13.57	\$6.52	\$0.40					\$0.03	\$20.52

s: \*Effective 1/1/2008, STAS is set at -.2586% and is applied to distribution charges only. STAS at .2984% is applied to all gross charges.

\*\*All Duquesne customers with a peak demand greater than 300KW are enrolled in an hourly price plan for the generation component of their bill.

The generation rate used for this report was a calculated average based on historic hourly price service data throughout the past year, which led to a rate of 7.27 cents/kwh.

# **Metropolitan Edison Company**

Metropolitan Edison Company (Met-Ed), a subsidiary of FirstEnergy Corporation, serves approximately 478,000 residential, 61,000 commercial and 1,800 industrial customers. Met-Ed's service territory consists of parts of the Easton, Lebanon and Reading areas in Eastern Pennsylvania and the York Area in South Central Pennsylvania. The total service area is roughly 3,300 square miles. Met-Ed operates under the terms of Electric Tariff Pa. P.U.C. No. 50. FirstEnergy Corporation, headquartered in Akron, Ohio, is one of the country's largest investor-owned electric systems, serving approximately 4.5 million customers through its seven electric utility operating companies in Pennsylvania, Ohio, and New Jersey. Other FirstEnergy electric utility operating companies in Pennsylvania are the Pennsylvania Electric Company and the Pennsylvania Power Company.

Utility: Metropolitan Edison Company

Default Rate Schedule for Electric Service in the Commonwealth of Pennsylvania

Rates for Default Service

Rate Classification	Customer Charge	Distribution Charges	Generation (Energy) Charges	Transmission Charges	CTC (if applicable)	ITC (if applicable)	Universal Service	Education Charges	STAS	TOTAL
Residential										
using 500 KWH	\$8.11	\$12.01	\$23.29	\$6.38	\$3.88		\$1.08		\$0.10	\$54.85
Residential Heating							I			
using 2000 KWH	\$11.00	\$35.70	\$93.16	\$21.54	\$8.01		\$4.30		\$0.31	\$174.02
Small Commercial							I			
(5KW Demand) using 1000 KWH	\$10.88	\$12.71	\$48.69	\$12.52	\$10.19				\$0.17	\$95.16
Medium Commercial						1				
(25KW Demand) using 10,000 KWH	\$21.52	\$101.20	\$486.90	\$125.20	\$78.50				\$1.46	\$814.78
Large Commercial										
(500KW Demand) using 200,000 KWH	\$60.98	\$1,215.00	\$9,600.00	\$2,356.00	\$1,740.00				\$26.95	\$14,998.93
Industrial										
(1000KW Demand) using 400,000 KWH	\$235.28	\$1,728.00	\$18,432.00	\$4,424.00	\$3,803.60				\$51.52	\$28,674.40
Public Street										
(Sodium Vapor Service) at 250 Watts	\$8.71								\$0.02	\$8.73

Notes: Public Street Lighting is a bundled monthly charge per fixture.

# **PECO Energy Company**

PECO Energy Company (PECO), a subsidiary of the Exelon Corporation (Exelon), serves approximately 1.4 million residential, 154,000 small commercial and industrial, and 3,100 large commercial and industrial customers. PECO's service territory consists of parts of the following counties in Southeastern Pennsylvania: Philadelphia; Bucks; Delaware; Montgomery; Chester; and York. PECO operates under the terms of Electric Tariff Pa. P.U.C. No. 3. PECO also provides gas service to approximately 475,000 customers in the Philadelphia area. Exelon, through its utility operating companies, is one of the nation's largest electric utilities. Exelon is headquartered in Chicago and provides service to approximately 5.2 million customers in Illinois and Pennsylvania.

Utility: PECO Energy Company

Default Rate Schedule for Electric Service in the Commonwealth of Pennsylvania

Rates for Default Service

Rate Classification	Customer Charge	Distribution Charges	Generation (Energy) Charges	Transmission Charges	CTC (if applicable)	ITC (if applicable)	Universal Service	Education Charges	STAS	TOTAL
Residential										
using 500 KWH	\$5.18	\$23.20	\$32.95	\$2.75	\$3.42	\$11.33	\$0.60		(\$0.99)	\$78.44
Residential Heating										
using 2000 KWH	\$5.18	\$52.28	\$95.64	\$6.58	\$7.93	\$26.09	\$2.40		(\$2.14)	\$193.96
Small Commercial										
(5KW Demand) using 1000 KWH	\$8.81	\$21.04	\$80.58	\$7.44	\$12.16	\$30.42			(\$1.70)	\$158.75
Medium Commercial										
(25KW Demand) using 10,000 KWH	\$8.81	\$159.20	\$652.40	\$56.20	\$92.15	\$230.25			(\$11.64)	\$1,187.37
Large Commercial										
(500KW Demand) using 200,000 KWH	\$291.43	\$1,997.50	\$11,740.00	\$950.00	\$1,488.01	\$4,201.99			(\$190.19)	\$20,478.74
Industrial										
(1000KW Demand) using 400,000 KWH	\$291.43	\$3,995.00	\$23,480.00	\$1,900.00	\$5,159.69	\$6,220.31			(\$374.16)	\$40,672.27
Public Street										
(Sodium Vapor Service) at 250 Watts		\$7.11	\$4.00		\$2.18	\$0.21			(\$0.28)	\$13.22

13

# **Pennsylvania Electric Company**

Pennsylvania Electric Company (Penelec), a subsidiary of the FirstEnergy Corporation, serves approximately 505,000 residential, 80,000 commercial and 2,400 industrial customers. Penelec's service territory consists of parts of the following counties: Armstrong; Bedford; Blair; Bradford; Cambria; Centre; Clarion; Clearfield; Crawford; Cumberland; Erie; Forrest; Franklin; Huntingdon; Indiana; Jefferson; Juniata; Lycoming; McKean; Mifflin; Perry; Potter; Somerset; Sullivan; Susquehanna; Tioga; Venango; Warren; Wayne; Westmoreland; and Wyoming. Penelec's service territory comprises 17,600 square miles in Northern and Central Pennsylvania. Penelec operates under the terms of Electric Tariff Pa. P.U.C. No. 79. FirstEnergy Corporation, headquartered in Akron, Ohio, is one of the country's largest investor-owned electric systems, serving approximately 4.5 million customers through its seven electric utility operating companies in Pennsylvania, Ohio, and New Jersey. Other FirstEnergy electric utility operating companies in Pennsylvania are the Metropolitan Edison Company and the Pennsylvania Power Company.

Utility: Pennsylvania Electric Company

<u>Default Rate Schedule for Electric Service in the Commonwealth of Pennsylvania</u>

<u>Rates for Default Service</u>

Customer Charge	Distribution Charges	Generation (Energy) Charges	Transmission Charges	CTC (if applicable)	ITC (if applicable)	Universal Service	Education Charges	STAS	TOTAL
	Ī								
\$7.98	\$15.39	\$23.48	\$3.21	\$1.59		\$2.02		\$0.08	\$53.75
\$11.24	\$59.41	\$93.92	\$8.86	(\$0.38)		\$8.08		\$0.25	\$181.38
\$7.73	\$16.36	\$50.93	\$6.85	\$4.84				\$0.12	\$86.83
\$14.95	\$143.93	\$509.30	\$68.50	\$38.00				\$1.08	\$775.76
\$41.29	\$2,426.20	\$9,654.00	\$1,232.00	\$875.00				\$19.92	\$14,248.41
\$292.49	\$2,086.80	\$18,216.00	\$2,276.00	\$1,939.60				\$34.74	\$24,845.63
\$14.82								\$0.02	\$14.84
	\$7.98 \$11.24 \$7.73 \$14.95 \$41.29	\$7.98 \$15.39 \$11.24 \$59.41 \$7.73 \$16.36 \$14.95 \$143.93 \$41.29 \$2,426.20 \$292.49 \$2,086.80	\$7.98 \$15.39 \$23.48  \$11.24 \$59.41 \$93.92  \$7.73 \$16.36 \$50.93  \$14.95 \$143.93 \$509.30  \$41.29 \$2,426.20 \$9,654.00  \$292.49 \$2,086.80 \$18,216.00	\$7.98 \$15.39 \$23.48 \$3.21  \$11.24 \$59.41 \$93.92 \$8.86  \$7.73 \$16.36 \$50.93 \$6.85  \$14.95 \$143.93 \$509.30 \$68.50  \$41.29 \$2,426.20 \$9,654.00 \$1,232.00	Charges         Charges         Charges         (if applicable)           \$7.98         \$15.39         \$23.48         \$3.21         \$1.59           \$11.24         \$59.41         \$93.92         \$8.86         (\$0.38)           \$7.73         \$16.36         \$50.93         \$6.85         \$4.84           \$14.95         \$143.93         \$509.30         \$68.50         \$38.00           \$41.29         \$2,426.20         \$9,654.00         \$1,232.00         \$875.00           \$292.49         \$2,086.80         \$18,216.00         \$2,276.00         \$1,939.60	Charges         Charges         Charges         (if applicable)         (if applicable)           \$7.98         \$15.39         \$23.48         \$3.21         \$1.59           \$11.24         \$59.41         \$93.92         \$8.86         (\$0.38)           \$7.73         \$16.36         \$50.93         \$6.85         \$4.84           \$14.95         \$143.93         \$509.30         \$68.50         \$38.00           \$41.29         \$2,426.20         \$9,654.00         \$1,232.00         \$875.00           \$292.49         \$2,086.80         \$18,216.00         \$2,276.00         \$1,939.60	Charges         Charges         Charges         (if applicable)         (if applicable)         Service           \$7.98         \$15.39         \$23.48         \$3.21         \$1.59         \$2.02           \$11.24         \$59.41         \$93.92         \$8.86         (\$0.38)         \$8.08           \$7.73         \$16.36         \$50.93         \$6.85         \$4.84           \$14.95         \$143.93         \$509.30         \$68.50         \$38.00           \$41.29         \$2,426.20         \$9,654.00         \$1,232.00         \$875.00           \$292.49         \$2,086.80         \$18,216.00         \$2,276.00         \$1,939.60	Charges         Charges         Charges         (if applicable)         (if applicable)         Service         Charges           \$7.98         \$15.39         \$23.48         \$3.21         \$1.59         \$2.02           \$11.24         \$59.41         \$93.92         \$8.86         (\$0.38)         \$8.08           \$7.73         \$16.36         \$50.93         \$6.85         \$4.84           \$14.95         \$143.93         \$509.30         \$68.50         \$38.00           \$41.29         \$2,426.20         \$9,654.00         \$1,232.00         \$875.00           \$292.49         \$2,086.80         \$18,216.00         \$2,276.00         \$1,939.60	Charges         Charges         Charges         (if applicable)         (if applicable)         Service         Charges         STAS           \$7.98         \$15.39         \$23.48         \$3.21         \$1.59         \$2.02         \$0.08           \$11.24         \$59.41         \$93.92         \$8.86         (\$0.38)         \$8.08         \$0.25           \$7.73         \$16.36         \$50.93         \$6.85         \$4.84         \$0.12           \$14.95         \$143.93         \$509.30         \$68.50         \$38.00         \$1.08           \$41.29         \$2,426.20         \$9,654.00         \$1,232.00         \$875.00         \$19.92           \$292.49         \$2,086.80         \$18,216.00         \$2,276.00         \$1,939.60         \$34.74

Notes: Public Street Lighting is a bundled monthly charge per fixture.

# **Pennsylvania Power Company**

Pennsylvania Power Company (Penn Power), a subsidiary of FirstEnergy Corporation, serves approximately 139,000 residential, 19,000 commercial and 210 industrial customers. Penn Power's service territory consists of parts of the following counties: Allegheny; Beaver; Butler; Crawford; Lawrence; and Mercer. Penn Power's service territory comprises 1,100 square miles in Western Pennsylvania. Penn Power operates under the terms of Electric Tariff Pa. P.U.C. No. 35. FirstEnergy Corporation, headquartered in Akron, Ohio, is one of the country's largest investor-owned electric systems, serving approximately 4.5 million customers through its seven electric utility operating companies in Pennsylvania, Ohio, and New Jersey. Other FirstEnergy electric utility operating companies in Pennsylvania are the Pennsylvania Electric Company and the Metropolitan Edison Company.

Utility: Pennsylvania Power Company

Default Rate Schedule for Electric Service in the Commonwealth of Pennsylvania

Rates for Default Service

Rate Classification	Customer Charge	Distribution Charges	Generation (Energy) Charges	Transmission Charges	CTC (if applicable)	ITC (if applicable)	Universal Service	Education Charges	STAS	TOTAL
Residential										
using 500 KWH	\$8.89	\$11.34	\$59.67				\$0.31		\$0.58	\$80.79
Residential Heating										
using 2000 KWH	\$8.86	\$31.68	\$118.33				\$1.24		\$1.15	\$161.26
Small Commercial										
(5KW Demand) using 1000 KWH	\$14.44	\$8.72	\$88.70						\$0.81	\$112.67
Medium Commercial										
(25KW Demand) using 10,000 KWH	\$14.44	\$95.94	\$887.00						\$7.18	\$1,004.56
Large Commercial*										
(500KW Demand) using 200,000 KWH		\$1,387.00	\$17,740.00						\$137.71	\$19,264.71
Industrial*										
(1000KW Demand) using 400,000 KWH		\$1,670.00	\$34,920.00						\$263.45	\$36,853.45
Public Street										
(Sodium Vapor Service) at 250 Watts		\$9.15	\$8.69						\$0.13	\$17.97

Notes: "The generation rates used are the default service rates of 8.87 cents/kwh for Large Commercial customers and 8.73 cents/kwh for Industrial customers. Customers with a peak demand greater than 200KW may participate in an optional hourly pricing plan for their generation service. The hourly pricing plan will become mandatory in June of 2008 for all customers with a peak demand of at least 50KW.

# **Pike County Light & Power Company**

Pike County Light & Power Company (Pike), a subsidiary of Orange & Rockland Utilities Inc. serves approximately 3,600 residential and 970 commercial customers. Pike's service territory consists of Westfall, Milford and Dingman (northern section) townships, and Matamoras and Milford boroughs in Pike County, Northeastern Pennsylvania. Pike operates under the terms of Electric Tariff Pa. P.U.C. No. 8. Pike also provides natural gas service in Pennsylvania in Westfall Township and Matamoras Borough, Pike County. Orange & Rockland Utilities Inc. (O&R) through subsidiaries Pike County Light & Power and Rockland Electric Company, provide service to roughly 296,000 electric and 126,000 natural gas customers. Based in Pearl River, New York, O&R's service area covers 1,350 square miles in Southeastern New York, Northern New Jersey, and Northeastern Pennsylvania.

Utility: Pike County Light & Power Company

Default Rate Schedule for Electric Service in the Commonwealth of Pennsylvania

### Rates for Default Service

Rate Classification	Customer Charge	Distribution Charges*	Generation (Energy) Charges***	Transmission Charges	CTC (if applicable)	ITC (if applicable)	Universal Service	SBC**	STAS	TOTAL
Residential										
using 500 KWH	\$5.29	\$19.07	\$59.17					\$0.18	\$0.23	\$83.94
Residential Heating										
using 2000 KWH	\$5.29	\$71.10	\$236.68					\$0.72	\$0.87	\$314.66
Small Commercial									<u> </u>	
(5KW Demand) using 1000 KWH	\$5.30	\$38.63	\$119.11					\$0.36	\$0.45	\$163.85
Medium Commercial										
(25KW Demand) using 10,000 KWH	\$5.30	\$374.14	\$1,191.10					\$3.58	\$4.33	\$1,578.45
Large Commercial										
(500KW Demand) using 200,000 KWH	\$5.30	\$6,577.06	\$22,576.00					\$71.60	\$80.77	\$29,310.73
Industrial										
(1000KW Demand) using 400,000 KWH	\$5.30	\$13,156.31	\$45,152.00					\$143.20	\$161.54	\$58,618.35
Public Street									<u> </u>	
(Sodium Vapor Service) at 250 Watts		\$14.91	\$10.88					\$0.04	\$0.07	\$25.90

Notes:

\*\*System Benefits Charges

<sup>\*&#</sup>x27;Distribution Charges' includes transmission charges. The demand components are included where applicable.

<sup>\*\*\*</sup>The generation rates used were the monthly spot prices for the month of Jan. 2008, leading to 11.834 cents/kwh for residential,

<sup>11.911</sup> cents/kwh for small and medium commercial, and 11.288 cents/kwh for large commercial and industrial customers

Pike customers also have the option of participating in a fixed price retail aggregation plan provided by Direct Energy at 11.9 cents/kwh.

# **PPL Electric Utilities Corporation**

PPL Electric Utilities Corporation (PPL), a subsidiary of the PPL Corporation, serves approximately 1.2 million residential, 167,000 commercial, and 4,600 industrial customers. PPL's service territory consists of parts of the following counties in the eastern half of Pennsylvania: Berks; Bucks; Carbon; Chester; Clinton; Columbia; Cumberland; Dauphin; Juniata; Lackawanna; Lancaster; Lebanon; Lehigh; Luzerne; Lycoming; Monroe; Montgomery; Montour; Northampton; Northumberland; Perry, Pike; Schuylkill; Snyder; Susquehanna; Union; Wyoming; Wayne; and York. PPL operates under the terms of Electric Tariff Pa. P.U.C. No. 201. PPL also provides natural gas service in Pennsylvania. PPL Corporation, headquartered in Allentown, Lehigh County, delivers energy to nearly 4 million customers in Pennsylvania and the United Kingdom. This past year, PPL sold all of its regulated electricity delivery operations in Latin America.

Utility: PPL Electric Utilities Corporation

# <u>Default Rate Schedule for Electric Service in the Commonwealth of Pennsylvania</u>

### Rates for Default Service

Rate Classification	Customer Charge	Distribution Charges	Generation (Energy) Charges	Transmission Charges	CTC (if applicable)	ITC (if applicable)	Universal Service	Education Charges	STAS	TOTAL
Residential										
using 500 KWH	\$8.21	\$13.51	\$26.98	\$3.65	\$1.03	\$4.63			\$0.17	\$58.18
Residential Heating										
using 2000 KWH	\$18.39	\$14.33	\$64.02	\$14.60	\$0.32	\$15.48			\$0.41	\$127.55
Small Commercial						<u> </u>		<u> </u>		
(5KW Demand) using 1000 KWH	\$10.89	\$20.17	\$65.09	\$5.07	\$4.11	\$11.38			\$0.37	\$117.08
Medium Commercial										
(25KW Demand) using 10,000 KWH		\$105.50	\$546.53	\$50.70	\$18.45	\$97.05			\$2.56	\$820.79
Large Commercial										
(500KW Demand) using 200,000 KWH		\$835.00	\$10,798.50	\$973.00	\$552.00	\$1,637.50			\$46.10	\$14,842.10
Industrial										
(1000KW Demand) using 400,000 KWH		\$1,670.00	\$21,597.00	\$1,946.00	\$1,104.00	\$3,275.00			\$92.16	\$29,684.16
Public Street	<u> </u>		<u> </u>		<u> </u>	<u> </u>		<u> </u>		
(Sodium Vapor Service) at 250 Watts		\$18.77	\$3.92	(\$0.22)	(\$0.22)	\$1.27			\$0.07	\$23.59

17

# **UGI Utilities Inc. - Electric Division**

UGI Utilities Inc. (UGI), a subsidiary of UGI Corporation, serves approximately 54,000 residential, 7,400 commercial and 160 industrial customers. UGI's service territory consists of parts of Luzerne and Wyoming counties in Northeastern Pennsylvania. UGI operates under the terms of Electric Tariff Pa. P.U.C. No. 5. UGI also provides natural gas service in Pennsylvania. UGI Corporation, with principal offices in King of Prussia, Montgomery County, provides electric, gas, propane gas, and energy supply through its subsidiaries UGI Utilities Inc., AmeriGas Inc., and UGI Enterprises Inc.

Utility: UGI Utilities Inc. - Electric Division

# Default Rate Schedule for Electric Service in the Commonwealth of Pennsylvania

# Rates for Default Service

Rate Classification	Customer Charge	Distribution Charges	Generation (Energy) Charges	Transmission Charges	CTC (if applicable)	ITC (if applicable)	Bundled Charges	Education Charges	STAS*	TOTAL
Residential										
using 500 KWH	\$5.50	\$15.83	\$53.75	\$1.85					\$1.26	\$78.19
Residential Heating										
using 2000 KWH	\$5.50	\$48.96	\$181.59	\$7.40					\$3.97	\$247.42
Small Commercial										
(5KW Demand) using 1000 KWH	\$6.75	\$40.35	\$97.54	\$3.11					\$2.41	\$150.16
Medium Commercial			1							
(25KW Demand) using 10,000 KWH		\$345.10	\$902.70	\$20.95					\$20.68	\$1,289.43
Large Commercial										
(500KW Demand) using 200,000 KWH		\$3,569.30	\$19,707.60	\$389.00					\$385.75	\$24,051.65
Industrial										
(1000KW Demand) using 400,000 KWH		\$6,971.80	\$38,640.60	\$778.00					\$756.16	\$47,146.56
Public Street										
(Sodium Vapor Service at 250 Watts**	)						\$18.37		\$0.30	\$18.67

Notes: \*State Tax Adjustment surcharge is 1.63% effective Jan. 1, 2008.

# **Wellsboro Electric Company**

Wellsboro Electric Company (Wellsboro), a subsidiary of C&T Enterprises Inc., serves approximately 4,800 residential, 1,100 commercial and 14 industrial customers. Wellsboro's service territory consists of about 178 square miles in the Borough of Wellsboro and the townships of Charleston, Delmar and Middlebury in Tioga County in North Central Pennsylvania. Wellsboro operates under the terms of Electric Tariff Pa. P.U.C. No. 8. C&T Enterprises Inc. is a holding company owned by the Claverack and Tri-County rural electric cooperatives for for-profit enterprises. C&T also owns Valley Energy, Inc. (gas), and Citizens' Electric Company. Wellsboro was engaged in a long-term contract to purchase power that expired this past year. Consequently, they had to purchase their power on the wholesale competitive market, leading to the large increases in generation rates.

Utility: Wellsboro Electric Company

Default Rate Schedule for Electric Service in the Commonwealth of Pennsylvania

Rates for Default Service

Rate Classification	Customer Charge	Distribution Charges	Generation (Energy) Charges	Demand Charges	CTC (if applicable)	ITC (if applicable)	Universal Service	Education Charges	STAS	TOTAL
Residential				3	( 1   1   1   1	( -11				-
using 500 KWH		\$14.40	\$42.78							\$57.18
Residential Heating					1					
using 2000 KWH		\$35.79	\$171.12							\$206.91
Small Commercial										
(5KW Demand) using 1000 KWH		\$53.41	\$85.96							\$139.37
Medium Commercial										
(25KW Demand) using 10,000 KWH		\$207.55	\$855.61	\$119.25						\$1,182.41
Large Commercial										
(500KW Demand) using 200,000 KWH		\$4,151.00	\$17,112.20	\$2,385.00						\$23,648.20
Industrial										
(1000KW Demand) using 400,000 KWH		\$1,920.05	\$34,224.40	\$5,880.00						\$42,024.45
Public Street					<u> </u>					
(Sodium Vapor Service) at 250 Watts		\$7.60	\$5.82							\$13.42

Nonthly Minimum for residential is \$8.80.

Monthly Minimum for small commercial is \$8.34.

Public Street (Sodium Vapor) is at 150 watts.

# West Penn Power Company d/b/a Allegheny Power

West Penn Power d/b/a Allegheny Power (Allegheny), a subsidiary of Allegheny Energy Inc., serves approximately 615,000 residential, 81,000 commercial and 13,000 industrial customers. Allegheny's service territory consists of parts of the following counties in Southwestern and Central Pennsylvania: Adams; Allegheny; Armstrong; Bedford; Blair; Butler; Cameron; Centre; Clarion; Clinton; Elk; Fayette; Franklin; Fulton; Greene; Huntingdon; Indiana; Jefferson; Lycoming; McKean; Potter; Somerset; Washington; and Westmoreland. Allegheny operates under the terms of Electric Tariff Pa. P.U.C. No. 39. Allegheny Energy Inc. is a utility holding company that, through its subsidiaries, provides electric and natural gas service to about 4 million customers in Pennsylvania, West Virginia, Maryland, Virginia and Ohio. Allegheny Energy Inc. also has an electric generating subsidiary, Allegheny Energy Supply Company LLC.

Utility: West Penn Power Company

Default Rate Schedule for Electric Service in the Commonwealth of Pennsylvania

Rates for Default Service

Rate Classification	Customer Charge	Distribution Charges	Generation (Energy) Charges	Transmission Charges	CTC (if applicable)	ITC (if applicable)	Universal Service	Education Charges	STAS	TOTAL
Residential										
using 500 KWH	\$5.00	\$9.37	\$22.73	\$2.27		\$2.32			\$0.12	\$41.81
Residential Heating										
using 2000 KWH	\$5.00	\$37.48	\$90.92	\$9.02		\$9.26			\$0.45	\$152.13
Small Commercial	1		1							
(5KW Demand) using 1000 KWH		\$19.63	\$51.61	\$5.02		\$5.52			\$0.24	\$82.02
Medium Commercial										
(25KW Demand) using 10,000 KWH		\$160.79	\$450.08	\$41.05		\$47.74			\$2.09	\$701.75
Large Commercial	1		<del> </del>							
(500KW Demand) using 200,000 KWH		\$1,769.60	\$8,383.60	\$868.20		\$992.00			\$35.85	\$12,049.25
Industrial										
(1000KW Demand) using 400,000 KWH		\$3,293.60	\$16,569.60	\$1,714.20		\$1,958.00			\$70.23	\$23,605.63
Public Street	<u> </u>		<u> </u>		<u> </u>					
(Sodium Vapor Service) at 250 Watts	\$12.36		\$4.37	\$0.26		\$0.23			\$0.05	\$17.27

Notes: West Penn Power Company Sodium Vapor Overhead Service is Rate Schedule 57 and is 200 watts.

# **Section 2: Gas Utilities**

# **Abbreviations Used in the Tables**

- ➤ MCF One Thousand Cubic Feet, a standard gas measure
- > TCC Transition Cost Charge, for companies still recovering stranded costs
- > CCC Customer Choice Costs, for companies still recovering stranded costs
- ➤ GCR Gas Cost Rate
- > STAS State Tax Adjustment Surcharge
- > USC Universal Service Charge

# Gas Utilities Comparison - 1307(f) Companies\*

		ities								
Rate Classification	Columbia Gas of PA Inc.	Equitable Gas Company	National Fuel Gas Dist. Corp.	PECO Energy Company	The People's Natural Gas Company	Philadelphia Gas Works (PGW)	PPL Gas Utilities Corp.	T.W. Phillips Gas & Oil Company	UGI Penn Natural Gas Co. Inc.	UGI Utilities Inc.
Residential										
2 MCF (monthly bill)	\$36.30	\$42.29	\$40.31	\$32.77	\$35.04	\$47.57	\$42.87	\$38.10	\$38.33	\$38.07
Residential Heating										
15 MCF (monthly bill)	\$202.38	\$241.45	\$214.06	\$199.29	\$191.32	\$278.74	\$215.89	\$204.51	\$209.26	\$223.62
Small Commercial										
150 MCF/year (monthly bill)	\$163.93	\$200.96	\$181.39	\$175.00	\$163.92	\$232.56	\$181.00	\$183.12	\$180.66	\$199.51
Medium Commercial										
500 MCF/year (monthly bill)	\$512.74	\$641.21	\$539.91	\$549.94	\$552.25	\$733.20	\$530.48	\$577.07	\$536.41	\$636.88
Large Commercial					<u>.                                    </u>					
9000 MCF/year (monthly bill)	\$8,186.56	\$11,040.00	\$9,015.61	\$9,179.88	\$8,647.36	\$12,891.45	\$8,642.39	\$9,018.50	\$8,922.81	
Industrial										
> 9000 MCF/year (monthly bill)	\$8,377.73	\$11,040.00	\$8,866.87	\$8,635.06	\$8,444.02	\$12,921.42	\$8,642.39	\$16,603.89		

<sup>\* 1307(</sup>f) companies are those companies whose annual revenues are greater than \$40 million.

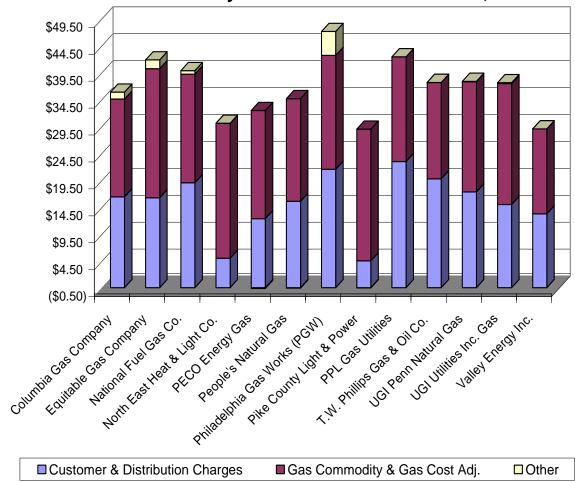
# **Gas Utilities Comparison - GCR Companies**

Ltd. \$45.00	Andreassi Gas Co. \$36.53	Barkeyville Gas Co. \$23.50	C E Dunmire Gas Co. Inc.	Chartiers Natural Gas Co. Inc.	CRG Inc.	Herman Oil & Gas Co. Inc.	Herman Riemer Gas Co.	Kaib & Kaib Gas Co.	Larkin Oil & Gas Co.	Mountain Energy Ltd.
			Inc.		Inc.	Gas Co. Inc.		Gas Co.	& Gas Co.	Energy Ltd.
			Inc.							3, 2
\$45.00	\$36.53	\$23.50	40-00							
\$45.00	\$36.53	\$23.50	20-00							
\$45.00	\$30.53	\$23.50		<b>MOD 04</b>	<b>#04.00</b>	CO4 44	<b>#00.00</b>	Ф40 F0	<b>#0.00</b>	¢40.00
			\$25.00	\$33.61	\$31.93	\$21.44	\$28.38	\$16.50	\$8.68	\$19.00
\$45.00	\$176.52	\$114.50	\$129.00	\$174.05	\$164.89	\$160.77	\$159.54	\$88.00	\$65.10	\$97.00
						<u> </u>				
150.00	\$149.01	\$109.38	\$143.00	\$156.58	\$149.32	\$133.97	\$134.31	\$74.25		
	,	7	*	*	*	,	*	, ,		
	\$456.18	\$306.25	\$434.67	\$486.95		\$446.62	\$428.59	\$234.67		
	,	7	*	*		Ť	*	,		
	\$7.761.40	\$4.975.00	\$7.518.00	\$8.510.09			\$7.590.81			
	<b>4</b> 1,1.0.11.0	<b>V</b> 1,01 0100	41,0100	40,0100			<b>4</b> 1,000101			
			50.00 \$149.01 \$109.38 \$456.18 \$306.25	50.00 \$149.01 \$109.38 \$143.00 \$456.18 \$306.25 \$434.67	50.00 \$149.01 \$109.38 \$143.00 \$156.58 \$456.18 \$306.25 \$434.67 \$486.95	50.00 \$149.01 \$109.38 \$143.00 \$156.58 \$149.32 \$456.18 \$306.25 \$434.67 \$486.95	50.00 \$149.01 \$109.38 \$143.00 \$156.58 \$149.32 \$133.97 \$456.18 \$306.25 \$434.67 \$486.95 \$446.62	50.00 \$149.01 \$109.38 \$143.00 \$156.58 \$149.32 \$133.97 \$134.31 \$456.18 \$306.25 \$434.67 \$486.95 \$446.62 \$428.59	50.00 \$149.01 \$109.38 \$143.00 \$156.58 \$149.32 \$133.97 \$134.31 \$74.25 \$456.18 \$306.25 \$434.67 \$486.95 \$446.62 \$428.59 \$234.67	50.00 \$149.01 \$109.38 \$143.00 \$156.58 \$149.32 \$133.97 \$134.31 \$74.25 \$456.18 \$306.25 \$434.67 \$486.95 \$446.62 \$428.59 \$234.67

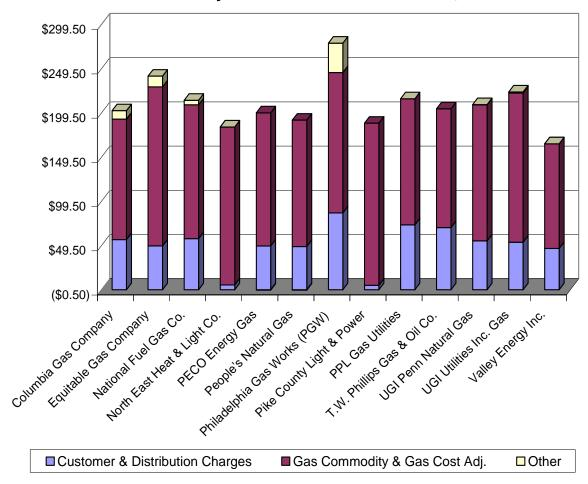
# **Gas Utilities Comparison - GCR Companies**

	North East	Pike County	Pine-Roe	SAR	Sergeant	Sigel Gas	Valley	Walker Gas &	Wally	Wyant &
Rate Classification	Heat & Light Co.	Light & Power Co.	Natural Gas Co. Inc.	Gas Co.	Gas Co. Inc.	Co.	Energy Inc.	Oil Co.	Gas Co.	Mcrea Gas Co.
Residential										
2 MCF (monthly bill)	\$30.55	\$29.43	\$18.74	\$24.00	\$22.65	\$28.29	\$29.49	\$34.06	\$19.06	\$28.00
Residential Heating										
15 MCF (monthly bill)	\$183.92	\$188.28	\$155.30	\$173.50		\$163.46	\$164.94	\$190.44	\$77.95	\$145.00
Small Commercial										
150 MCF/year (monthly bill)	\$170.35	\$169.94			\$124.65	\$137.46	\$134.01	\$160.18	\$66.63	
Medium Commercial										
500 MCF/year (monthly bill)	\$534.81	\$539.00			\$393.56	\$440.73	\$426.53		\$198.75	
Large Commercial										
9000 MCF/year (monthly bill)	\$9,400.12	\$8,925.52					\$7,530.94			
Industrial										
> 9000 MCF/year (monthly bill)	\$9,468.81	\$8,925.52					\$6,962.05			

Large Gas Utilities (over 1,000 customers): Residential 2 MCF
Total Monthly Bill Calculation as of Jan. 31, 2008



Large Gas Utilities (over 1,000 customers): Residential Heating 15 MCF
Total Monthly Bill Calculation as of Jan. 31, 2008



# **Able Company Ltd.**

Able Company Ltd. (Able) provides natural gas service in Kittanning Township and Wayne Township in Armstrong County, Upper Burrell and Hempfield townships in Westmoreland County, and Armstrong Township in Indiana County. Able operates under Gas Tariff Pa. P.U.C. No. 1. Able provides a flat rate for all thousand cubic feet (MCF) of gas consumed for both residential and commercial customers. Residential rates are gauged according to the square footage of a building and consist of the following categories: mobile home; detached garage with gas heater; and house and swimming pool with heater.

For the purpose of this report, the residential rate was calculated using a house consisting of between 1,300 and 1,500 square feet, and a commercial building consisting of between 2,000 to 3,000 feet.

Utility: Able Company Ltd.

Default Rate Schedule for Gas Service in the Commonwealth of Pennsylvania

# Rates for Default Service

Rate Classification	Customer Charge	Commodity Charge	Distribution Charge	Gas Cost Adjustment	Customer Choice Costs	Universal Service Charge	Education Charge	STAS	TOTAL
Residential									
2 MCF (monthly bill)	\$45.00								\$45.00
Residential Heating									
15 MCF (monthly bill)	\$45.00								\$45.00
Small Commercial									
150 MCF/year (monthly bill)	\$150.00								\$150.00
Medium Commercial 500 MCF/year (monthly bill)									
. ,									
Large Commercial									
9000 MCF/year (monthly bill)									
			<u> </u>						
Industrial > 9000 MCF/year (monthly bill)									

Notes: Able charges flat monthly rates based on the square footage of the customers' buildings.

# **Andreassi Gas Company**

Andreassi Gas Company provides natural gas service to the public in portions of Armstrong and Butler counties. The company currently provides service to approximately 342 residential customers and 19 commercial customers. Andreassi operates under Gas Tariff Pa. P.U.C. No. 2.

Utility: Andreassi Gas Company

# <u>Default Rate Schedule for Gas Service in the Commonwealth of Pennsylvania</u>

# Rates for Default Service

Rate Classification	Customer Charge	Commodity Charge	Distribution Charge	Gas Cost Adjustment	Customer Choice Costs	Universal Service Charge	Education Charge	STAS	TOTAL
Residential									
2 MCF (monthly bill)	\$15.00	\$21.42		\$0.11					\$36.53
Residential Heating									
15 MCF (monthly bill)	\$15.00	\$160.68		\$0.84					\$176.52
Small Commercial									
150 MCF/year (monthly bill)	\$15.00	\$133.31		\$0.70					\$149.01
Medium Commercial									
500 MCF/year (monthly bill)	\$15.00	\$438.84		\$2.34					\$456.18
Large Commercial									
9000 MCF/year (monthly bill)	\$15.00	\$7,704.32		\$42.08					\$7,761.40
Industrial > 9000 MCF/year (monthly bill)									

# **Barkeyville Gas Company**

Barkeyville Gas Company (Barkeyville) provides natural gas service to the public in the Borough of Barkeyville and Irwin Township in Venango County. Barkeyville provides service to commercial and residential customers. Barkeyville operates under Gas Tariff Pa. P.U.C. No. 1.

Utility: Barkeyville Gas Company

# Default Rate Schedule for Gas Service in the Commonwealth of Pennsylvania

# Rates for Default Service

Rate Classification	Customer Charge	Commodity Charge	Distribution Charge	Gas Cost Adjustment	Customer Choice Costs	Universal Service Charge	Education Charge	STAS	TOTAL
Residential									
2 MCF (monthly bill)	\$9.50	\$14.00							\$23.50
Residential Heating									
15 MCF (monthly bill)	\$9.50	\$105.00							\$114.50
Small Commercial									
150 MCF/year (monthly bill)	\$25.00	\$84.38							\$109.38
Medium Commercial					<u> </u>				
500 MCF/year (monthly bill)	\$25.00	\$281.25							\$306.25
Large Commercial									
9000 MCF/year (monthly bill)	\$100.00	\$4,875.00							\$4,975.00
Industrial									
> 9000 MCF/year (monthly bill)									

29

# **Chartiers Natural Gas Company Inc.**

Chartiers Natural Gas Company Inc. (Chartiers) provides natural gas service to the public in the Munntown, Nottingham and North Strabane townships, and in various isolated lease areas in Washington and Allegheny counties. Chartiers provides natural gas to approximately 254 residential customers and 11 commercial customers throughout the designated service territory. Chartiers operates under Gas Tariff Pa. P.U.C. No. 1.

**Utility:** Chartiers Natural Gas Co. Inc.

# Default Rate Schedule for Gas Service in the Commonwealth of Pennsylvania

# Rates for Default Service

Rate Classification	Customer Charge	Commodity Charge	Distribution Charge	Gas Cost Adjustment	Customer Choice Costs	Universal Service Charge	Education Charge	STAS	TOTAL
Residential	ona.go	ona.go	ona.go	7.0,000	0.10.00 000.0	Control Charge	ond go		
2 MCF (monthly bill)	\$12.00	\$21.53		\$0.08					\$33.61
Residential Heating									
15 MCF (monthly bill)	\$12.00	\$161.46		\$0.59					\$174.05
Small Commercial		1							
150 MCF/year (monthly bill)	\$15.00	\$141.09		\$0.49					\$156.58
Medium Commercial									
500 MCF/year (monthly bill)	\$15.00	\$470.31		\$1.64					\$486.95
Large Commercial									
9000 MCF/year (monthly bill)	\$15.00	\$8,465.62		\$29.47					\$8,510.09
Industrial > 9000 MCF/year									
(monthly bill)									

# Columbia Gas of Pennsylvania Inc.

Columbia Gas of Pennsylvania Inc. (Columbia) is a provider of gas service to the public in the following counties: Adams; Allegheny; Armstrong; Beaver; Bedford; Butler; Centre; Chester; Clarion; Clearfield; Elk; Fayette; Franklin; Fulton; Green; Indiana; Jefferson; Lawrence; McKean; Mercer; Somerset; Venango; Warren; Washington; Westmoreland; and York. Columbia currently provides service to approximately 372,000 residential customers, 38,000 commercial customers, and 330 industrial customers. Columbia operates under Gas Tariff Pa. P.U.C. No. 9. Columbia is a subsidiary of NiSource Inc., the second largest natural gas distributor in the U.S.

Utility: Columbia Gas of Pennsylvania Inc.

Default Rate Schedule for Gas Service in the Commonwealth of Pennsylvania

# Rates for Default Service

Rate Classification	Customer Charge	Commodity Charge	Distribution Charge	Gas Cost Adjustment	Customer Choice Costs	Universal Service Charge	Education Charge	STAS	TOTAL
Residential									
2 MCF (monthly bill)	\$10.74	\$17.14	\$6.13	\$1.02	\$0.02	\$1.28		(\$0.03)	\$36.30
Residential Heating									
15 MCF (monthly bill)	\$10.74	\$128.54	\$45.99	\$7.64	\$0.15	\$9.56		(\$0.24)	\$202.38
Small Commercial									
150 MCF/year (monthly bill)	\$14.44	\$107.83	\$35.31	\$6.36	\$0.13			(\$0.14)	\$163.93
Medium Commercial									
500 MCF/year (monthly bill)	\$14.44	\$359.42	\$117.70	\$21.21	\$0.42			(\$0.45)	\$512.74
Large Commercial									
9000 MCF/year (monthly bill)	\$71.63	\$6,275.63	\$1,463.25	\$381.75				(\$5.70)	\$8,186.56
Industrial									1
> 9000 MCF/year (monthly bill)	\$262.80	\$6,275.63	\$1,463.25	\$381.75				(\$5.70)	\$8,377.73

es: The Customer Charge reflects the effect of the State Tax Adjustment Surcharge. The Customer Choice Costs and Universal Service Charges represent Columbia's Rider CC and Rider CAP, respectively. These costs are reflected in Columbia's base rates included in the "Distribution Charge" column of this report.

# **CRG Inc. (Clarion River Gas)**

CRG Inc. (CRG), owned by Orwell Natural Gas Co., provides natural gas service to the public in the townships of Farmington, Highland and Millcreek in Clarion County; Millstone, Elk County; Barnett and Jenks, Forest County; and Barnett, Eldred and Heath in Jefferson County. CRG provides service to roughly 282 residential customers and 30 commercial customers. CRG operates under Gas Tariff Pa. P.U.C. No. 1. Orwell Natural Gas Co. is based in Mentor, Ohio, and they own the Pennsylvania gas utilities of CRG and Walker.

Utility: CRG Inc. (Clarion River Gas)

# Default Rate Schedule for Gas Service in the Commonwealth of Pennsylvania

# **Rates for Default Service**

Rate Classification	Customer Charge	Commodity Charge	Distribution Charge	GCR Adjustment	Customer Choice Costs	Universal Service Charge	Education Charge	STAS	TOTAL
Residential									
2 MCF (monthly bill)	\$11.48	\$15.14	\$3.84	\$1.47					\$31.93
Residential Heating									
15 MCF (monthly bill)	\$11.48	\$113.52	\$28.83	\$11.06					\$164.89
Small Commercial									
150 MCF/year (monthly bill)	\$11.48	\$94.60	\$34.02	\$9.22					\$149.32
Medium Commercial 500 MCF/year (monthly bill)									
Large Commercial 9000 MCF/year (monthly bill)									
(monthly bill)									
Industrial									
> 9000 MCF/year (monthly bill)									

Notes: Please note that a additional 6% is added for sales tax for small commercial customers.

# C.E. Dunmire Gas Company Inc.

C.E. Dunmire Gas Company (Dunmire) furnishes gas service to 64 residential customers in portions of North Buffalo, East Franklin and Washington townships in Armstrong County. Dunmire operates under Gas Tariff Pa. P.U.C. No. 1.

Utility: C.E. Dunmire Gas Co. Inc.

# <u>Default Rate Schedule for Gas Service in the Commonwealth of Pennsylvania</u>

# Rates for Default Service

Rate Classification	Customer Charge	Commodity Charge	Distribution Charge	Gas Cost Adjustment	Customer Choice Costs	Universal Service Charge	Education Charge	STAS	TOTAL
Residential									
2 MCF (monthly bill)	\$9.00	\$16.00							\$25.00
Residential Heating									
15 MCF (monthly bill)	\$9.00	\$120.00							\$129.00
Small Commercial									
150 MCF/year (monthly bill)	\$18.00	\$125.00							\$143.00
Medium Commercial			1						
500 MCF/year (monthly bill)	\$18.00	\$416.67							\$434.67
Large Commercial									
9000 MCF/year (monthly bill)	\$18.00	\$7,500.00							\$7,518.00
Industrial > 9000 MCF/year (monthly bill)									

# **Equitable Gas Company**

Equitable Gas Company (Equitable) is a division of Equitable Resources Inc., a gas supplier to customers in Pennsylvania, Kentucky and West Virginia. In Pennsylvania, Equitable provides gas service to the City of Pittsburgh and various boroughs and townships in Allegheny, Armstrong, Butler, Clarion, Fayette, Greene, Indiana, Jefferson, Washington and Westmoreland counties. Equitable operates under Gas Tariff Pa. P.U.C. No. 22. Equitable's tariff lists two divisions -- Equitable and Apollo -- although the same rates are applied to both divisions. Equitable has approximately 211,000 residential customers, 14,000 commercial customers and 39 industrial customers. Equitable Resources Inc. was involved in a proposed acquisition of Dominion Resources Inc.'s Pennsylvania Gas Utility, Dominion Peoples, but on Jan. 15, 2008, the parties announced they were abandoning the deal due to an inability to gain federal regulatory approval.

Utility: Equitable Gas Company

Default Rate Schedule for Gas Service in the Commonwealth of Pennsylvania

Rates for Default Service

Rate Classification	Customer Charge	Commodity Charge	Distribution Charge	GCR Adjustment	Transition Surcharge	Universal Service Charge	Education Charge	STAS	TOTAL
Residential									
2 MCF (monthly bill)	\$11.65	\$20.78	\$5.05	\$3.20	\$0.45	\$1.16			\$42.29
Residential Heating									
15 MCF (monthly bill)	\$11.65	\$155.85	\$37.85	\$24.00	\$3.41	\$8.70			\$241.45
Small Commercial									
150 MCF/year (monthly bill)	\$17.00	\$129.88	\$31.96	\$20.00	\$2.13				\$200.96
Medium Commercial									
500 MCF/year (monthly bill)	\$28.00	\$432.92	\$106.54	\$66.67	\$7.08				\$641.21
Large Commercial									
9000 MCF/year (monthly bill)	\$150.00	\$7,792.50	\$1,770.00	\$1,200.00	\$127.50				\$11,040.00
Industrial									
> 9000 MCF/year (monthly bill)***	\$150.00	\$7,792.50	\$1,770.00	\$1,200.00	\$127.50				\$11,040.00

Notes: \*\*\*Industrial customers with annual throughput in excess of 25,000 Mcf pay a monthly customer charge of \$800.

# **Herman Oil and Gas Company Inc.**

Herman Oil and Gas Company Inc. (Herman) provides for the distribution of gas to customers in a portion of Summit, Clearfield and Winfield Townships in Butler County. Herman serves roughly 380 residential customers operates under Gas Tariff Pa. P.U.C. No. 4.

Utility: Herman Oil & Gas Company Inc.

## <u>Default Rate Schedule for Gas Service in the Commonwealth of Pennsylvania</u>

## Rates for Default Service

Rate Classification	Customer Charge	Commodity Charge	Distribution Charge	Gas Cost Adjustment	Customer Choice Costs	Universal Service Charge	Education Charge	STAS	TOTAL
Residential									
2 MCF (monthly bill)		\$14.66		\$6.78					\$21.44
Residential Heating									
15 MCF (monthly bill)		\$109.95		\$50.82					\$160.77
Small Commercial									
150 MCF/year (monthly bill)		\$91.62		\$42.35					\$133.97
Medium Commercial									
500 MCF/year (monthly bill)		\$305.44		\$141.18					\$446.62
Large Commercial									
9000 MCF/year (monthly bill)									
Industrial									
> 9000 MCF/year (monthly bill)									

# **Herman Riemer Gas Company**

Anna Pearl Riemer, t/d/b/a Herman Riemer Gas Company (Riemer Gas), provides natural gas service in Buffalo, Clinton and Jefferson townships, Butler County. Riemer Gas provides service to approximately 560 residential customers and 50 commercial customers. Riemer Gas operates under Gas Tariff Pa. P.U.C. No. 3.

**Utility:** Herman Riemer Gas Company

## Default Rate Schedule for Gas Service in the Commonwealth of Pennsylvania

## Rates for Default Service

Rate Classification	Customer Charge	Commodity Charge	Distribution Charge	Gas Cost Adjustment	Customer Choice Costs	Universal Service Charge	Education Charge	STAS	TOTAL
Residential									
2 MCF (monthly bill)	\$8.20	\$18.88		\$1.30					\$28.38
Residential Heating									
15 MCF (monthly bill)	\$8.20	\$141.62		\$9.72					\$159.54
Small Commercial									
150 MCF/year (monthly bill)	\$8.20	\$118.01		\$8.10					\$134.31
Medium Commercial									
500 MCF/year (monthly bill)	\$8.20	\$393.38		\$27.01					\$428.59
Large Commercial									
9000 MCF/year (monthly bill)	\$23.75	\$7,080.83		\$486.23					\$7,590.81
Industrial									
> 9000 MCF/year (monthly bill)									

Notes: An additional 6% for sales tax is added to the total for commercial customers.

# Kaib & Kaib Gas Company

Kaib & Kaib Gas Company (Kaib & Kaib) provides natural gas service to the public in the Borough of Hazen and the Township of Warsaw in Jefferson County. Kaib & Kaib provides gas service to 44 residential customers and two commercial customers. Kaib & Kaib operates under Gas Tariff Pa. P.U.C. No. 1.

Utility: Kaib & Kaib Gas Company

#### Default Rate Schedule for Gas Service in the Commonwealth of Pennsylvania

#### Rates for Default Service

Rate Classification	Customer Charge	Commodity Charge	Distribution Charge	GCR Adjustment	Customer Choice Costs	Universal Service Charge	Education Charge	STAS	TOTAL
Residential									
2 MCF (monthly bill)	\$5.50	\$11.00							\$16.50
Residential Heating									
15 MCF (monthly bill)	\$5.50	\$82.50							\$88.00
Small Commercial			<u> </u>		!				
150 MCF/year (monthly bill)	\$5.50	\$68.75							\$74.25
Medium Commercial		<u> </u>							
500 MCF/year (monthly bill)	\$5.50	\$229.17							\$234.67
Large Commercial			1						
Large Commercial 9000 MCF/year (monthly bill)									
Industrial > 9000 MCF/year (monthly bill)									

Notes: All customers pay \$5.50 per MCF plus a \$5.50 monthly service charge.

# **Larkin Oil & Gas Company**

Larkin Oil and Gas Company (Larkin) provides natural gas service in Perry Township, Clarion County, and Madison Township, Armstrong County. Larkin's customer base consists of 25 residential customers. Larkin operates under Gas Tariff Pa. P.U.C. No. 2.

Utility: Larkin Oil & Gas Co.

## <u>Default Rate Schedule for Gas Service in the Commonwealth of Pennsylvania</u>

## Rates for Default Service

Rate Classification	Customer Charge	Commodity Charge	Distribution Charge	Gas Cost Adjustment	Customer Choice Costs	Universal Service Charge	Education Charge	STAS	TOTAL
Residential	J	Ü	Ü	,		J	Ŭ		
2 MCF (monthly bill)	\$4.34	\$8.68							\$13.02
Residential Heating									
15 MCF (monthly bill)	\$4.34	\$65.10							\$69.44
Small Commercial 150 MCF/year (monthly bill)									
Medium Commercial 500 MCF/year (monthly bill)									
Large Commercial 9000 MCF/year (monthly bill)									
Industrial > 9000 MCF/year (monthly bill)									

# **Mountain Energy Ltd.**

On March 11, 2004, Mountain Energy Ltd. adopted as its tariff the current tariff of Greenridge Oil Inc. Mountain Energy provides gas service to 170 residential customers in the Townships of Richhill, Aleppo, Springhill, Jackson, Freeport and Center in Greene County. Mountain Energy operates under Gas Tariff Pa. P.U.C. No. 1.

Utility: Mountain Energy Ltd.

## <u>Default Rate Schedule for Gas Service in the Commonwealth of Pennsylvania</u>

## Rates for Default Service

Rate Classification	Customer Charge	Commodity Charge	Distribution Charge	Gas Cost Adjustment	Customer Choice Costs	Universal Service Charge	Education Charge	STAS	TOTAL
Residential	J	Ü	Ü	,		J	Ŭ		
2 MCF (monthly bill)	\$7.00	\$12.00							\$19.00
Residential Heating									
15 MCF (monthly bill)	\$7.00	\$90.00							\$97.00
Small Commercial 150 MCF/year (monthly bill)									
Medium Commercial 500 MCF/year (monthly bill)									
Large Commercial 9000 MCF/year (monthly bill)									
Industrial > 9000 MCF/year (monthly bill)									

# **National Fuel Gas Distribution Corporation**

National Fuel Gas Distribution Corporation (NFG) furnishes natural gas service to the public in portions of the following counties: Armstrong; Butler; Cameron; Clarion; Clearfield; Crawford; Elk; Erie; Forest; Jefferson; McKean; Mercer; Venango; and Warren. NFG currently serves approximately 197,000 residential customers, 16,000 commercial customers and 630 industrial customers. NFG operates under Gas Tariff Pa. P.U.C. No.9.

Utility: National Fuel Gas Distribution Corp.

#### Default Rate Schedule for Gas Service in the Commonwealth of Pennsylvania

#### Rates for Default Service

Customer Charge	Commodity Charge	Distribution Charge	GCR Adjustment	Customer Choice Costs	Universal Service Charge	Education Charge	STAS	TOTAL
\$12.00	\$20.94	\$7.49	(\$0.78)		\$0.68		(\$0.02)	\$40.31
\$12.00	\$157.07	\$45.81	(\$5.85)		\$5.12		(\$0.09)	\$214.06
				!				
\$19.89	\$130.89	\$35.56	(\$4.88)				(\$0.07)	\$181.39
\$27.53	\$436.33	\$92.53	(\$16.26)				(\$0.22)	\$539.91
\$121.01	\$7,853.33	\$1,337.46	(\$292.58)				(\$3.61)	\$9,015.61
\$201.91	\$7,853.33	\$1,107.76	(\$292.58)			_	(\$3.55)	\$8,866.87
	\$12.00 \$12.00 \$19.89 \$27.53	Charge         Charge           \$12.00         \$20.94           \$12.00         \$157.07           \$19.89         \$130.89           \$27.53         \$436.33           \$121.01         \$7,853.33	Charge         Charge         Charge           \$12.00         \$20.94         \$7.49           \$12.00         \$157.07         \$45.81           \$19.89         \$130.89         \$35.56           \$27.53         \$436.33         \$92.53           \$121.01         \$7,853.33         \$1,337.46	Charge         Charge         Charge         Adjustment           \$12.00         \$20.94         \$7.49         (\$0.78)           \$12.00         \$157.07         \$45.81         (\$5.85)           \$19.89         \$130.89         \$35.56         (\$4.88)           \$27.53         \$436.33         \$92.53         (\$16.26)           \$121.01         \$7,853.33         \$1,337.46         (\$292.58)	Charge         Charge         Charge         Adjustment         Choice Costs           \$12.00         \$20.94         \$7.49         (\$0.78)           \$12.00         \$157.07         \$45.81         (\$5.85)           \$19.89         \$130.89         \$35.56         (\$4.88)           \$27.53         \$436.33         \$92.53         (\$16.26)           \$121.01         \$7,853.33         \$1,337.46         (\$292.58)	Charge         Charge         Charge         Adjustment         Choice Costs         Service Charge           \$12.00         \$20.94         \$7.49         (\$0.78)         \$0.68           \$12.00         \$157.07         \$45.81         (\$5.85)         \$5.12           \$19.89         \$130.89         \$35.56         (\$4.88)           \$27.53         \$436.33         \$92.53         (\$16.26)           \$121.01         \$7,853.33         \$1,337.46         (\$292.58)	Charge         Charge         Adjustment         Choice Costs         Service Charge         Charge           \$12.00         \$20.94         \$7.49         (\$0.78)         \$0.68           \$12.00         \$157.07         \$45.81         (\$5.85)         \$5.12           \$19.89         \$130.89         \$35.56         (\$4.88)           \$27.53         \$436.33         \$92.53         (\$16.26)           \$121.01         \$7,853.33         \$1,337.46         (\$292.58)	Charge         Charge         Adjustment         Choice Costs         Service Charge         Charge         \$12.00           \$12.00         \$20.94         \$7.49         (\$0.78)         \$0.68         (\$0.02)           \$12.00         \$157.07         \$45.81         (\$5.85)         \$5.12         (\$0.09)           \$19.89         \$130.89         \$35.56         (\$4.88)         (\$0.07)           \$27.53         \$436.33         \$92.53         (\$16.26)         (\$0.22)           \$121.01         \$7,853.33         \$1,337.46         (\$292.58)         (\$3.61)

Notes: Customer Charges are shown as a \$/month and are not dependent on consumption.

# **North East Heat & Light Company**

North East Heat & Light Company (North East) provides natural gas service in North East, Erie County. North East provides natural gas to approximately 2,600 residential customers, 290 commercial customers and 14 industrial customers. North East operates under Gas Tariff Pa. P.U.C. No. 12.

Utility: North East Heat & Light Co.

## Default Rate Schedule for Gas Service in the Commonwealth of Pennsylvania

## Rates for Default Service

Rate Classification	Customer Charge	Commodity Charge	Distribution Charge	Gas Cost Adjustment	Customer Choice Costs	Universal Service Charge	Education Charge	STAS	TOTAL
Residential									
2 MCF (monthly bill)	\$5.47	\$23.89		\$1.19					\$30.55
Residential Heating									
15 MCF (monthly bill)	\$5.47	\$169.51		\$8.94					\$183.92
Small Commercial									
150 MCF/year (monthly bill)	\$14.15	\$148.75		\$7.45					\$170.35
Medium Commercial									
500 MCF/year (monthly bill)	\$14.15	\$495.83		\$24.83					\$534.81
Large Commercial			<u> </u>						
9000 MCF/year (monthly bill)	\$28.34	\$8,924.85		\$446.93					\$9,400.12
Industrial									
> 9000 MCF/year (monthly bill)	\$75.50	\$8,946.38		\$446.93					\$9,468.81

## **PECO Energy Company**

PECO Energy Company (PECO), a subsidiary of the Exelon Corporation (Exelon), serves approximately 434,000 residential, 41,000 small commercial and industrial, and 700 large commercial and industrial customers. PECO's service territory consists of parts of Bucks, Chester, Delaware, and Montgomery counties in Southeastern Pennsylvania. PECO operates under the terms of Gas Tariff Pa. P.U.C. No. 2. PECO also provides electric service to more than 1.5 million customers in the Philadelphia area. Exelon, through its utility operating companies, is one of the nation's largest electric utilities. Exelon is headquartered in Chicago and provides service to approximately 5.2 million customers in Illinois and Pennsylvania.

**Utility: PECO Energy Company** 

#### Default Rate Schedule for Gas Service in the Commonwealth of Pennsylvania

#### **Rates for Default Service**

Rate Classification	Customer Charge	Commodity Charge	Distribution Charge	GCR Adjustment	Customer Choice Costs	Universal Service Charge	Education Charge	STAS	TOTAL
Residential									
2 MCF (monthly bill)	\$7.20	\$20.09	\$5.62			\$0.04		(\$0.18)	\$32.77
Residential Heating									
15 MCF (monthly bill)	\$7.20	\$150.69	\$42.15			\$0.33		(\$1.08)	\$199.29
Small Commercial									
150 MCF/year (monthly bill)	\$14.40	\$125.58	\$35.97					(\$0.95)	\$175.00
Medium Commercial									
500 MCF/year (monthly bill)	\$14.40	\$418.63	\$119.90					(\$2.99)	\$549.94
Large Commercial									
9000 MCF/year (monthly bill)	\$14.40	\$7,534.65	\$1,680.67					(\$49.84)	\$9,179.88
Industrial									
> 9000 MCF/year (monthly bill)	\$410.98	\$7,534.65	\$736.31					(\$46.88)	\$8,635.06

Industrial Rate is based on "Rate L" using 9,000 mcf/yr.

Commodity Charge used here is PECO's PGC (Purchased Gas Cost) which includes Commodity Charge, Gas Cost Adjustment, & Balancing Service Cost.

## The Peoples Natural Gas Company d/b/a Dominion Peoples

The Peoples Natural Gas Company d/b/a Dominion Peoples (Dominion Peoples), a subsidiary of Dominion, serves approximately 329,000 residential, 29,000 commercial and 200 industrial customers. Dominion Peoples' service territory consists of parts of the following counties in Southwestern Pennsylvania: Allegheny; Armstrong; Beaver; Blair; Butler; Cambria; Clarion; Fayette; Greene; Indiana; Lawrence; Mercer; Somerset; Venango; Washington; and Westmoreland. Dominion Peoples operates under Gas Tariff Pa. P.U.C. No. 43. Dominion, through its many subsidiary companies, is one of the nation's largest producers of energy, and also delivers energy to more than 5 million customers in eight states in the Northeastern United States. Dominion is based in Richmond, Virginia. Dominion Peoples was involved in a proposed acquisition by Equitable Resources Inc., but on Jan. 15, 2008 the parties announced they were abandoning the deal due to an inability to gain federal regulatory approval.

Utility: Dominion Peoples

Default Rate Schedule for Gas Service in the Commonwealth of Pennsylvania

Rates for Default Service

Rate Classification	Customer Charge	Commodity Charge	Distribution Charge	GCR** Adjustment	Customer Choice Costs	Universal Service Charge	Education Charge	STAS	TOTAL
Residential									
2 MCF (monthly bill)	\$11.00	\$17.14	\$5.04	\$1.92				(\$0.06)	\$35.04
Residential Heating									
15 MCF (monthly bill)	\$11.00	\$128.55	\$37.77	\$14.42				(\$0.42)	\$191.32
Small Commercial									
150 MCF/year (monthly bill)	\$10.21	\$107.12	\$34.96	\$12.02				(\$0.39)	\$163.92
Medium Commercial									
500 MCF/year (monthly bill)	\$18.38	\$359.93	\$135.06	\$40.39				(\$1.51)	\$552.25
Large Commercial									
9000 MCF/year (monthly bill)	\$52.25	\$6,427.35	\$1,462.95	\$721.20				(\$16.39)	\$8,647.36
Industrial									
> 9000 MCF/year (monthly bill)	\$52.25	\$6,427.35	\$1,257.30	\$721.20				(\$14.08)	\$8,444.02

Notes: The distribution charges for Small Commercial (150 Mcf/yr) and Medium Commercial (500 Mcf/yr) reflect a declining block rate structure. The rates are as follows: First 5 mcf \$3.2157, next 5 mcf \$2.6684, next 20 mcf \$2.2152, over 30 mcf \$1.9602. The Commodity Charge includes commodity and capacity charges.

# **Philadelphia Gas Works**

Philadelphia Gas Works (PGW) serves approximately 479,000 residential, 27,000 commercial and 140 industrial customers within the City of Philadelphia. PGW is the largest municipally owned gas utility in the nation, maintaining a distribution system consisting of 6,000 miles of gas mains. PGW operates under Gas Tariff Pa. P.U.C. No. 2.

Utility: Philadelphia Gas Works

#### Default Rate Schedule for Gas Service in the Commonwealth of Pennsylvania

#### **Rates for Default Service**

Rate Classification	Customer Charge	Commodity Charge	Distribution Charge	GCR Adjustment	Customer Choice Costs	Universal Service Charge	Education Charge	STAS	TOTAL
Residential									
2 MCF (monthly bill)	\$12.00	\$21.54	\$9.98	(\$0.38)		\$4.43			\$47.57
Residential Heating									
15 MCF (monthly bill)	\$12.00	\$161.53	\$74.84	(\$2.86)		\$33.23			\$278.74
Small Commercial									
150 MCF/year (monthly bill)	\$18.00	\$134.61	\$54.64	(\$2.39)		\$27.70			\$232.56
Medium Commercial									
500 MCF/year (monthly bill)	\$18.00	\$448.70	\$182.13	(\$7.95)		\$92.32			\$733.20
Large Commercial									
9000 MCF/year (monthly bill)	\$18.00	\$8,076.60	\$3,278.33	(\$143.18)		\$1,661.70			\$12,891.45
Industrial									
> 9000 MCF/year (monthly bill)	\$50.00	\$8,076.60	\$3,276.30	(\$143.18)		\$1,661.70			\$12,921.42

Notes: The Industrial bill assumes (9,000/12) MCF.

The Default Service is assumed to be firm, sales service.

# T.W. Phillips Gas & Oil Company

T.W. Phillips Gas & Oil Company (T.W. Phillips), based in Butler, serves approximately 58,000 residential, 4,400 commercial and 20 industrial customers. T.W. Phillips' service territory consists of parts of Allegheny, Armstrong, Butler, Clarion, Clearfield, Indiana, Jefferson and Westmoreland counties in Western Pennsylvania. T.W. Phillips operates under Gas Tariff Pa. P.U.C. No. 6.

Utility: T.W. Phillips Gas & Oil Co.

#### Default Rate Schedule for Gas Service in the Commonwealth of Pennsylvania

#### Rates for Default Service

Rate Classification	Customer Charge	Commodity Charge	Distribution Charge	GCR Adjustment	Customer Choice Costs	Universal Service Charge	Education Charge	STAS	TOTAL
Residential									
2 MCF (monthly bill)	\$12.50	\$18.07	\$7.71	(\$0.17)				(\$0.00)	\$38.10
Residential Heating									
15 MCF (monthly bill)	\$12.50	\$135.51	\$57.83	(\$1.30)				(\$0.03)	\$204.51
Small Commercial									
150 MCF/year (monthly bill)	\$28.00	\$113.51	\$42.57	(\$0.93)				(\$0.03)	\$183.12
Medium Commercial									
500 MCF/year (monthly bill)	\$60.00	\$378.35	\$141.91	(\$3.11)				(\$0.08)	\$577.07
Large Commercial									
9000 MCF/year (monthly bill)	\$380.00	\$6,532.20	\$2,004.68	\$103.13				(\$1.50)	\$9,018.50
Industrial (1)									
> 9000 MCF/year (monthly bill)	\$2,080.00	\$13,585.68	\$1,664.75	(\$723.20)				(\$3.33)	\$16,603.89

Notes: (1)T.W. Phillips used consumption of 20,001 Mcf for the Industrial Customer as this is minimum usage to be considered an industrial customer.

## **Pike County Light & Power Company**

Pike County Light & Power Company (Pike), a subsidiary of Orange & Rockland Utilities Inc., serves approximately 1,100 residential customers and 75 commercial customers. Pike's service territory consists of Westfall Township and Matamoras Borough, in Pike County, Northeastern Pennsylvania. Pike operates under the terms of Gas Tariff Pa. P.U.C. No. 6. Orange & Rockland Utilities Inc. (O&R), through subsidiaries Pike County Light & Power and Rockland Electric Company, provide service to roughly 296,000 electric and 126,000 natural gas customers. Based in Pearl River, New York, O&R's service area covers 1,350 square miles in Southeastern New York, Northern New Jersey and Northeastern Pennsylvania.

Utility: Pike County Light & Power Company

## <u>Default Rate Schedule for Gas Service in the Commonwealth of Pennsylvania</u>

#### Rates for Default Service

Rate Classification	Customer Charge	Commodity Charge	Distribution Charge	GCR Adjustment	Customer Choice Costs	Universal Service Charge	Education Charge	STAS	TOTAL
Residential									
2 MCF (monthly bill)	\$5.00	\$24.70		(\$0.26)				(\$0.01)	\$29.43
Residential Heating									
15 MCF (monthly bill)	\$5.00	\$185.25		(\$1.91)				(\$0.06)	\$188.28
Small Commercial									
150 MCF/year (monthly bill)	\$5.00	\$166.59		(\$1.60)				(\$0.05)	\$169.94
Medium Commercial		<u> </u>							
500 MCF/year (monthly bill)	\$5.00	\$539.48		(\$5.32)				(\$0.16)	\$539.00
Large Commercial					<u> </u>				
9000 MCF/year (monthly bill)	\$5.00	\$9,018.93		(\$95.70)				(\$2.71)	\$8,925.52
Industrial									
> 9000 MCF/year (monthly bill)	\$5.00	\$9,018.93		(\$95.70)				(\$2.71)	\$8,925.52

# **Pine-Roe Natural Gas Company Inc.**

Pine-Roe Natural Gas Company Inc. (Pine-Roe) serves customers in the townships of Beaver, Clarion, Monroe and Piney in Clarion County, Western Pennsylvania. Pine-Roe serves approximately 163 residential customers and operates under Gas Tariff Pa. P.U.C. No. 1.

Utility: Pine Roe Natural Gas Company Inc.

#### Default Rate Schedule for Gas Service in the Commonwealth of Pennsylvania

#### Rates for Default Service

Rate Classification	Customer Charge	Commodity Charge	Distribution Charge	Gas Cost Adjustment	Customer Choice Costs	Universal Service Charge	Education Charge	STAS	TOTAL
Residential									
2 MCF (monthly bill)		\$18.00		\$0.74					\$18.74
Residential Heating									
15 MCF (monthly bill)		\$149.74		\$5.56					\$155.30
Small Commercial 150 MCF/year (monthly bill)									
Medium Commercial 500 MCF/year (monthly bill)									
Large Commercial 9000 MCF/year (monthly bill)									
Industrial > 9000 MCF/year (monthly bill)									

Notes: Pine-Roe charges a base rate of \$17.9995 for the first 2 mcf. Anything beyond 2 mcf costs \$10.1341 per mcf.

## **PPL Gas Utilities Corporation**

PPL Gas Utilities Corporation (PPL Gas) distributes gas in Pennsylvania and operates under PPL Gas' Tariff Pa. P.U.C. No. 3. PPL Gas serves approximately 66,000 residential, 9,800 commercial and 290 industrial customers in North Central and Eastern Pennsylvania. PPL also provides electric service in Pennsylvania. PPL Corporation, headquartered in Allentown, Lehigh County, delivers energy to nearly 5 million customers in Pennsylvania and the United Kingdom, and also generates and sells energy through various subsidiaries. Recently PPL announced that it has reached an agreement to sell its natural gas and propane subsidiaries to UGI Utilities Inc. PPL said it expects the sale to close before the end of 2008.

Utility: PPL Gas Utilities Corp.

Default Rate Schedule for Gas Service in the Commonwealth of Pennsylvania

#### Rates for Default Service

Rate Classification	Customer Charge	Commodity Charge	Distribution Charge	GCR Adjustment	Customer Choice Costs	Universal Service Charge	Education Charge	STAS	TOTAL
Residential									
2 MCF (monthly bill)	\$12.00	\$20.99	\$11.42	(\$1.55)				\$0.01	\$42.87
Residential Heating									
15 MCF (monthly bill)	\$12.00	\$153.90	\$61.28	(\$11.34)				\$0.05	\$215.89
Small Commercial									
150 MCF/year (monthly bill)	\$19.44	\$127.92	\$43.02	(\$9.42)				\$0.04	\$181.00
Medium Commercial									
500 MCF/year (monthly bill)	\$19.44	\$427.73	\$114.70	(\$31.51)				\$0.12	\$530.48
Large Commercial									
9000 MCF/year (monthly bill)	\$19.44	\$7,690.08	\$1,497.39	(\$566.51)				\$1.99	\$8,642.39
Industrial		<u> </u>	<u> </u>						<u> </u>
> 9000 MCF/year (monthly bill)	\$19.44	\$7,690.08	\$1,497.39	(\$566.51)				\$1.99	\$8,642.39

# **SAR Gas Company**

On July 14, 2005, SAR Gas Co. adopted as its tariff the current tariff of Myers Gas Company. SAR Gas Company furnishes natural gas service to the public in Rockland Township, Venango County. SAR Gas currently has 196 residential customers and operates under Gas Tariff Pa. P.U.C. No. 1.

Utility: SAR Gas Company

#### Default Rate Schedule for Gas Service in the Commonwealth of Pennsylvania

#### Rates for Default Service

Rate Classification	Customer Charge	Commodity Charge	Distribution Charge	Gas Cost Adjustment	Customer Choice Costs	Universal Service Charge	Education Charge	STAS	TOTAL
Residential		2 2 3		, , , , , , ,		3			
2 MCF (monthly bill)		\$24.00							\$24.00
Residential Heating									
15 MCF (monthly bill)		\$173.50							\$173.50
Small Commercial 150 MCF/year (monthly bill)									
Medium Commercial 500 MCF/year (monthly bill)									
Large Commercial 9000 MCF/year (monthly bill)									
Industrial > 9000 MCF/year (monthly bill)									

Notes: SAR Gas charges \$12.50 for the first mcf and \$11.50 for each subsequent mcf.

# **Sergeant Gas Company Inc.**

Sergeant Gas Company Inc. (Sergeant) serves approximately 103 residential and 16 commercial customers. Sergeant's service territory is comprised of Wetmore Township in McKean County and Jones Township in Elk County, both in Northwestern Pennsylvania. Sergeant operates under Gas Tariff Pa. P.U.C. No. 10.

**Utility:** Sergeant Gas Company Inc.

## <u>Default Rate Schedule for Gas Service in the Commonwealth of Pennsylvania</u>

#### Rates for Default Service

Customer Charge	Commodity Charge	Distribution Charge	GCR Adjustment	Customer Choice Costs	Universal Service Charge	Education Charge	STAS	TOTAL
see note	\$21.40	see note	\$1.25					\$22.65
see note	\$116.52	see note	\$8.13					\$124.65
				!				
see note	\$367.29	see note	\$26.27					\$393.56
	See note  see note	See note \$21.40  see note \$116.52	See note \$21.40 see note  see note \$116.52 see note	Charge Charge Charge Adjustment  see note \$21.40 see note \$1.25  see note \$116.52 see note \$8.13	Charge Charge Charge Adjustment Choice Costs  see note \$21.40 see note \$1.25  see note \$116.52 see note \$8.13	Charge Charge Adjustment Choice Costs Service Charge  see note \$21.40 see note \$1.25  see note \$116.52 see note \$8.13	Charge Charge Adjustment Choice Costs Service Charge Charge  see note \$21.40 see note \$1.25  see note \$116.52 see note \$8.13	Charge Charge Charge Adjustment Choice Costs Service Charge Charge STAS  see note \$21.40 see note \$1.25  see note \$116.52 see note \$8.13

Notes: Everything is included in commodity.

# **Sigel Gas Company**

Sigel Gas Company (Sigel) based in New Bethlehem, Clarion County, serves approximately 132 residential and 14 commercial customers. Sigel's service territory is comprised of Barnett, Clover, Rose and Union townships in Jefferson County, Western Pennsylvania. Sigel operates under Gas Tariff Pa. P.U.C. No. 3.

Utility: Sigel Gas Company

## Default Rate Schedule for Gas Service in the Commonwealth of Pennsylvania

#### Rates for Default Service

Rate Classification	Customer Charge	Commodity Charge	Distribution Charge	Gas Cost Adjustment	Customer Choice Costs	Universal Service Charge	Education Charge	STAS	TOTAL
Residential	Ŭ	, and the second	Ŭ	,			Ů		
2 MCF (monthly bill)	\$7.50	\$13.43	\$5.43	\$1.93					\$28.29
Residential Heating									
15 MCF (monthly bill)	\$7.50	\$100.75	\$40.71	\$14.50					\$163.46
Small Commercial									
150 MCF/year (monthly bill)	\$7.50	\$83.96	\$33.92	\$12.08					\$137.46
Medium Commercial		<u> </u>						<u> </u>	
500 MCF/year (monthly bill)	\$7.50	\$279.88	\$113.08	\$40.27					\$440.73
Large Commercial			1						
9000 MCF/year (monthly bill)									
Industrial > 9000 MCF/year (monthly bill)									

#### **UGI Utilities Inc. - Gas Division**

UGI Utilities Inc. (UGI), a subsidiary of UGI Corporation, serves approximately 288,000 residential, 32,000 commercial and 1,500 industrial customers. UGI's service territory consists of parts of Berks, Bucks, Carbon, Chester, Cumberland, Dauphin, Lancaster, Lebanon, Lehigh, Luzerne, Monroe, Montgomery, Northampton, Schuylkill and York counties in Eastern Pennsylvania. UGI operates under the terms of Gas Tariff Pa. P.U.C. No. 5. UGI also provides electric service to more than 60,000 customers in Pennsylvania. UGI Penn Natural Gas Inc. is a wholly owned direct subsidiary of UGI. UGI Corporation, with principal offices in King of Prussia, Montgomery County, provides electric, gas, propane gas and energy supply through its subsidiaries UGI Utilities Inc., AmeriGas Inc. and UGI Enterprises Inc. UGI recently announced a proposed plan to purchase PPL's natural gas and propane subsidiaries by the end of 2008.

Utility: UGI Utilities Inc. - Gas

#### Default Rate Schedule for Gas Service in the Commonwealth of Pennsylvania

#### **Rates for Default Service**

Rate Classification	Customer Charge	Commodity Charge	Distribution Charge	Gas Cost Rate (GCR)	Customer Choice Costs	Universal Service Charge	Education Charge	STAS	TOTAL
Residential									
2 mcf (monthly bill)	\$8.55		\$6.89	\$22.47		\$0.23		(\$0.08)	\$38.07
Residential Heating (if different)									
15 mcf (monthly bill)	\$8.55		\$45.23	\$168.56		\$1.76		(\$0.47)	\$223.62
Small Commercial									
150 mcf/year	\$8.55		\$50.92	\$140.46				(\$0.42)	\$199.51
Medium Commercial									
500 mcf/year	\$8.55		\$161.47	\$468.21				(\$1.34)	\$636.88
Large Commercial									
9000 mcf/year									
Industrial									
> 9000 mcf/year									

Notes: Consistent with UGI's Restructuring Filing at R-00994786 in accord with the Natural Gas Choice and Competition Act, UGI does not maintain an obligation to provide default service for customers have use of 4,000 Mcf or greater. Service to new customers under, or transfers of existing customers or customer loads to, default (Rate N) retail service provided by UGI where annual use is projected to be or greater, is permitted only as determined by the Company, subject to reasonable limitations. Accordingly, as availability is determined on a case-by-case basis, UGI has not provided bill information service where usage exceeds 4,000 Mcf annually.

## **UGI Penn Natural Gas Company Inc.**

UGI Penn Natural Gas Inc. (UGI Penn) was formerly PG Energy. PG Energy was a division of the Southern Union Company (Southern Union). UGI Corporation purchased UGI Penn on Aug. 24, 2006, and subsequently made UGI Penn a whollyowned direct subsidiary of UGI Utilities Inc. UGI Penn serves approximately 144,000 residential, 15,000 commercial, and 225 industrial customers. UGI Penn service territory consists of parts of Clinton, Columbia, Lackawanna, Luzerne, Lycoming, Monroe, Northumberland, Pike, Snyder, Susquehanna, Union, Wayne and Wyoming counties in Northeastern Pennsylvania. UGI Penn operates under Gas Tariff Pa. P.U.C. No. 7. UGI Penn, headquartered in Wilkes-Barre, Luzerne County, is Northeast and Central Pennsylvania's largest natural gas distribution company.

Utility: UGI Penn Natural Gas Co. Inc.

Default Rate Schedule for Gas Service in the Commonwealth of Pennsylvania

#### **Rates for Default Service**

Notes:

Rate Classification	Customer Charge	Commodity Charge	Distribution Charge	GCR Adjustment	Customer Choice Costs	Universal Service Charge	Education Charge	STAS	TOTAL
Residential									
2 MCF (monthly bill)	\$11.75		\$6.02	\$20.48				\$0.07	\$38.33
Residential Heating									
15 MCF (monthly bill)	\$11.75		\$43.51	\$153.63				\$0.38	\$209.26
Small Commercial									
150 MCF/year (monthly bill)	\$20.00		\$32.31	\$128.03				\$0.32	\$180.66
Medium Commercial									
500 MCF/year (monthly bill)	\$30.00		\$78.36	\$427.09				\$0.96	\$536.41
Large Commercial									
9000 MCF/year (monthly bill)	\$30.00		\$1,195.28	\$7,681.50				\$16.03	\$8,922.81
Industrial									
> 9000 MCF/year (monthly bill)									

This page pertains to all UGI Penn Natural Gas Inc. communities, except those within Pike and Wayne counties formerly served by Honesdale Gas Company. All commercial and Industrial charges are for non-heat customers.

# Valley Energy Inc.

Valley Energy Inc. (Valley), based in Sayre, Bradford County, serves approximately 4,800 residential, 700 commercial and 44 industrial customers. Valley's service territory is comprised of parts of Bradford County in Northern Pennsylvania. Valley operates under Gas Tariff Pa. P.U.C. No. 1. Valley is owned by C&T Enterprises Inc., who also owns the Pennsylvania electric utilities of Citizens' and Wellsboro.

Utility: Valley Energy Inc.

## <u>Default Rate Schedule for Gas Service in the Commonwealth of Pennsylvania</u>

#### Rates for Default Service

Rate Classification	Customer Charge	Commodity Charge	Distribution Charge	GCR Adjustment	Customer Choice Costs	Universal Service Charge	Education Charge	STAS	TOTAL
Residential									
2 MCF (monthly bill)	\$8.64	\$15.78	\$5.07						\$29.49
Residential Heating									
15 MCF (monthly bill)	\$8.64	\$118.30	\$38.00						\$164.94
Small Commercial									
150 MCF/year (monthly bill)	\$8.63	\$98.59	\$26.79						\$134.01
Medium Commercial									
500 MCF/year (monthly bill)	\$8.63	\$328.60	\$89.30						\$426.53
Large Commercial					<u> </u>				
9000 MCF/year (monthly bill)	\$8.63	\$5,914.88	\$1,607.43						\$7,530.94
Industrial									
> 9000 MCF/year (monthly bill)	\$57.44	\$5,914.88	\$989.73						\$6,962.05
l l			1	l	L	l		l	1

# **Walker Gas and Oil Company**

Walker Gas and Oil Company (Walker), owned by Orwell Natural Gas Co., is based in Bruin and serves approximately 282 customers in Butler County, Western Pennsylvania. Walker operates under Gas Tariff Pa. P.U.C. No. 1. Orwell Natural Gas Co. is based in Mentor, Ohio, and owns the Pennsylvania gas utilities of CRG and Walker.

Utility: Walker Gas and Oil Company

#### Default Rate Schedule for Gas Service in the Commonwealth of Pennsylvania

#### Rates for Default Service

Customer Charge	Commodity Charge	Distribution Charge	GCR Adjustment	Customer Choice Costs	Universal Service Charge	Education Charge	STAS	TOTAL
\$10.00	\$15.46	\$6.22	\$2.38					\$34.06
\$10.00	\$115.95	\$46.64	\$17.85					\$190.44
\$10.00	\$96.63	\$38.68	\$14.88					\$160.18
		<u> </u>						
	\$10.00 \$10.00	\$10.00 \$15.46 \$10.00 \$115.95	Charge         Charge         Charge           \$10.00         \$15.46         \$6.22           \$10.00         \$115.95         \$46.64	Charge         Charge         Charge         Adjustment           \$10.00         \$15.46         \$6.22         \$2.38           \$10.00         \$115.95         \$46.64         \$17.85	Charge         Charge         Adjustment         Choice Costs           \$10.00         \$15.46         \$6.22         \$2.38           \$10.00         \$115.95         \$46.64         \$17.85	Charge         Charge         Adjustment         Choice Costs         Service Charge           \$10.00         \$15.46         \$6.22         \$2.38         \$2.38         \$3.30         \$	Charge         Charge         Adjustment         Choice Costs         Service Charge         Charge           \$10.00         \$15.46         \$6.22         \$2.38	Charge         Charge         Adjustment         Choice Costs         Service Charge         Charge         STAS           \$10.00         \$15.46         \$6.22         \$2.38         \$10.00         \$115.95         \$46.64         \$17.85         <

Notes: Please note that an additional 6% is added for sales tax to the total for small commercial customers.

# **Wally Gas Company**

Wally Gas Company serves roughly 190 residential and 8 commercial customers in the townships of East Franklin and North Buffalo in Armstrong County, Western Pennsylvania. Wally Gas Company operates under Gas Tariff Pa. P.U.C. No. 1.

Utility: Wally Gas Company

#### Default Rate Schedule for Gas Service in the Commonwealth of Pennsylvania

## Rates for Default Service

Rate Classification	Customer Charge	Commodity Charge	Distribution Charge	GCR Adjustment	Customer Choice Costs	Universal Service Charge	Education Charge	STAS	TOTAL
Residential									
2 MCF (monthly bill)	\$10.00	\$9.06							\$19.06
Residential Heating									
15 MCF (monthly bill)	\$10.00	\$67.95							\$77.95
Small Commercial									
150 MCF/year (monthly bill)	\$10.00	\$56.63							\$66.63
Medium Commercial 500 MCF/year									
(monthly bill)	\$10.00	\$188.75							\$198.75
Large Commercial									
9000 MCF/year (monthly bill)									
Industrial									
> 9000 MCF/year (monthly bill)									

# **Wyant & Mcrea Gas Company**

Wyant & Mcrea Gas Co. (Wyant) serves about 28 residential customers in portions of Union and Elder townships in Jefferson County, Western Pennsylvania. Wyant operates under Gas Tariff Pa. P.U.C. No. 1. Wyant adopted the tariff of Corsica Gas Co. on Nov. 10, 2005.2

**Utility:** Wyant & Mcrea Gas Company

## <u>Default Rate Schedule for Gas Service in the Commonwealth of Pennsylvania</u>

## Rates for Default Service

Rate Classification	Customer Charge	Commodity Charge	Distribution Charge	Gas Cost Adjustment	Customer Choice Costs	Universal Service Charge	Education Charge	STAS	TOTAL
Residential									
2 MCF (monthly bill)	\$10.00	\$18.00							\$28.00
Residential Heating									
15 MCF (monthly bill)	\$10.00	\$135.00							\$145.00
Small Commercial 150 MCF/year									
(monthly bill)									
Medium Commercial									
500 MCF/year (monthly bill)									
Large Commercial									
9000 MCF/year (monthly bill)									
Industrial									
> 9000 MCF/year (monthly bill)									

PENNSYLVANIA PUBLIC UTILITY COMMISSION
COMMONWEALTH KEYSTONE BUILDING
P.O. BOX 3265
HARRISBURG, PA 17105-3265
WWW.PUC.STATE.PA.US