

Pennsylvania Public Utility Commission

## RATE COMPARISON REPORT

April 15, 2018

Prepared By:

The Bureau of Technical Utility Services



Pennsylvania Public Utility Commission Rate Comparison Report April 15, 2018

Prepared by: The Bureau of Technical Utility Services

The Honorable Tom Wolf Governor of Pennsylvania

The Honorable Michael Stack Lieutenant Governor of Pennsylvania

Members of the General Assembly,

I am pleased to submit for your review the Commission's Rate Comparison Report for 2018.

Act 201, signed into law on Nov. 30, 2004, added Section 308.1(b) to the Public Utility Code, 66 Pa. C.S. §308. Section 308.1(b) requires the Public Utility Commission (PUC) to file an annual Rate Comparison Report (Report) with the Governor and the General Assembly on April 15 every year. The Report compares all categories of ratepayers for all electric and gas public utilities so that a reasonably accurate comparison of rates can be made between similar ratepayers receiving services in different service areas of the Commonwealth.

The first section of the Report provides information on electric service, while the second section provides information on natural gas service. Each section contains comparison tables and graphs of all regulated Electric Distribution Companies (EDCs) and Natural Gas Distribution Companies (NGDCs), followed by individual company information.

Sincerely,

Gladys M. Brown

Chairman, Pennsylvania Public Utility Commission

Glas M Skan

## **Table of Contents**

Introduction	4
Section 1: Electric Utilities	6
Electric Utilities Comparison	7
Electric Utilities Bill Comparison Graphs	8
Citizens' Electric Co.	10
Duquesne Light Co.	11
Metropolitan Edison Co.	12
PECO Energy Co.	13
Pennsylvania Electric Co.	14
Pennsylvania Power Co.	15
Pike County Light & Power Co.	16
PPL Electric Utilities Corp.	17
UGI Utilities Inc Electric	18
Wellsboro Electric Co.	19
West Penn Power Co.	20
Section 2: Gas Utilities	21
Large Gas Utilities Comparison	22
Small Gas Utilities Comparison	23
Large Gas Utilities Bill Comparison Graphs	24
Andreassi Gas Co.	26
Chartiers Natural Gas Co. Inc.	27
Columbia Gas of Pennsylvania Inc.	28
C.E. Dunmire Gas Co.	29
Herman Oil & Gas Co. Inc.	30
Kaib & Kaib Gas Co.	31
Larkin Oil & Gas Co.	32
Leatherstocking Gas Co., LLC	33
National Fuel Gas Distribution Corp.	34
North East Heat & Light Co.	35
PECO Energy Co.	36
Peoples Gas Co. LLC	37

Peoples Natural Gas Co.	38
Peoples Natural Gas Co Equitable Division	39
Philadelphia Gas Works	40
Pike County Light & Power Co.	41
Pine-Roe Natural Gas Co. Inc.	42
Riemer Natural Gas LLC	43
SAR Gas Co.	44
Sigel Gas Co.	45
UGI Central Penn Gas Inc.	46
UGI Penn Natural Gas Inc.	47
UGI Utilities Inc Gas Division	48
Valley Energy Inc.	49
Wally Gas Co.	50

### Introduction

To achieve an accurate comparison, the Commission established ratepayer categories and monthly usage parameters. These usage parameters include a demand component where applicable. The Commission also established that the rates used would be as of Jan. 31, 2018 and would be based on the default service price. All prices are for ratepayers not currently purchasing their gas or electric generation from competitive suppliers (non-shoppers) and reflect a monthly bill at the given usage parameters. The ratepayer classifications and usage assumptions are detailed below.

	Ratepayer Classification	Electric Usage	Gas Usage
1.	Residential	500 kWh	2 Mcf/month
2.	Residential Heating	2,000 kWh	15 Mcf/month
3.	Small Commercial	5 KW demand	150 Mcf/year
		1,000 kWh	
4.	Medium Commercial	25 KW demand	500 Mcf/year
		10,000 kWh	
5.	Large Commercial	500 KW demand	9,000 Mcf/year
		200,000 kWh	
6.	Industrial	1,000 KW demand	>9,000 Mcf/year
		400,000 kWh	
7.	Public Street Lighting (sodium vapor)	250 watts	N/A

kWh = Kilowatt hour, a standard measure of electricity usage calculated by multiplying total wattage by hours of use divided by 1,000, e.g. one 100-watt bulb will use 24 kWh in one month (30 days) if used eight hours a day [(100\*240)/1,000 = 24 kWh].

KW = Kilowatt (1000 watts), used as a demand measure for larger users of electricity. Essentially, it is a measure of the electrical capacity required by the customer at any instantaneous moment.

Mcf = 1,000 cubic feet of gas, a standard measure of gas usage. It is the measure of the flow of cubic feet of gas through the meter.

Street lighting is determined as the cost of running one 250-watt sodium vapor light for a month.

The Commission reached out to every regulated electric and gas utility seeking the information necessary to complete this report. The Commission is grateful for the timely responses of the utility companies.

The following sections present the rate tables for each utility, so an accurate comparison between utilities can be made. Section 1 begins with a comparison table that includes all of the electric utilities. After the comparison table, Section 1 presents each of the electric utilities, in alphabetical order, with their individual rate tables and a brief description of the utility, the applicable tariff number, and any unique company-specific information that is relevant to the rate information provided. It also includes a summary of competitive supplier activity in each of the utility territories.

Section 2 contains the same information, in the same format, for the gas utilities. The only exception is the beginning comparison tables, which are divided between the 1307(f)<sup>1</sup> and Gas Cost Rate (GCR)<sup>2</sup> gas utilities. The comparison tables in the beginning of each section show the total charges for each rate classification between all of the electric and gas utilities. The individual company rate tables detail the separate pieces that make up the total charges for each rate classification. The tables for the 1307(f) companies include a summary of competitive supplier activity in each of those territories.

While the beginning tables of each section present the easiest measure of comparison for rates, the Commission encourages readers of this report to examine the full contents of Sections 1 and 2 to understand the components that make up the rate for any company and any unique situations that may affect the company's rates.

The Electric and Natural Gas Choice and Competition Acts, of 1997 and 1999 respectively, provided a framework that allowed retail customers to have direct access to competitive suppliers of electricity and gas. The laws – which apply to all EDCs in the Commonwealth and only those NGDCs with annual revenues greater than \$6 million or smaller NGDCs who voluntarily petition the Commission to be an active participant – allow customers to purchase energy from competitive suppliers, while still having their electricity or gas delivered by their regulated distribution utility. For detailed information about competitive supplier offerings, visit <a href="https://www.PAPowerSwitch.com">www.PAPowerSwitch.com</a> (electric) and www.PAGasSwitch.com.<sup>3</sup>

5

-

<sup>&</sup>lt;sup>1</sup> Gas utilities with more than \$40 million in revenues and subject to rate filings under Section 1307(f) of the Public Utility Code, 66 Pa. C.S. § 1307(f).

<sup>&</sup>lt;sup>2</sup> Gas utilities with revenues less than \$40 million that file annual GCR adjustments in accordance with 66 Pa. C.S. § 1307(e) and 52 Pa. Code § 53.66.

<sup>&</sup>lt;sup>3</sup> Data contained in this report on the number of EGS/NGS offers being made is taken from these websites.

### **Section 1: Electric Utilities**

### **Abbreviations Used in the Tables**

- ➤ **kWh** Kilowatt Hour Standard unit of energy equivalent to one kilowatt of power sustained for one hour, calculated by multiplying total wattage by hours of use and then dividing by 1,000. For example, one 100-watt bulb used eight hours a day for 30 days (240 total hours) will use 24 kWh [(100\*240)/1,000 = 24 kWh].
- ➤ **KW** Kilowatt Standard unit of electric power equivalent to 1,000 watts, used as a demand measure for larger users of electricity. Essentially, it is a measure of the electrical capacity required by the customer at any instantaneous moment.
- ➤ CTC Competitive Transition Charge Charge designed to recover an electric utility's transition or stranded costs associated with generation facilities that were divested as a result of the Electricity Generation Customer Choice and Competition Act, as outlined in Chapter 28 of the Public Utility Code, 66 Pa. C.S. § 2808.
- ➤ STAS State Tax Adjustment Surcharge Surcharge implemented under the State Tax Adjustment Procedure Order of the Commission dated March 10, 1970, as amended, which permits utilities to recover portions of the Corporate Net Income Tax, Gross Receipts Tax, and the Public Utility Realty Tax through a surcharge on rates charged to customers.
- ➤ **DSIC** Distribution System Improvement Charge Charge imposed by a utility to recover the reasonable and prudent costs incurred to repair, improve or replace eligible property that is part of the utility's distribution system.
- ➤ **EE&C** Energy Efficiency & Conservation Charge to fund the energy efficiency and conservation measures associated with the implementation of Act 129 of 2008, as outlined in Chapter 28 of the Public Utility Code, 66 Pa. C.S. § 2806.1.

### **Electric Utilities Monthly Bill Comparison**

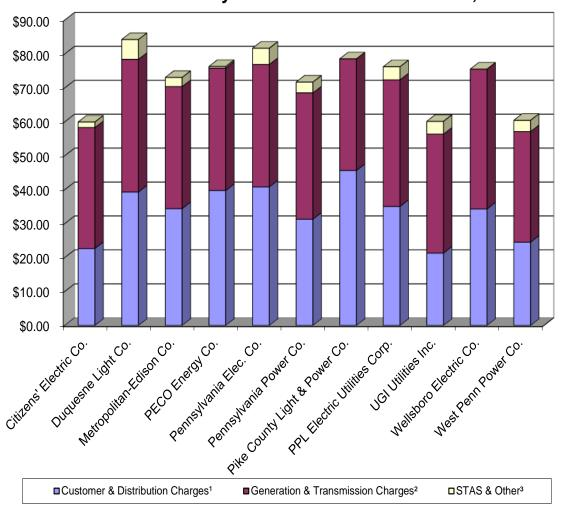
## **Electric Utilities Comparison**

Rate Classification	Citizens' Electric Co.	Duquesne Light Co.	Metropolitan- Edison Co. (FirstEnergy)	PECO Energy Co.	Pennsylvania Elec. Co. (FirstEnergy)	Pennsylvania Power Co. (FirstEnergy)	Pike County Light & Power Co.	PPL Electric Utilities Corp.	UGI Utilities Inc.	Wellsboro Electric Co.	West Penn Power Co. (FirstEnergy)
Residential											
using 500 KWH	\$59.95	\$84.27	\$73.10	\$76.33	\$81.71	\$71.74	\$78.58	\$76.25	\$60.16	\$75.56	\$60.46
Residential Heating											
using 2000 KWH	\$205.32	\$253.73	\$261.08	\$243.70	\$295.42	\$259.51	\$319.06	\$253.18	\$209.33	\$255.74	\$219.44
Small Commercial (5KW Demand) using 1000 KWH	\$113.38	\$132.31	\$126.75	\$122.32	\$126.65	\$130.56	\$136.24	\$126.17	\$120.74	\$157.29	\$95.24
Medium Commercial											
(25KW Demand) using 10,000 KWH	\$928.25	\$984.94	\$822.39	\$856.94	\$927.80	\$825.56	\$1,241.73	\$926.98	\$1,062.10	\$1,214.44	\$640.68
Large Commercial											
(500KW Demand) using 200,000 KWH	\$17,888.88	\$18,505.10	\$16,683.79	\$14,389.32	\$17,943.69	\$16,466.12	\$19,947.85	\$14,651.46	\$15,431.35	\$23,671.33	\$10,159.47
Industrial											
(1000KW Demand) using 400,000 KWH	\$35,725.74	\$36,482.92	\$33,093.82	\$28,479.06	\$34,819.16	\$30,128.95	\$39,784.90	\$29,033.15	\$30,693.63	\$43,821.19	\$12,881.22
Public Street											
(Sodium Vapor Service) at 250 Watts	*	\$18.03	\$20.59	\$11.45	\$21.21	\$20.75	\$36.12	\$29.00	\$23.95	\$12.94	\$20.53

 $<sup>^*</sup>$ Citizens does not tarriff 250 watt lights, only 100 watt @ flat rate of \$11.89 per month and 400 watt @ 25.41 per month.

### **Electric Utilities Residential Monthly Bill Comparison**

# Electric Utilities: Residential 500 kWh Total Monthly Bill Calculation as of Jan. 31, 2018

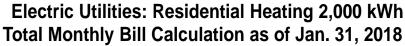


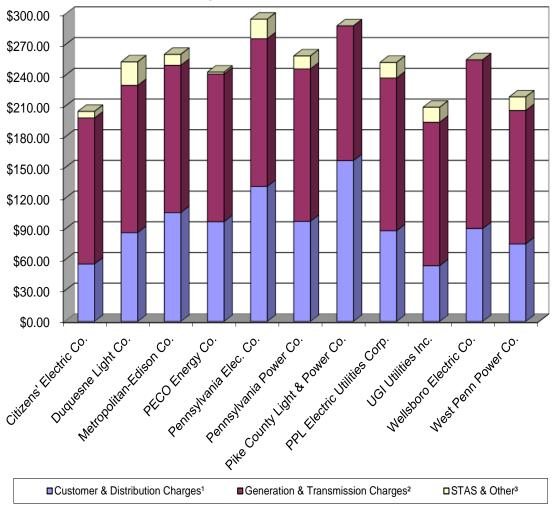
<sup>&</sup>lt;sup>1</sup>Also includes Smart Meter Charges, Demand Charges, and DSIC.

<sup>&</sup>lt;sup>2</sup>Also includes Default Service Support Rider.

<sup>&</sup>lt;sup>3</sup>Other charges may include any of the following: Universal Service Charges, Education Charges, Systems Benefits Charges, Gross Receipts Tax, EE&C Charges, CTC, or any other surcharge or rider unique to a specific utility. Please see a utility's individual chart for a breakdown of what charges can be found on its bill.

### **Electric Utilities Residential Monthly Bill Comparison**





<sup>&</sup>lt;sup>1</sup>Also includes Smart Meter Charges, Demand Charges, and DSIC.

<sup>&</sup>lt;sup>2</sup>Also includes Default Service Support Rider.

<sup>&</sup>lt;sup>3</sup>Other charges may include any of the following: Universal Service Charges, Education Charges, Systems Benefits Charges, Gross Receipts Tax, EE&C Charges, CTC, or any other surcharge or rider unique to a specific utility. Please see a utility's individual chart for a breakdown of what charges can be found on its bill.

### Citizens' Electric Co.

Citizens' Electric Co. (Citizens'), a subsidiary of C&T Enterprises Inc., serves about 5,800 residential, 1,100 commercial and 40 industrial customers. Its service territory consists of Lewisburg Borough and the townships of East Buffalo, Buffalo and Kelly in Union County, as well as West Chillisquaque in Northumberland County. Citizens' operates under the terms of Electric Tariff Pa. P.U.C. No. 14. With a service area of 55 square miles, Citizens' is one of the smallest electric companies, both in area and in number of customers, included in this rate comparison. C&T Enterprises Inc. is a holding company owned by the Claverack and Tri-County Rural Electric Cooperatives for their for-profit enterprises. C&T also owns the Pennsylvania utilities of Valley Energy Inc. (gas) and Wellsboro Electric Co. On April 6, 2017, the Commission approved a settlement allowing for a \$355,000 (7.6 percent) base rate increase for Citizens'.

Utility: Citizens' Electric Co.

Default Rate Schedule for Electric Service in the Commonwealth of Pennsylvania

#### Rates for Default Service

Rate Classification	Customer Charge	Distribution Charges	Generation Charges**	Transmission Charges	CTC (if applicable)	DSIC	Universal Service	GRT***	STAS	TOTAL
Residential										
using 500 KWH	\$11.50	\$11.17	\$35.66					\$1.60	\$0.02	\$59.95
Residential Heating										
using 2000 KWH	\$11.50	\$44.68	\$142.66					\$6.41	\$0.07	\$205.32
Small Commercial		<u> </u>		<u> </u>	<u> </u>					
(5KW Demand) using 1000 KWH	\$14.50	\$24.31	\$71.33					\$3.20	\$0.04	\$113.38
Medium Commercial		<u> </u>	1							
(25KW Demand) using 10,000 KWH	\$14.50	\$168.10	\$713.28					\$32.03	\$0.34	\$928.25
Large Commercial										
(500KW Demand) using 200,000 KWH	\$52.00	\$2,924.35	\$14,265.50					\$640.50	\$6.53	\$17,888.88
Industrial										
(1000KW Demand) using 400,000 KWH	\$52.00	\$5,848.70	\$28,531.00					\$1,281.00	\$13.04	\$35,725.74
Public Street* (Sodium Vapor Service) at 250 Watts										

Notes: \*Citizens does not tarriff 250 watt lights, only 100 watt @ flat rate of \$11.89 per month and 400 watt @ 25.41 per month.

\*\*Transmission is bundled in generation rates 
\*\*\*\*GRT - Gross Receipt Tax - 1.0626990

**Shopping Update:** As of March 2018, no EGSs were making offers to Citizens' residential customers. However, 96 commercial and industrial customers (21.7 percent of load) were using a competitive supplier. Information, including Citizens' price to compare and competitive offers, is available at <a href="https://www.papercent.org/www.p

### **Duquesne Light Co.**

Duquesne Light Co. (Duquesne), a subsidiary of Duquesne Light Holdings, serves about 531,000 residential, 54,300 commercial and 1,120 industrial customers. Duquesne's service territory consists of parts of Allegheny, Beaver and Westmoreland counties in Western Pennsylvania. Duquesne operates under the terms of Electric Tariff Pa. P.U.C. No. 24.

Utility: Duquesne Light Co.

### Default Rate Schedule for Electric Service in the Commonwealth of Pennsylvania

#### Rates for Default Service

Rate Classification	Customer Charge	Distribution Charges	Generation Charges	Transmission Charges	DSIC	Smart Meter Charge	Universal Service	EE&C Charges	RMES**	STAS	TOTAL
Residential											
using 500 KWH	\$10.00	\$23.53	\$31.20	\$7.93	\$1.53	\$4.27	\$4.86	\$0.90	\$0.11	(\$0.06)	\$84.27
Residential Heating											
using 2000 KWH	\$10.00	\$71.48	\$124.81	\$19.10	\$1.06	\$4.27	\$19.44	\$3.60	\$0.11	(\$0.14)	\$253.73
Small Commercial											
(5KW Demand) using 1000 KWH	\$42.00	\$11.06	\$55.88	\$15.77	\$2.05	\$4.27		\$1.20	\$0.16	(\$0.08)	\$132.31
Medium Commercial											
(25KW Demand) using 10,000 KWH	\$54.00	\$205.24	\$579.74	\$119.36	\$9.68	\$4.27		\$12.00	\$1.02	(\$0.37)	\$984.94
Large Commercial*				<u> </u> 		<u> </u>		<u> </u>			
(500KW Demand) using 200,000 KWH		\$4,318.00	\$10,929.33	\$2,430.00	\$174.19	\$4.27		\$655.87	\$0.01	(\$6.57)	\$18,505.10
Industrial*											
(1000KW Demand) using 400,000 KWH		\$8,363.00	\$21,858.65	\$4,860.00	\$330.53	\$4.27		\$1,078.94	\$0.01	(\$12.48)	\$36,482.92
Public Street											
(Sodium Vapor Service) at 250 Watts		\$13.11	\$4.20	\$0.69					\$0.05	(\$0.02)	\$18.03

Notes: \*All Duquesne customers with a peak demand greater than 300 KW are enrolled in an hourly price plan for the generation component of their bill.

**Shopping Update:** As of March 2018, 112 EGS offers were being made to Duquesne's customers. Furthermore, 184,638 customers (31 percent of customers; 65.7 percent of the load) were using a competitive supplier. Information, including Duquesne's price to compare and competitive offers, is available at <a href="www.PAPowerSwitch.com">www.PAPowerSwitch.com</a>.

The generation rate used for this report was a calculated average based on historic hourly price service data throughout the past year.

\*\*Retail Market Enhancement Surcharge - for recovery of all eligible costs associated with enhancing the competitive energy market in Pennsylvania.

### Metropolitan Edison Co.

Metropolitan Edison Co. (Met-Ed), a subsidiary of FirstEnergy Corp., serves about 497,000 residential, 65,900 commercial and 870 industrial customers. With a total service area of about 3,300 square miles, Met-Ed's service territory consists of parts of the Easton, Lebanon and Reading areas in Eastern Pennsylvania and the York Area in South Central Pennsylvania. Met-Ed operates under the terms of Electric Tariff Pa. P.U.C. No. 52. FirstEnergy, headquartered in Akron, Ohio, is one of the country's largest investor-owned electric systems, serving approximately 6 million customers through its 10 electric utility operating companies in Pennsylvania, Ohio, Maryland, West Virginia and New Jersey. Other FirstEnergy electric utility operating companies in Pennsylvania are the Pennsylvania Electric Co., Pennsylvania Power Co. and West Penn Power Co.

Utility: Metropolitan Edison Co.

<u>Default Rate Schedule for Electric Service in the Commonwealth of Pennsylvania</u>

Rates for Default Service

Rate Classification	Customer Charge	Distribution Charges	Generation Charges	CTC (if applicable)	DSSR*	EE&C Charges	Smart Meter Charge	Universal Service	STAS	TOTAL
Residential										
using 500 KWH	\$11.25	\$24.00	\$34.08		\$1.91	\$1.12	(\$0.83)	\$1.57		\$73.10
Residential Heating										
using 2000 KWH	\$11.25	\$96.00	\$136.32		\$7.62	\$4.46	(\$0.83)	\$6.26		\$261.08
Small Commercial										
(5KW Demand) using 1000 KWH	\$21.88	\$40.69	\$62.26		\$1.64	\$1.14	(\$0.86)			\$126.75
Medium Commercial										1
(25KW Demand) using 10,000 KWH	\$43.03	\$129.92	\$622.60		\$16.30	\$11.40	(\$0.86)			\$822.39
Large Commercial										1
(500KW Demand) using 200,000 KWH	\$270.09	\$2,127.08	\$13,670.00		\$333.50	\$284.00	(\$0.88)			\$16,683.79
Industrial										
(1000KW Demand) using 400,000 KWH	\$951.53	\$3,074.17	\$27,832.00		\$669.00	\$568.00	(\$0.88)			\$33,093.82
Public Street						<u> </u>				<del>                                     </del>
(Sodium Vapor Service) at 250 Watts	\$13.81		\$6.10		\$0.16	\$0.52				\$20.59

Notes: The Large Commercial and Industrial rates are billed generation based on hourly pricing. The generation cost per kWh used to calculate the generation portion was based on the calendar year 2017 average hourly rate.

\*Default Service Support Rider

**Shopping Update:** As of March 2018, 124 EGS offers were being made to Met-Ed's customers. Furthermore, 192,333 customers (33.8 percent of customers; 63.5 percent of the load) were using a competitive supplier. Information, including Met-Ed's current price to compare and competitive offers, is available at www.PAPowerSwitch.com.

### PECO Energy Co.

PECO Energy Co. (PECO), a subsidiary of the Exelon Corp. (Exelon), is Pennsylvania's largest electric utility, serving approximately 1.46 million residential, 150,100 small commercial and industrial, and 3,100 large commercial and industrial customers within parts of the following counties in Southeastern Pennsylvania: Bucks, Chester, Delaware, Montgomery, Philadelphia and York. PECO operates under the terms of Electric Tariff Pa. P.U.C. No. 5. PECO also provides gas service to more than 500,000 customers in the Philadelphia area. Exelon, headquartered in Chicago, is one of the nation's largest power producers, which, through its six utility operating companies, provides electric and natural gas service to roughly ten million customers in Illinois, Maryland, Washington D.C., Delaware, New Jersey and Pennsylvania.

Utility: PECO Energy Co.

Default Rate Schedule for Electric Service in the Commonwealth of Pennsylvania

### Rates for Default Service

Rate Classification	Customer Charge	Distribution Charges	Generation Charges	Transmission Charges	NDCA*	TARC**	NBT***	EE&C Charges	Universal Service	Education Charges	STAS	TOTAL
Residential												
using 500 KWH	\$8.44	\$31.34	\$32.59	\$3.49	(\$0.30)	(\$0.95)	\$1.46	\$1.19	(\$0.94)	\$0.01	\$0.00	\$76.33
Residential Heating												
using 2000 KWH	\$8.44	\$89.10	\$130.36	\$13.96	(\$1.20)	(\$3.80)	\$5.84	\$4.74	(\$3.74)	\$0.01	(\$0.01)	\$243.70
Small Commercial												
(5KW Demand) using 1000 KWH	\$14.27	\$37.00	\$62.85	\$7.70	(\$0.30)	(\$1.30)	\$2.60	(\$0.48)		(\$0.01)	(\$0.01)	\$122.32
Medium Commercial												
(25KW Demand) using 10,000 KWH	\$14.27	\$185.00	\$628.50	\$38.50	(\$4.50)	(\$13.00)	\$13.00	(\$4.80)		(\$0.01)	(\$0.02)	\$856.94
Large Commercial												
(500KW Demand) using 200,000 KWH	\$299.62	\$2,335.00	\$10,960.00	\$455.00	(\$70.00)	(\$80.00)	\$410.00	\$80.00			(\$0.30)	\$14,389.32
Industrial												
(1000KW Demand) using 400,000 KWH	\$299.62	\$4,670.00	\$21,920.00	\$910.00	(\$140.00)	(\$160.00)	\$820.00	\$160.00			(\$0.56)	\$28,479.06
Public Street												
(Sodium Vapor Service) at 250 Watts	\$7.11	\$0.78	\$4.11	\$0.05	(\$0.05)	(\$0.52)	\$0.03	(\$0.06)				\$11.45

Notes: For the Large Commercial/Industrial classes, GSA 3/4 Hourly Pricing Option was used to calculate the generation charges.

\*Nuclear Decommissioning Cost Adjustment \*\*Tax Accounting Repair Credit

\*\*\*Non-bypassable Transmission Charge

**Shopping Update:** As of March 2018, 141 EGS offers were being made to PECO's customers. Furthermore, 559,350 customers (34 percent of customers; 61 percent of the load) were using a competitive supplier. Information, including PECO's price to compare and competitive offers, is available at <a href="https://www.PAPowerSwitch.com">www.PAPowerSwitch.com</a>.

### Pennsylvania Electric Co.

Pennsylvania Electric Co. (Penelec), a subsidiary of the FirstEnergy Corp., serves approximately 502,000 residential, 84,000 commercial and 850 industrial customers. Penelec's service territory consists of 17,600 square miles spanning more than 30 counties throughout mostly rural areas of Northern and Central Pennsylvania. Penelec operates under the terms of Electric Tariff Pa. P.U.C. No. 81. FirstEnergy, headquartered in Akron, Ohio, is one of the country's largest investor-owned electric systems, serving approximately 6 million customers through its 10 electric utility operating companies in Pennsylvania, Ohio, Maryland, West Virginia and New Jersey. Other FirstEnergy electric utility operating companies in Pennsylvania are the Metropolitan Edison Co., Pennsylvania Power Co. and West Penn Power Co.

Utility: Pennsylvania Electric Co.

Default Rate Schedule for Electric Service in the Commonwealth of Pennsylvania

Rates for Default Service

TOTAL	STAS	Universal Service	Smart Meter Charge	EE&C Charges	DSSR*	CTC (if applicable)	Generation Charges	Distribution Charges	Customer Charge	Rate Classification
										Residential
\$81.71		\$2.83	(\$0.79)	\$1.21	\$2.39	\$0.74	\$33.71	\$30.37	\$11.25	using 500 KWH
										Residential Heating
\$295.42		\$11.32	(\$0.79)	\$4.82	\$9.56	\$2.94	\$134.84	\$121.48	\$11.25	using 2000 KWH
										Small Commercial
\$126.65			(\$0.82)	\$0.97	\$2.64	\$1.60	\$67.69	\$36.24	\$18.33	(5KW Demand) using 1000 KWH
										Medium Commercial
\$927.80			(\$0.82)	\$9.70	\$26.40	\$16.00	\$676.90	\$160.24	\$39.38	(25KW Demand) using 10,000 KWH
										Large Commercial
\$17,943.69			(\$0.85)	\$220.00	\$476.50	\$320.00	\$13,328.00	\$3,395.25	\$204.79	(500KW Demand) using 200,000 KWH
										Industrial
\$34,819.16			(\$0.85)	\$440.00	\$953.00	\$588.00	\$28,272.00	\$3,570.49	\$996.52	(1000KW Demand) using 400,000 KWH
<u> </u>			<u> </u>					<u> </u>		Public Street
\$21.21				(\$0.86)	\$0.29	\$0.18	\$7.45		\$14.15	(Sodium Vapor Service) at 250 Watts
				\$440.00	\$953.00	\$588.00	\$28,272.00	. ,	\$996.52	using 200,000 KWH  Industrial (1000KW Demand) using 400,000 KWH  Public Street (Sodium Vapor Service)

tes: The Large Commercial and Industrial rates are billed generation based on hourly pricing. The generation cost per kWh used to calulate the generation portion was based on the calendar year 2017 average hourly rate.
\*Default Service Support Rider

**Shopping Update:** As of March 2018, 120 EGS offers were being made to Penelec's customers. Furthermore, 176,054 customers (30 percent of customers; 66.4 percent of the load) were using a competitive supplier. Information, including Penelec's current price to compare and competitive offers, is available at <a href="www.PAPowerSwitch.com">www.PAPowerSwitch.com</a>.

### Pennsylvania Power Co.

Pennsylvania Power Co. (Penn Power), a subsidiary of FirstEnergy Corp., serves approximately 144,000 residential, 20,600 commercial and 150 industrial customers. Penn Power's service territory consists of 1,100 square miles in parts of the following Western Pennsylvania counties: Allegheny, Beaver, Butler, Crawford, Lawrence, Mercer and Venango. Penn Power operates under the terms of Electric Tariff Pa. P.U.C. No. 36. FirstEnergy, headquartered in Akron, Ohio, is one of the country's largest investorowned electric systems, serving approximately 6 million customers through its 10 electric utility operating companies in Pennsylvania, Ohio, Maryland, West Virginia and New Jersey. Other FirstEnergy electric utility operating companies in Pennsylvania are the Metropolitan Edison Co., Pennsylvania Electric Co. and West Penn Power Co.

Utility: Pennsylvania Power Co.

<u>Default Rate Schedule for Electric Service in the Commonwealth of Pennsylvania</u>

**Rates for Default Service** 

Rate Classification	Customer Charge	Distribution Charges	Generation Charges	DSSR*	EE&C Charges	DSIC	Smart Meter Charge	Universal Service	STAS	TOTAL
Residential										
using 500 KWH	\$11.00	\$22.19	\$36.01	\$1.23	\$0.86		(\$1.87)	\$2.32		\$71.74
Residential Heating										
using 2000 KWH	\$11.00	\$88.74	\$144.04	\$4.90	\$3.42		(\$1.87)	\$9.28		\$259.51
Small Commercial		<u> </u>	<u> </u>	<u> </u> 	<u> </u> 					<u> </u>
(5KW Demand) using 1000 KWH	\$24.89	\$36.23	\$69.29	\$1.09	\$0.94		(\$1.88)			\$130.56
Medium Commercial										
(25KW Demand) using 10,000 KWH	\$26.87	\$87.17	\$692.90	\$11.10	\$9.40		(\$1.88)			\$825.56
Large Commercial										
(500KW Demand) using 200,000 KWH	\$130.07	\$2,218.97	\$13,858.00	\$73.00	\$188.00		(\$1.92)			\$16,466.12
Industrial										
(1000KW Demand) using 400,000 KWH	\$114.35	\$4,428.52	\$24,916.00	\$146.00	\$526.00		(\$1.92)			\$30,128.95
Public Street										
(Sodium Vapor Service) at 250 Watts	\$10.19		\$6.79	\$0.11	\$3.66					\$20.75

Notes: The Industrial rates are billed generation based on hourly pricing. The generation cost per kWh used to calculate the generation portion was calendar year 2017 average hourly rate.

\*Default Service Support Rider

**Shopping Update:** As of March 2018, 84 EGS offers were being made to Penn Power's customers. Furthermore, 46,635 customers (28.1 percent of customers; 63.3 percent of the load) were using a competitive suppler. Information, including Penn Power's current price and competitive offers, is available at <a href="https://www.PAPowerSwitch.com">www.PAPowerSwitch.com</a>.

### Pike County Light & Power Co.

Pike County Light & Power Co. (Pike), a subsidiary of Corning Natural Gas Holding Corporation (Corning), serves about 3,700 residential and 1,000 commercial customers. Pike's service territory includes Westfall, Milford and Dingman townships, as well as Matamoras and Milford boroughs in Pike County, Northeastern Pennsylvania. Pike operates under the terms of Electric Tariff Pa. P.U.C. No. 8. Corning, headquartered in Corning, NY, also provides natural gas service to approximately 15,000 customers across the southern and central regions of New York State. Additionally, Pike provides natural gas service in Pennsylvania in Westfall Township and Matamoras Borough, Pike County.

Utility: Pike County Light & Power Co.

### Default Rate Schedule for Electric Service in the Commonwealth of Pennsylvania

### Rates for Default Service

Rate Classification	Customer Charge	Distribution Charges*	Generation Charges**	Transmission Charges	CTC (if applicable)	DSIC	Universal Service	SBC***	STAS	TOTAL
Residential using 500 KWH	\$8.50	\$37.18	\$32.92					\$0.02	(\$0.04)	\$78.58
Residential Heating using 2000 KWH	\$8.50	\$148.73	\$131.75					\$0.07	(\$0.14)	\$288.91
Small Commercial (5KW Demand) using 1000 KWH	\$13.60	\$57.73	\$64.97						(\$0.06)	\$136.24
Medium Commercial (25KW Demand) using 10,000 KWH	\$13.60	\$578.96	\$649.70						(\$0.53)	\$1,241.73
Large Commercial (500KW Demand) using 200,000 KWH	\$110.90	\$6,833.20	\$13,010.00						(\$6.25)	\$19,947.85
Industrial (1000KW Demand) using 400,000 KWH	\$110.90	\$13,666.40	\$26,020.00						(\$12.40)	\$39,784.90
Public Street (Sodium Vapor Service) at 250 Watts		\$30.73	\$5.42						(\$0.03)	\$36.12

Notes: \*Distribution Charges includes transmission charges. The demand components are included where applicable.

**Shopping Update:** As of March 2018, one EGS offer was being made to Pike's customers. Furthermore, 2,082 customers (44 percent of customers; 47 percent of the load) were using a competitive supplier. Information, including Pike's price to compare and competitive offers, is available at <a href="https://www.PAPowerSwitch.com">www.PAPowerSwitch.com</a>.

<sup>\*\*</sup>The Pike Default Service Charge is set on a quarterly basis, based on a forecast of wholesale market prices and a reconciliation

of prior period costs. The rate used for this report was the one in effect on January 31, 2018.

<sup>\*\*\*</sup>System Benefits Charges

### PPL Electric Utilities Corp.

PPL Electric Utilities Corp. (PPL), a subsidiary of the PPL Corp., serves approximately 1.24 million residential, 179,300 commercial and 3,800 industrial customers. PPL's service territory consists of parts of the following counties in Eastern Pennsylvania: Berks, Bucks, Carbon, Chester, Clinton, Columbia, Cumberland, Dauphin, Juniata, Lackawanna, Lancaster, Lebanon, Lehigh, Luzerne, Lycoming, Mifflin, Monroe, Montgomery, Montour, Northampton, Northumberland, Perry, Pike, Schuylkill, Snyder, Sullivan, Susquehanna, Union, Wayne, Wyoming and York. PPL operates under the terms of Electric Tariff Pa. P.U.C. No. 201. PPL Corp., headquartered in Allentown, Lehigh County, delivers energy to more than 10 million customers in Kentucky, Pennsylvania and the United Kingdom.

Utility: PPL Electric Utilities Corp.

### Default Rate Schedule for Electric Service in the Commonwealth of Pennsylvania

#### Rates for Default Service

Rate Classification	Customer Charge	Distribution Charges	Generation Charges	Transmission Charges	DSIC	SDER**	EE&C Charges	Smart Meter	Universal Service	Education Charges	STAS	TOTAL
Residential												
using 500 KWH	\$14.09	\$17.67	\$29.01	\$8.31	\$0.35	(\$0.19)	\$0.78	\$2.96	\$3.21	\$0.06	\$0.00	\$76.25
Residential Heating												
using 2000 KWH	\$14.09	\$70.68	\$116.02	\$33.24	\$0.94	(\$0.74)	\$3.12	\$2.96	\$12.82	\$0.06	(\$0.01)	\$253.18
Small Commercial												
(5KW Demand) using 1000 KWH	\$22.00	\$21.81	\$60.61	\$16.40	\$0.44	(\$0.15)	(\$0.86)	\$5.86		\$0.06	\$0.00	\$126.17
Medium Commercial												
(25KW Demand) using 10,000 KWH	\$60.00	\$99.63	\$606.10	\$164.00	\$1.42	(\$1.50)	(\$8.60)	\$5.86		\$0.06	\$0.01	\$926.98
Large Commercial*												
(500KW Demand) using 200,000 KWH	\$169.80	\$1,273.50	\$9,746.00	\$3,185.00		(\$22.03)	\$177.00	\$121.96		\$0.06	\$0.17	\$14,651.46
Industrial*					<u> </u>							
(1000KW Demand) using 400,000 KWH	\$169.80	\$2,547.00	\$19,492.00	\$6,370.00		(\$22.03)	\$354.00	\$121.96		\$0.06	\$0.36	\$29,033.15
Public Street					<u> </u>							
(Sodium Vapor Service) at 250 Watts		\$20.19	\$6.87	\$1.86		(\$0.01)	\$0.10			(\$0.01)		\$29.00

Notes: \*Default service for 500KW Large Commercial and 1000KW Industrial customers is Real Time Pricing (RTP). Generation charges are the average of PJM Interconnection LLC's Locational Marginal Price (LMP) for 2017 including adders, line-loss and gross receipts tax (GRT).

\*Storm Damage Expense Rider

**Shopping Update:** As of March 2018, 152 EGS offers were being made to PPL's customers. Furthermore, 635,904 customers (44.3 percent of customers; 70.3 percent of the load) were using a competitive supplier. Information, including PPL's current price to compare and competitive offers, is available at <a href="www.PAPowerSwitch.com">www.PAPowerSwitch.com</a>.

### **UGI Utilities Inc. - Electric**

UGI Utilities Inc. (UGI), a subsidiary of UGI Corp., serves approximately 54,400 residential, 7,400 commercial and 150 industrial customers. Operating under the terms of Electric Tariff Pa. P.U.C. No. 5, UGI's service territory consists of parts of Luzerne and Wyoming counties in Northeastern Pennsylvania. UGI also provides natural gas service in Pennsylvania. UGI Corp., with principal offices in King of Prussia, Montgomery County, provides electric, natural gas, propane gas and energy supply services through its subsidiaries UGI Utilities Inc., AmeriGas Inc. and UGI Energy Services, LLC.

Utility: UGI Utilities Inc. - Electric

### Default Rate Schedule for Electric Service in the Commonwealth of Pennsylvania

#### **Rates for Default Service**

Rate Classification	Customer Charge	Distribution Charges	Generation Charges	Transmission Charges	CTC (if applicable)	EE&C Charges	Universal Service	Education Charges	STAS	TOTAL
Residential										
using 500 KWH	\$5.50	\$15.83	\$33.22	\$1.85		\$1.18	\$1.77		\$0.81	\$60.16
Residential Heating										
using 2000 KWH	\$5.50	\$48.96	\$132.86	\$7.40		\$4.72	\$7.08		\$2.81	\$209.33
Small Commercial										
(5KW Demand) using 1000 KWH	\$6.75	\$40.35	\$66.43	\$3.11		\$2.48			\$1.62	\$120.74
Medium Commercial		l								
(25KW Demand) using 10,000 KWH		\$337.80	\$664.30	\$20.95		\$24.80			\$14.25	\$1,062.10
Large Commercial*		<u> </u>	1	<u> </u>						
(500KW Demand) using 200,000 KWH		\$3,569.30	\$11,036.00	\$389.00		\$230.00			\$207.05	\$15,431.35
Industrial*										
(1000KW Demand) using 400,000 KWH		\$6,971.80	\$22,072.00	\$778.00		\$460.00			\$411.83	\$30,693.63
Public Street		<u> </u>	1							1
(Sodium Vapor Service) at 250 Watts	\$8.45	\$5.61	\$9.23			\$0.34			\$0.32	\$23.95

Notes: \*Customers with demand > 100 kW are billed on an hourly basis for actual costs incurred. The generation charges shown above were calculated using the average rate billed for these customers during calendar year 2017.

**Shopping Update:** As of March 2018, four EGS offers were being made to UGI's customers. Furthermore, 1,259 customers (2 percent of customers; 20.9 percent of the load) were using a competitive supplier. Information, including UGI's current price to compare and competitive offers, is available at <a href="https://www.PAPowerSwitch.com">www.PAPowerSwitch.com</a>.

### Wellsboro Electric Co.

Wellsboro Electric Co. (Wellsboro), a subsidiary of C&T Enterprises Inc., serves approximately 5,100 residential, 1,190 commercial and 13 industrial customers. Wellsboro's service territory consists of about 178 square miles in the Borough of Wellsboro, and the townships of Charleston, Delmar and Middlebury in Tioga County in North Central Pennsylvania. Wellsboro operates under the terms of Electric Tariff Pa. P.U.C. No. 8. C&T Enterprises Inc. is a holding company owned by the Claverack and Tri-County rural electric cooperatives for their for-profit enterprises. C&T also owns the Pennsylvania utilities of Valley Energy Inc. (gas) and Citizens' Electric Co. On April 6, 2017, the Commission approved a settlement allowing for a \$775,000 (17.3 percent) base rate increase for Wellsboro.

Utility: Wellsboro Electric Co.

Default Rate Schedule for Electric Service in the Commonwealth of Pennsylvania

### Rates for Default Service

Rate Classification	Customer Charge	Distribution Charges	Generation Charges	Transmission Charges	Demand Charges**	DSIC	Universal Service	Education Charges	STAS	TOTAL
Residential										
using 500 KWH	\$10.95	\$23.38	\$39.30	\$1.92					\$0.01	\$75.56
Residential Heating										
using 2000 KWH	\$10.95	\$79.90	\$157.18	\$7.68					\$0.03	\$255.74
Small Commercial										
(5KW Demand) using 1000 KWH	\$12.40	\$62.44	\$78.59	\$3.84					\$0.02	\$157.29
Medium Commercial										
(25KW Demand) using 10,000 KWH	\$32.50	\$207.50	\$785.90	\$38.41	\$150.00				\$0.13	\$1,214.44
Large Commercial										
(500KW Demand) using 200,000 KWH	\$32.50	\$4,150.00	\$15,718.00	\$768.20	\$3,000.00				\$2.63	\$23,671.33
Industrial										
(1000KW Demand) using 400,000 KWH	\$69.00	\$2,275.10	\$31,436.00	\$1,536.40	\$8,500.00				\$4.69	\$43,821.19
Public Street*										
(Sodium Vapor Service) at 250 Watts		\$5.34	\$7.60							\$12.94

Notes: \*Public Street Lighting based on 150 watts.

\*\*Related to distribution service.

**Shopping Update:** As of March 2018, no EGSs were making offers to Wellsboro's residential customers. However, 66 commercial and industrial customers (24.8 percent of load) were using a competitive supplier. Information, including Wellsboro's price to compare and competitive offers, is available at <a href="https://www.PAPowerSwitch.com">www.PAPowerSwitch.com</a>.

### West Penn Power Co.

West Penn Power Co. (West Penn), a subsidiary of FirstEnergy Corp., serves approximately 625,000 residential, 86,900 commercial and 12,300 industrial customers. West Penn's service territory consists of portions of 24 counties throughout Southwestern and Central Pennsylvania. West Penn operates under the terms of Electric Tariff Pa. P.U.C. No. 40. FirstEnergy, headquartered in Akron, Ohio, is one of the country's largest investor-owned electric systems, serving approximately 6 million customers through its 10 electric utility operating companies in Pennsylvania, Ohio, Maryland, West Virginia and New Jersey. Other FirstEnergy electric utility operating companies in Pennsylvania are the Metropolitan Edison Co., Pennsylvania Electric Co. and Pennsylvania Power Co.

Utility: West Penn Power Co.

Default Rate Schedule for Electric Service in the Commonwealth of Pennsylvania

#### **Rates for Default Service**

Rate Classification	Customer Charge	Distribution Charges	Generation Charges	Transmission Charges	DSSR**	Smart Meter Charge	EE&C Charges	Universal Service	STAS	TOTAL
Residential										
using 500 KWH	\$7.44	\$17.44	\$30.75		\$1.86	(\$0.34)	\$0.66	\$2.65		\$60.46
Residential Heating										
using 2000 KWH	\$7.44	\$69.74	\$122.98		\$7.42	(\$1.34)	\$2.62	\$10.58		\$219.44
Small Commercial										
(5KW Demand) using 1000 KWH	\$9.52	\$35.29	\$48.58		\$2.34	(\$0.63)	\$0.14			\$95.24
Medium Commercial				<u> </u>						
(25KW Demand) using 10,000 KWH	\$18.91	\$112.20	\$485.80		\$23.00	(\$0.63)	\$1.40			\$640.68
Large Commercial*										
(500KW Demand) using 200,000 KWH	\$145.82	\$2,037.38	\$7,418.00		\$439.00	(\$0.73)	\$120.00			\$10,159.47
Industrial*										
(1000KW Demand) using 400,000 KWH	\$983.20	\$1,884.75	\$8,896.00		\$878.00	(\$0.73)	\$240.00			\$12,881.22
Public Street										
(Sodium Vapor Service) at 250 Watts	\$15.65		\$4.18		\$0.20		\$0.50			\$20.53

Notes: "The Large commercial and Industrial rates are billed generation based on hourly pricing. The generation cost per kWh used to calculate the generation portion was based on the calendar year 2017 average hourly rate.

**Shopping Update:** As of March 2018, 108 EGS offers were being made to West Penn's customers. Furthermore, 201,478 customers (27.2 percent of customers; 62.7 percent of the load) were using a competitive supplier. Information, including West Penn's price to compare and competitive offers, is available at <a href="https://www.PAPowerSwitch.com">www.PAPowerSwitch.com</a>.

<sup>\*\*</sup>Default Service Support Rider

### Section 2: Gas Utilities

### **Abbreviations Used in the Tables**

- ➤ Mcf One Thousand Cubic Feet of natural gas Standard measure of volumetric gas usage equal to 1,000 cubic feet. A single Mcf contains a heat content of approximately one million Btu.
- ➤ GCR Gas Cost Rate Adjustment that allows natural gas utilities to recover a portion of their cost of purchased gas, which may be billed or credited to the customer to properly account for the difference between projected and actual gas costs, as provided for by 66 Pa. C.S. § 1307(e) and 52 Pa. Code § 53.66.
- ➤ STAS State Tax Adjustment Surcharge Surcharge implemented under the State Tax Adjustment Procedure Order of the Commission dated March 10, 1970, as amended, which permits utilities to recover portions of the Corporate Net Income Tax, Gross Receipts Tax, and the Public Utility Realty Tax through a surcharge on rates charged to customers.
- ➤ MFC Merchant Function Charge Charge that reflects the cost of uncollectibles associated with a natural gas utility's natural gas costs. The MFC is a component of a utility's price to compare.
- ➤ **GPC** Gas Procurement Charge Charge that reflects a natural gas utility's natural gas procurement costs and removes those costs from the utility's base rates to be recovered through a separate charge on a revenue neutral basis. The GPC is a component of a utility's price to compare.
- ➤ **DSIC** Distribution System Improvement Charge Charge imposed by a utility to recover the reasonable and prudent costs incurred to repair, improve or replace eligible property that is part of the utility's distribution system.

### **Large Gas Utilities Monthly Bill Comparison**

## Large Gas Utilities Comparison - 1307(f) Companies\*

Rate Classification	Columbia Gas of PA Inc.	National Fuel Gas Dist. Co.	PECO Energy Co.	Peoples Gas Co. LLC	Peoples Natural Gas Co.	Peoples Nat. Gas Co Equitable	Philadelphia Gas Works	UGI Central Penn Gas Inc.	UGI Penn Natural Gas Inc.	UGI Utilities Inc Gas
Residential						·				
2 MCF (monthly bill)	\$39.13	\$28.27	\$26.47	\$38.20	\$31.97	\$30.32	\$43.44	\$37.86	\$29.66	\$31.38
Residential Heating										
15 MCF (monthly bill)	\$184.63	\$123.96	\$122.69	\$188.35	\$144.22	\$140.93	\$228.62	\$183.36	\$138.66	\$158.72
Small Commercial			<u> </u>							
150 MCF/year (monthly bill)	\$129.66	\$110.33	\$122.85	\$149.53	\$104.49	\$109.15	\$177.11	\$133.52	\$114.77	\$141.88
Medium Commercial										
500 MCF/year (monthly bill)	\$382.65	\$303.22	\$343.27	\$448.00	\$323.98	\$334.57	\$531.00	\$369.86	\$305.37	\$435.48
Large Commercial		<u> </u>	<u> </u>	<u> </u>						
9000 MCF/year (monthly bill)	\$5,327.73	\$4,804.75	\$5,072.89	\$6,938.92	\$5,276.25	\$5,624.18	\$9,125.58	\$6,109.62	\$4,934.25	
Industrial										
> 9000 MCF/year (monthly bill)	\$6,844.40	\$4,656.48	\$5,662.80	\$6,939.82	\$4,754.42	\$5,624.88	\$9,072.83			

<sup>\*</sup>Gas companies with annual revenues greater than \$40 million that are subject to rate filings under Section 1307(f) of the Public Utility Code, 66 Pa. C.S. § 1307(f).

### **Small Gas Utilities Monthly Bill Comparison**

## **Small Gas Utilities Comparison - GCR Companies\***

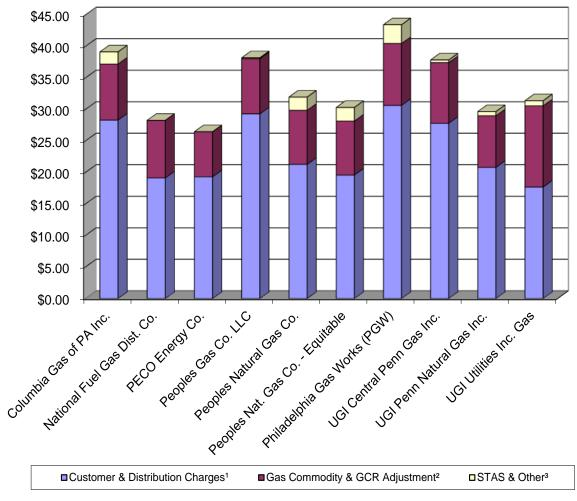
	Andreassi Gas Co.	Chartiers Natural Gas	C E Dunmire Gas Co.	Herman Oil & Gas Co. Inc.	Kaib & Kaib LLC	Larkin Oil & Gas Co.	Leather- stocking
Rate Classification	0.000	Co. Inc.		0.00 0010.		G. 04.0 00.	Gas Co. LLC
Residential							
2 MCF (monthly bill)	\$37.74	\$34.61	\$25.00	\$51.98	\$16.50	\$13.02	\$44.47
Residential Heating							
15 MCF (monthly bill)	\$166.10	\$181.53	\$129.00	\$302.16	\$88.00	\$69.44	\$203.56
Small Commercial							
150 MCF/year (monthly bill)	\$158.81	\$162.83	\$143.00	\$254.05	\$74.25		\$172.97
Medium Commercial							
500 MCF/year (monthly bill)	\$421.88	\$507.74	\$434.67	\$815.34	\$234.67		\$529.89
Large Commercial							
9000 MCF/year (monthly bill)		\$8,884.35		\$8,834.65			\$8,727.98
Industrial							
> 9000 MCF/year (monthly bill)							\$9,272.98

	North East	Pike County	Pine-Roe	Riemer	SAR	Sigel Gas	Valley	Wally
Rate Classification	Heat & Light Co.	Light & Power Co.	Natural Gas Co. Inc.	Natural Gas LLC	Gas Co.	Co.	Energy Inc.	Gas Co.
Residential								
2 MCF (monthly bill)	\$26.45	\$28.15	\$6.62	\$32.46	\$24.00	\$29.98	\$23.67	\$30.16
Residential Heating								
15 MCF (monthly bill)	\$143.13	\$162.44	\$68.00	\$175.25	\$173.50	\$146.84	\$109.79	\$161.21
Small Commercial								
150 MCF/year (monthly bill)	\$133.66	\$137.77		\$163.28	\$144.75	\$124.36	\$93.84	\$136.01
Medium Commercial								
500 MCF/year (monthly bill)	\$416.17	\$419.23		\$483.63		\$386.54	\$271.11	\$430.02
Large Commercial								
9000 MCF/year (monthly bill)	\$6,743.00	\$6,595.57		\$8,263.82		\$6,753.75	\$4,576.17	\$7,570.45
Industrial								
> 9000 MCF/year (monthly bill)	\$6,837.75	\$6,595.57				\$6,754.24	\$4,152.33	

<sup>\*</sup>Gas companies with annual revenues less than \$40 million that file annual GCR adjustments in accordance with 66 Pa. C.S. § 1307(e) and 52 Pa. Code § 53.66.

### **Large Gas Utilities Residential Monthly Bill Comparison**

### Large Gas Utilities (Revenue > \$40 Million): Residential 2 Mcf Total Monthly Bill Calculation as of Jan. 31, 2018

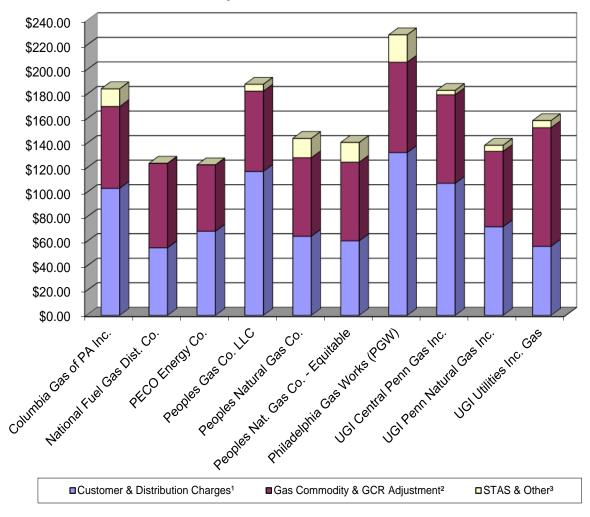


<sup>&</sup>lt;sup>1</sup>Also includes Demand Charges and DSIC.

<sup>&</sup>lt;sup>2</sup>Also includes Capacity Charges, GPC, and MFC.

<sup>&</sup>lt;sup>3</sup>Other charges may include any of the following: Universal Service Charges, Education Charges, or any other surcharge or rider unique to a specific utility. Please see a utility's individual chart for a breakdown of what charges can be found on its bill.

# Large Gas Utilities (Revenue > \$40 Million): Residential Heating 15 Mcf Total Monthly Bill Calculation as of Jan. 31, 2018



<sup>&</sup>lt;sup>1</sup>Also includes Demand Charges and DSIC.

<sup>&</sup>lt;sup>2</sup>Also includes Capacity Charges, GPC, and MFC.

<sup>&</sup>lt;sup>3</sup>Other charges may include any of the following: Universal Service Charges, Education Charges, or any other surcharge or rider unique to a specific utility. Please see a utility's individual chart for a breakdown of what charges can be found on its bill.

### Andreassi Gas Co.

Andreassi Gas Co. (Andreassi) provides natural gas service to the public in portions of Armstrong and Butler counties. The company currently provides service to approximately 350 residential customers and 20 commercial customers. Andreassi operates under Gas Tariff Pa. P.U.C. No. 2.

Utility: Andreassi Gas Co.

### Default Rate Schedule for Gas Service in the Commonwealth of Pennsylvania

### **Rates for Default Service**

Rate Classification	Customer Charge	Distribution Charge	Commodity Charge	GCR Adjustment	DSIC	MFC	Universal Service	STAS	TOTAL
Residential									
2 MCF (monthly bill)	\$18.00	\$9.97		\$9.77					\$37.74
Residential Heating									
15 MCF (monthly bill)	\$18.00	\$74.81		\$73.29					\$166.10
Small Commercial			<u> </u>						
150 MCF/year (monthly bill)	\$18.00	\$79.74		\$61.07					\$158.81
Medium Commercial									
500 MCF/year (monthly bill)	\$18.00	\$200.29		\$203.59					\$421.88
Large Commercial									
9000 MCF/year (monthly bill)									
Industrial > 9000 MCF/year									
(monthly bill)									

**Shopping Update:** As of March 2018, no NGSs were making offers to Andreassi's customers. As a small gas utility with under \$6 million in annual revenues, Andreassi is not subject to the provisions of the Natural Gas Choice and Competition Act outlined in Chapter 22 of the Public Utility Code; however, Andreassi may voluntarily petition the Commission to be an active participant under the Act if it so chooses. As it becomes available, shopping information, including Andreassi's price to compare and competitive offers being made, may be viewed at <a href="www.PAGasSwitch.com">www.PAGasSwitch.com</a>.

### Chartiers Natural Gas Co. Inc.

Chartiers Natural Gas Co. Inc. (Chartiers) provides natural gas service to the public in Munntown, Nottingham and North Strabane townships, and in various isolated lease areas in Allegheny and Washington counties. Chartiers provides natural gas to approximately 260 residential customers and 10 commercial customers throughout the designated service territory. Chartiers operates under Gas Tariff Pa. P.U.C. No. 1.

**Utility:** Chartiers Natural Gas Co. Inc.

### Default Rate Schedule for Gas Service in the Commonwealth of Pennsylvania

### **Rates for Default Service**

Rate Classification	Customer Charge	Distribution Charge	Commodity Charge	GCR Adjustment	DSIC	MFC	Universal Service	STAS	TOTAL
Residential									
2 MCF (monthly bill)	\$12.00		\$13.46	\$9.15					\$34.61
Residential Heating									
15 MCF (monthly bill)	\$12.00		\$100.92	\$68.61					\$181.53
Small Commercial									
150 MCF/year (monthly bill)	\$15.00		\$90.65	\$57.18					\$162.83
Medium Commercial									
500 MCF/year (monthly bill)	\$15.00		\$302.15	\$190.59					\$507.74
Large Commercial						<u> </u>	<u> </u>		
9000 MCF/year (monthly bill)	\$15.00		\$5,438.70	\$3,430.65					\$8,884.35
Industrial > 9000 MCF/year (monthly bill)									

**Shopping Update:** As of March 2018, no NGSs were making offers to Chartier's customers. As a small gas utility with under \$6 million in annual revenues, Chartiers is not subject to the provisions of the Natural Gas Choice and Competition Act outlined in Chapter 22 of the Public Utility Code; however, Chartiers may voluntarily petition the Commission to be an active participant under the Act if it so chooses. As it becomes available, shopping information, including Chartier's price to compare and competitive offers being made, may be viewed at <a href="https://www.PAGasSwitch.com">www.PAGasSwitch.com</a>.

### Columbia Gas of PA Inc.

Columbia Gas of PA Inc. (Columbia) provides gas service to the public in the following counties: Adams, Allegheny, Armstrong, Beaver, Bedford, Butler, Centre, Clarion, Elk, Fayette, Franklin, Fulton, Greene, Indiana, Jefferson, Lawrence, McKean, Mercer, Somerset, Venango, Warren, Washington, Westmoreland and York. Columbia provides service to about 389,000 residential customers, 37,100 commercial customers, and 270 industrial customers. Columbia operates under Gas Tariff Pa. P.U.C. No. 9 and is a subsidiary of NiSource Inc., which is based in Merrillville, Ind., and is one of the nation's largest natural gas distributors with about 4 million customers.

Utility: Columbia Gas of PA Inc.

Default Rate Schedule for Gas Service in the Commonwealth of Pennsylvania

### **Rates for Default Service**

Rate Classification	Customer Charge	Distribution Charge	Commodity Charge	GCR Adjustment	DSIC	MFC	Universal Service	STAS	TOTAL
Residential			_						
2 MCF (monthly bill)	\$16.75	\$11.57	\$8.91	(\$0.11)		\$0.09	\$1.92		\$39.13
Residential Heating									
15 MCF (monthly bill)	\$16.75	\$86.80	\$66.79	(\$0.82)		\$0.70	\$14.41		\$184.63
Small Commercial									
150 MCF/year (monthly bill)	\$21.25	\$53.43	\$55.53	(\$0.69)		\$0.14			\$129.66
Medium Commercial									
500 MCF/year (monthly bill)	\$21.25	\$178.11	\$185.10	(\$2.29)		\$0.48			\$382.65
Large Commercial									
9000 MCF/year (monthly bill)	\$229.75	\$1,808.10	\$3,331.06	(\$41.18)					\$5,327.73
Industrial*									
> 9000 MCF/year (monthly bill)	\$757.34	\$2,066.09	\$4,071.30	(\$50.33)					\$6,844.40

Notes: \*Industrial > 9,000 Mcf/year was calculated using 11,000 Mcf/year.

**Shopping Update:** As of March 2018, 38 NGS offers were being made to Columbia's customers. Furthermore, 83,233 customers (19.4 percent of customers; 47.1 percent of load) were using a competitive supplier. Information, including Columbia's price to compare and competitive offers, is available at <a href="https://www.PAGasSwitch.com">www.PAGasSwitch.com</a>.

### C.E. Dunmire Gas Co.

C.E. Dunmire Gas Co. (Dunmire) furnishes gas service to roughly 60 residential customers and five commercial customers in portions of North Buffalo, East Franklin and Washington townships in Armstrong County. Dunmire operates under Gas Tariff Pa. P.U.C. No. 1.

Utility: C.E. Dunmire Gas Co.

### Default Rate Schedule for Gas Service in the Commonwealth of Pennsylvania

### **Rates for Default Service**

Rate Classification	Customer Charge	Distribution Charge	Commodity Charge	GCR Adjustment	DSIC	MFC	Universal Service Charge	STAS	TOTAL
Residential									
2 MCF (monthly bill)	\$9.00		\$16.00						\$25.00
Residential Heating									
15 MCF (monthly bill)	\$9.00		\$120.00						\$129.00
Small Commercial									
150 MCF/year (monthly bill)	\$18.00		\$125.00						\$143.00
Medium Commercial									
500 MCF/year (monthly bill)	\$18.00		\$416.67						\$434.67
Large Commercial						<u> </u>			
9000 MCF/year (monthly bill)									
Industrial		<u> </u>				<u> </u>	1 1		
Industrial > 9000 MCF/year (monthly bill)									

**Shopping Update:** As of March 2018, no NGSs were making offers to Dunmire's customers. As a small gas utility with under \$6 million in annual revenues, Dunmire is not subject to the provisions of the Natural Gas Choice and Competition Act outlined in Chapter 22 of the Public Utility Code; however, Dunmire may voluntarily petition the Commission to be an active participant under the Act if it so chooses. As it becomes available, shopping information, including Dunmire's price to compare and competitive offers being made, may be viewed at <a href="https://www.PAGasSwitch.com">www.PAGasSwitch.com</a>.

29

### Herman Oil & Gas Co. Inc.

Herman Oil and Gas Co. Inc. (Herman) provides for the distribution of gas to customers in a portion of Summit, Clearfield and Winfield townships in Butler County. Herman serves roughly 450 residential customers and one commercial customer and operates under Gas Tariff Pa. P.U.C. No. 4.

Utility: Herman Oil & Gas Co. Inc.

### Default Rate Schedule for Gas Service in the Commonwealth of Pennsylvania

#### **Rates for Default Service**

Rate Classification	Customer Charge	Distribution Charge	Commodity Charge	GCR Adjustment	DSIC	MFC	Universal Service	STAS	TOTAL
Residential									
2 MCF (monthly bill)	\$13.50	\$26.03		\$12.45					\$51.98
Residential Heating			!						
15 MCF (monthly bill)	\$13.50	\$195.24		\$93.42					\$302.16
Small Commercial									
150 MCF/year (monthly bill)	\$13.50	\$162.70		\$77.85					\$254.05
Medium Commercial									
500 MCF/year (monthly bill)	\$13.50	\$542.34		\$259.50					\$815.34
Large Commercial*			I						
9000 MCF/year (monthly bill)	\$175.00	\$3,988.58		\$4,671.07					\$8,834.65
Industrial > 9000 MCF/year (monthly bill)									

Notes: \*Herman Oil & Gas's Rate GS/GST is the applicable rate for Large Commercial, for which the annual minimum usage is 2,500 Mcf.

**Shopping Update:** As of March 2018, no NGSs were making offers to Herman's customers. As a small gas utility with under \$6 million in annual revenues, Herman is not subject to the provisions of the Natural Gas Choice and Competition Act outlined in Chapter 22 of the Public Utility Code; however, Herman may voluntarily petition the Commission to be an active participant under the Act if it so chooses. As it becomes available, shopping information, including Herman's price to compare and competitive offers being made, may be viewed at <a href="https://www.PAGasSwitch.com">www.PAGasSwitch.com</a>.

### Kaib & Kaib LLC

Kaib & Kaib LLC (Kaib) provides natural gas service to the public in the Borough of Hazen and the Township of Warsaw in Jefferson County. Kaib provides gas service to 44 residential customers and two commercial customers, while operating under Gas Tariff Pa. P.U.C. No. 1.

Utility: Kaib & Kaib LLC

### Default Rate Schedule for Gas Service in the Commonwealth of Pennsylvania

### **Rates for Default Service**

Customer Charge	Distribution Charge	Commodity Charge	GCR Adjustment	DSIC	MFC	Universal Service Charge	STAS	TOTAL
\$5.50		\$11.00						\$16.50
\$5.50		\$82.50						\$88.00
		!						
\$5.50		\$68.75						\$74.25
\$5.50		\$229.17						\$234.67
					<u> </u>	<u> </u>		<u> </u>
	\$5.50 \$5.50 \$5.50	\$5.50 \$5.50 \$5.50	Charge         Charge         Charge           \$5.50         \$11.00           \$5.50         \$82.50           \$5.50         \$68.75	Charge         Charge         Charge         Adjustment           \$5.50         \$11.00           \$5.50         \$82.50           \$5.50         \$68.75	Charge         Charge         Adjustment         DSIC           \$5.50         \$11.00           \$5.50         \$82.50           \$5.50         \$68.75	Charge         Charge         Charge         Adjustment         DSIC         MFC           \$5.50         \$11.00         \$5.50         \$5.50         \$82.50           \$5.50         \$68.75         \$68.75         \$68.75	Charge         Charge         Adjustment         DSIC         MFC         Service Charge           \$5.50         \$11.00         \$5.50         \$82.50         \$5.50         \$82.50         \$5.50         \$68.75 <td>Charge         Charge         Adjustment         DSIC         MFC         Service Charge         STAS           \$5.50         \$11.00         \$5.50         \$82.50         \$5.50         \$68.75</td>	Charge         Charge         Adjustment         DSIC         MFC         Service Charge         STAS           \$5.50         \$11.00         \$5.50         \$82.50         \$5.50         \$68.75

Notes: All customers pay \$5.50 per MCF plus a \$5.50 monthly service charge.

**Shopping Update:** As of March 2018, no NGSs were making offers to Kaib's customers. As a small gas utility with under \$6 million in annual revenues, Kaib is not subject to the provisions of the Natural Gas Choice and Competition Act outlined in Chapter 22 of the Public Utility Code; however, Kaib may voluntarily petition the Commission to be an active participant under the Act if it so chooses. As it becomes available, shopping information, including Kaib's price to compare and competitive offers being made, may be viewed at <a href="https://www.PAGasSwitch.com">www.PAGasSwitch.com</a>.

### Larkin Oil & Gas Co.

Larkin Oil and Gas Co. (Larkin) provides natural gas service in Perry Township, Clarion County and Madison Township, Armstrong County. Larkin's customer base consists of 36 residential customers. Larkin operates under Gas Tariff Pa. P.U.C. No. 2.

Utility: Larkin Oil & Gas Co.

### Default Rate Schedule for Gas Service in the Commonwealth of Pennsylvania

### **Rates for Default Service**

Customer Charge	Distribution Charge	Commodity Charge	GCR Adjustment	DSIC	MFC	Universal Service Charge	STAS	TOTAL
\$4.34		\$8.68						\$13.02
\$4.34		\$65.10						\$69.44
	Charge \$4.34	Charge Charge \$4.34	Charge Charge Charge \$4.34 \$8.68	Charge Charge Charge Adjustment \$4.34 \$8.68	Charge Charge Charge Adjustment DSIC \$4.34 \$8.68	Charge Charge Charge Adjustment DSIC MFC \$4.34 \$8.68	Charge Charge Charge Adjustment DSIC MFC Service Charge \$4.34 \$8.68	Charge Charge Adjustment DSIC MFC Service Charge STAS  \$4.34 \$8.68

**Shopping Update:** As of March 2018, no NGSs were making offers to Larkin's customers. As a small gas utility with under \$6 million in annual revenues, Larkin is not subject to the provisions of the Natural Gas Choice and Competition Act outlined in Chapter 22 of the Public Utility Code; however, Larkin may voluntarily petition the Commission to be an active participant under the Act if it so chooses. As it becomes available, shopping information, including Larkin's price to compare and competitive offers being made, may be viewed at <a href="www.PAGasSwitch.com">www.PAGasSwitch.com</a>.

### Leatherstocking Gas Co., LLC

Leatherstocking Gas Co. (Leatherstocking) currently provides service to approximately 270 residential customers and 85 commercial/industrial customers in Susquehanna County, Northeastern Pennsylvania. Leatherstocking operates under the terms of Gas Tariff Pa. P.U.C. No. 1.

Utility: Leatherstocking Gas Co., LLC

### Default Rate Schedule for Gas Service in the Commonwealth of Pennsylvania

### **Rates for Default Service**

Rate Classification	Customer Charge	Distribution Charge	Commodity Charge	GCR Adjustment	DSIC	MFC	CBOCF*	STAS	TOTAL
Residential									
2 MCF (monthly bill)	\$20.00	\$13.00	\$5.47				\$6.00		\$44.47
Residential Heating									
15 MCF (monthly bill)	\$20.00	\$97.50	\$41.06				\$45.00		\$203.56
Small Commercial									
150 MCF/year (monthly bill)	\$20.00	\$81.25	\$34.22				\$37.50		\$172.97
Medium Commercial									
500 MCF/year (monthly bill)	\$20.00	\$270.83	\$114.05				\$125.00		\$529.89
Large Commercial									
9000 MCF/year (monthly bill)	\$300.00	\$4,125.00	\$2,052.98				\$2,250.00		\$8,727.98
Industrial									
> 9000 MCF/year (monthly bill)	\$1,220.00	\$3,750.00	\$2,052.98				\$2,250.00		\$9,272.98

Notes: \*Construction Build-Out CIAC Fee is \$3.00/Mcf, regardless of class, for a period of 10 years.

**Shopping Update:** As of March 2018, no NGSs were making offers to Leatherstocking's customers. As a small gas utility with under \$6 million in annual revenues, Leatherstocking is not subject to the provisions of the Natural Gas Choice and Competition Act outlined in Chapter 22 of the Public Utility Code; however, Leatherstocking may voluntarily petition the Commission to be an active participant under the Act if it so chooses. As it becomes available, shopping information, including Leatherstocking's price to compare and competitive offers being made, may be viewed at www.PAGasSwitch.com.

### **National Fuel Gas Distribution Corp.**

National Fuel Gas Distribution Corp. (NFG) furnishes natural gas service to the public in portions of Armstrong, Butler, Cameron, Clarion, Clearfield, Crawford, Elk, Erie, Forest, Jefferson, McKean, Mercer, Potter, Venango and Warren counties. NFG currently serves about 198,000 residential customers, 16,000 commercial customers and 590 industrial customers. NFG operates under Gas Tariff Pa. P.U.C. No. 9.

Utility: National Fuel Gas Distribution Corp.

### Default Rate Schedule for Gas Service in the Commonwealth of Pennsylvania

### **Rates for Default Service**

Rate Classification	Customer Charge	Distribution Charge	Commodity Charge	GCR Adjustment	GPC	MFC	Universal Service	STAS	TOTAL
Residential									
2 MCF (monthly bill)	\$12.00	\$7.13	\$8.43	\$0.35	\$0.21	\$0.20	\$0.05	(\$0.10)	\$28.27
Residential Heating									
15 MCF (monthly bill)	\$12.00	\$43.14	\$63.21	\$2.61	\$1.58	\$1.47	\$0.39	(\$0.44)	\$123.96
Small Commercial									
150 MCF/year (monthly bill)	\$19.89	\$34.54	\$52.67	\$2.18	\$1.31	\$0.13		(\$0.39)	\$110.33
Medium Commercial									
500 MCF/year (monthly bill)	\$27.53	\$89.12	\$175.59	\$7.25	\$4.38	\$0.42		(\$1.07)	\$303.22
Large Commercial									
9000 MCF/year (monthly bill)	\$121.01	\$1,323.44	\$3,160.43	\$130.50	\$78.75	\$7.50		(\$16.88)	\$4,804.75
Industrial									
> 9000 MCF/year (monthly bill)	\$201.91	\$1,093.74	\$3,160.43	\$130.50	\$78.75	\$7.50		(\$16.35)	\$4,656.48

**Shopping Update:** As of March 2018, 20 NGS offers were being made to NFG's customers. Furthermore, 30,855 customers (14.4 percent of customers; 50.5 percent of load) were using a competitive supplier. Information, including NFG's price to compare and competitive offers, is available at <a href="www.PAGasSwitch.com">www.PAGasSwitch.com</a>.

# North East Heat & Light Co.

North East Heat & Light Co. (North East) provides natural gas service in North East, Erie County. North East provides natural gas to approximately 2,630 residential customers, 300 commercial customers and 15 industrial customers. North East operates under Gas Tariff Pa. P.U.C. No. 12.

**Utility:** North East Heat & Light Co.

#### Default Rate Schedule for Gas Service in the Commonwealth of Pennsylvania

#### **Rates for Default Service**

Rate Classification	Customer Charge	Distribution Charge	Commodity Charge	GCR Adjustment	DSIC	MFC	Universal Service	STAS	TOTAL
Residential									
2 MCF (monthly bill)	\$8.50	\$2.96	\$6.68	\$8.32					\$26.45
Residential Heating									
15 MCF (monthly bill)	\$8.50	\$22.17	\$50.09	\$62.37					\$143.13
Small Commercial									
150 MCF/year (monthly bill)	\$22.00	\$17.94	\$41.74	\$51.98					\$133.66
Medium Commercial									
500 MCF/year (monthly bill)	\$44.00	\$59.79	\$139.13	\$173.25					\$416.17
Large Commercial									
9000 MCF/year (monthly bill)	\$44.00	\$1,076.25	\$2,504.25	\$3,118.50					\$6,743.00
Industrial									
> 9000 MCF/year (monthly bill)	\$117.00	\$1,098.00	\$2,504.25	\$3,118.50					\$6,837.75

**Shopping Update:** As of March 2018, no NGSs were making offers to North East's customers. As a small gas utility with under \$6 million in annual revenues, North East is not subject to the provisions of the Natural Gas Choice and Competition Act outlined in Chapter 22 of the Public Utility Code; however, North East may voluntarily petition the Commission to be an active participant under the Act if it so chooses. As it becomes available, shopping information, including North East's price to compare and competitive offers being made, may be viewed at <a href="https://www.PAGasSwitch.com">www.PAGasSwitch.com</a>.

### PECO Energy Co.

PECO Energy Co. (PECO), a subsidiary of the Exelon Corporation (Exelon), is Pennsylvania's largest natural gas utility, serving approximately 473,000 residential, 44,000 small commercial and industrial, and 400 large commercial and industrial customers. PECO's service territory consists of parts of Bucks, Chester, Delaware and Montgomery counties in Southeastern Pennsylvania. PECO operates under the terms of Gas Tariff Pa. P.U.C. No. 3. PECO also provides electric service to more than 1.6 million customers in the Philadelphia area. Exelon, headquartered in Chicago, is one of the nation's largest power producers, which, through its six utility operating companies, provides electric and natural gas service to roughly ten million customers in Illinois, Maryland, Washington D.C., Delaware, New Jersey and Pennsylvania.

Utility: PECO Energy Co.

#### Default Rate Schedule for Gas Service in the Commonwealth of Pennsylvania

#### **Rates for Default Service**

Rate Classification	Customer Charge	Distribution Charge	Commodity Charge	GPC	MFC	TARC*	Universal Service	STAS	TOTAL
Residential									
2 MCF (monthly bill)	\$11.75	\$7.57	\$7.85	\$0.08	\$0.08	(\$0.27)	(\$0.44)	(\$0.15)	\$26.47
Residential Heating									
15 MCF (monthly bill)	\$11.75	\$56.80	\$58.89	\$0.60	\$0.62	(\$1.99)	(\$3.29)	(\$0.69)	\$122.69
Small Commercial								<u> </u>	
150 MCF/year (monthly bill)	\$28.55	\$46.65	\$49.07	\$0.50	\$0.14	(\$1.37)		(\$0.69)	\$122.85
Medium Commercial									
500 MCF/year (monthly bill)	\$28.55	\$155.50	\$163.58	\$1.67	\$0.48	(\$4.58)		(\$1.93)	\$343.27
Large Commercial									
9000 MCF/year (monthly bill)	\$28.55	\$2,172.20	\$2,944.35	\$30.08	\$8.63	(\$82.35)		(\$28.57)	\$5,072.89
Industrial									
> 9000 MCF/year (monthly bill)	\$260.00	\$2,632.01	\$2,944.35	\$30.08		(\$171.75)		(\$31.89)	\$5,662.80

Notes: \*Tax Accounting Repair Credit

**Shopping Update:** As of March 2018, 58 NGS offers were being made to PECO's customers. Furthermore, 84,565 customers (16.2 percent of customers; 39.3 percent of load) were using a competitive supplier. Information, including PECO's price to compare and competitive offers, is available at www.PAGasSwitch.com.

### Peoples Gas Co. LLC

Peoples Gas Co. LLC (Peoples Gas) f/k/a Peoples TWP LLC, formerly T.W. Phillips Gas & Oil Co., is based in Butler and serves approximately 57,000 residential, 4,300 commercial and 30 industrial customers. Peoples Gas' service territory consists of parts of Allegheny, Armstrong, Butler, Cambria, Clarion, Clearfield, Indiana, Jefferson and Westmoreland counties in Western Pennsylvania. Peoples Gas operates under Gas Tariff Pa. P.U.C. No. 8.

Utility: Peoples Gas Co. LLC

#### Default Rate Schedule for Gas Service in the Commonwealth of Pennsylvania

#### **Rates for Default Service**

Rate Classification	Customer Charge	Distribution Charge	Commodity Charge	GCR Adjustment	Capacity Charges*	ARC**	MFC	GPC	Universal Service	STAS	TOTAL
Residential											
2 MCF (monthly bill)	\$15.75	\$13.55	\$5.12	\$1.13	\$2.02	(\$1.24)	\$0.21	\$0.28	\$1.38	\$0.01	\$38.20
Residential Heating											
15 MCF (monthly bill)	\$15.75	\$101.61	\$38.38	\$8.47	\$15.18	(\$4.79)	\$1.28	\$2.10	\$10.33	\$0.04	\$188.35
Small Commercial											
150 MCF/year (monthly bill)	\$35.00	\$63.76	\$31.98	\$7.06	\$12.70	(\$3.01)	\$0.25	\$1.75		\$0.04	\$149.53
Medium Commercial											
500 MCF/year (monthly bill)	\$65.00	\$212.19	\$106.43	\$23.50	\$42.27	(\$8.08)	\$0.75	\$5.82		\$0.12	\$448.00
Large Commercial											
9000 MCF/year (monthly bill)	\$175.00	\$3,645.30	\$1,918.88	\$423.60	\$754.88	(\$85.90)		\$105.00		\$2.18	\$6,938.92
Industrial											
> 9000 MCF/year (monthly bill)	\$175.00	\$3,645.79	\$1,919.13	\$423.66	\$754.98	(\$85.91)		\$105.01		\$2.18	\$6,939.82

Notes: \*A charge Peoples Gas uses to recover the costs to reserve capacity on the interstate pipelines (i.e. upstream transportation charges used to deliver supply to the citygate).

**Shopping Update:** As of March 2018, no NGSs were making offers to Peoples Gas' residential customers. However, 333 commercial and industrial customers (58 percent of load) were using a competitive supplier. Information, including People Gas' price to compare and competitive offers, is available at <a href="www.PAGasSwitch.com">www.PAGasSwitch.com</a>.

<sup>\*\*</sup>Acquisition Rate Credit, established as part of the Base Rate Case settlement at Docket No. R-2013-2355886 to provide a \$10,000,000 credit

to ratepayers over a five year period pursuant to the settlement of the Company's acquisition proceeding at Docket No. A-2010-2210326.

### **Peoples Natural Gas Co. LLC**

Peoples Natural Gas Co. (Peoples Natural), formerly Dominion Peoples, serves approximately 335,000 residential, 27,700 commercial and 260 industrial customers. Peoples Natural's service territory consists of parts of the following counties in Southwestern Pennsylvania: Allegheny, Armstrong, Beaver, Blair, Butler, Cambria, Clarion, Fayette, Greene, Indiana, Lawrence, Mercer, Somerset, Venango, Washington and Westmoreland. Peoples Natural operates under Gas Tariff Pa. P.U.C. No. 45.

**Utility:** Peoples Natural Gas Co. LLC

#### Default Rate Schedule for Gas Service in the Commonwealth of Pennsylvania

#### **Rates for Default Service**

Rate Classification	Customer Charge	Distribution Charge	Commodity Charge	GCR Adjustment	Capacity Charges*	AVC**	DSIC	MFC	GPC	Universal Service	STAS	TOTAL
Residential												
2 MCF (monthly bill)	\$13.95	\$6.27	\$5.42	\$0.59	\$2.10	\$1.29	\$1.07	\$0.26	\$0.21	\$0.83	(\$0.03)	\$31.97
Residential Heating												
15 MCF (monthly bill)	\$13.95	\$47.00	\$40.67	\$4.41	\$15.77	\$9.65	\$3.52	\$1.63	\$1.58	\$6.24	(\$0.20)	\$144.22
Small Commercial												
150 MCF/year (monthly bill)	\$14.88	\$27.42	\$33.89	\$3.68	\$13.14	\$7.70	\$2.20	\$0.38	\$1.32		(\$0.12)	\$104.49
Medium Commercial												
500 MCF/year (monthly bill)	\$27.00	\$91.27	\$112.79	\$12.23	\$43.73	\$25.63	\$6.19	\$1.16	\$4.39		(\$0.39)	\$323.98
Large Commercial												
9000 MCF/year (monthly bill)	\$77.00	\$1,642.80	\$2,033.48	\$220.50	\$788.33	\$331.13	\$90.93	\$20.03	\$79.13		(\$7.05)	\$5,276.25
Industrial												
> 9000 MCF/year (monthly bill)	\$77.00	\$1,143.38	\$2,033.75	\$220.53	\$788.43	\$331.17	\$65.96	\$20.03	\$79.14		(\$4.95)	\$4,754.42

Notes: \*A charge Peoples uses to recover the costs to reserve capacity on the interstate pipelines (i.e. upstream transportation charges used to deliver supply to the citygate).

**Shopping Update:** As of March 2018, 18 NGS offers were being made to Peoples Natural's customers. Furthermore, 90,857 customers (25 percent of customers; 52 percent of load) were using a competitive supplier. Information, including Peoples Natural's price to compare and competitive offers, is available at <a href="www.PAGasSwitch.com">www.PAGasSwitch.com</a>.

<sup>\*\*</sup>Capacity charges related to transportation and storage service provided on the Allegheny Valley Connector (AVC) System.

# **Peoples Natural Gas Co. - Equitable Division**

Peoples Natural Gas Co. - Equitable Division (Equitable) provides gas service to the City of Pittsburgh, and various boroughs and townships in Allegheny, Armstrong, Butler, Clarion, Fayette, Greene, Indiana, Jefferson, Washington and Westmoreland counties in Western Pennsylvania. Equitable operates under Gas Tariff Pa. P.U.C. No. 46, and serves approximately 244,000 residential customers, 21,000 commercial customers and 150 industrial customers.

# **Utility:** Peoples Natural Gas Co. - Equitable Division

#### Default Rate Schedule for Gas Service in the Commonwealth of Pennsylvania

#### **Rates for Default Service**

Rate Classification	Customer Charge	Distribution Charge	Commodity Charge	GCR Adjustment	Capacity Charges*	AVC**	MFC	GPC	Universal Service	STAS	TOTAL
Residential											
2 MCF (monthly bill)	\$13.25	\$6.34	\$5.42	\$0.59	\$2.10	\$1.29	\$0.26	\$0.21	\$0.92	(\$0.07)	\$30.32
Residential Heating											
15 MCF (monthly bill)	\$13.25	\$47.53	\$40.67	\$4.41	\$15.77	\$9.65	\$1.63	\$1.58	\$6.93	(\$0.50)	\$140.93
Small Commercial									<u> </u>		
150 MCF/year (monthly bill)	\$17.00	\$32.39	\$33.89	\$3.68	\$13.14	\$7.70	\$0.38	\$1.32		(\$0.34)	\$109.15
Medium Commercial											
500 MCF/year (monthly bill)	\$28.00	\$107.79	\$112.79	\$12.23	\$43.73	\$25.63	\$1.16	\$4.39		(\$1.13)	\$334.57
Large Commercial											
9000 MCF/year (monthly bill)	\$300.00	\$1,871.25	\$2,033.48	\$220.50	\$788.33	\$331.13	\$20.03	\$79.13		(\$19.65)	\$5,624.18
Industrial										I	
> 9000 MCF/year (monthly bill)	\$300.00	\$1,871.50	\$2,033.75	\$220.53	\$788.43	\$331.17	\$20.03	\$79.14		(\$19.65)	\$5,624.88

Notes: \*A charge Equitable uses to recover the costs to reserve capacity on the interstate pipelines (i.e. upstream transportation charges used to deliver supply to the citygate).

**Shopping Update:** As of March 2018, seven NGS offers were being made to Equitable's customers. Furthermore, 24,642 customers (9 percent of customers; 43 percent of load) were using a competitive supplier. Information, including Equitable's price to compare and competitive offers, is available at <a href="https://www.PAGasSwitch.com">www.PAGasSwitch.com</a>.

<sup>\*\*</sup>Capacity charges related to transportation and storage service provided on the Allegheny Valley Connector (AVC) System.

# **Philadelphia Gas Works**

Philadelphia Gas Works (PGW) serves approximately 478,000 residential, 24,700 commercial and 4,800 industrial customers within the City of Philadelphia. PGW is the largest municipally owned gas utility in the nation, maintaining a distribution system consisting of over 6,000 miles of gas mains and service pipes. PGW operates under Gas Tariff Pa. P.U.C. No. 2. On November 8, 2017, the Commission approved a settlement allowing for a \$42 million (6.8 percent) base rate increase for PGW.

**Utility:** Philadelphia Gas Works

### Default Rate Schedule for Gas Service in the Commonwealth of Pennsylvania

#### **Rates for Default Service**

Rate Classification	Customer Charge	Distribution Charge	Commodity Charge	GCR Adjustment	DSIC	MFC	Universal Service	STAS	TOTAL
Residential									
2 MCF (monthly bill)	\$13.75	\$14.21	\$9.54	(\$0.07)	\$2.69	\$0.35	\$2.97		\$43.44
Residential Heating									
15 MCF (monthly bill)	\$13.75	\$106.58	\$71.52	(\$0.55)	\$12.41	\$2.65	\$22.27		\$228.62
Small Commercial									
150 MCF/year (monthly bill)	\$23.40	\$66.23	\$59.60	(\$0.46)	\$9.41	\$0.36	\$18.56		\$177.11
Medium Commercial									
500 MCF/year (monthly bill)	\$23.40	\$220.77	\$198.66	(\$1.53)	\$26.62	\$1.21	\$61.85		\$531.00
Large Commercial									
9000 MCF/year (monthly bill)	\$23.40	\$3,973.88	\$3,575.93	(\$27.45)	\$444.63	\$21.83	\$1,113.38		\$9,125.58
Industrial									
> 9000 MCF/year (monthly bill)	\$70.00	\$3,886.20	\$3,575.93	(\$27.45)	\$441.05	\$13.73	\$1,113.38		\$9,072.83

**Shopping Update:** As of March 2018, seven NGS offers were being made to PGW's customers. Furthermore, 5,425 customers (1.1 percent of customers; 28.6 percent of load) were using a competitive supplier. Information, including PGW's price to compare and competitive offers, is available at <a href="https://www.PAGasSwitch.com">www.PAGasSwitch.com</a>.

# Pike County Light & Power Co.

Pike County Light & Power Co. (Pike), a subsidiary of Corning Natural Gas Holding Corporation (Corning), serves approximately 1,100 residential customers and 90 commercial customers. Pike's service territory consists of Westfall Township and Matamoras Borough, in Pike County, Northeastern Pennsylvania. Pike operates under the terms of Gas Tariff Pa. P.U.C. No. 6. Corning owns and operates nearly 450 miles of mains that deliver natural gas to more than 15,000 customers over 700 square miles across the central and southern New York. Pike also provides electric distribution service to the public in Westfall, Milford and Dingman townships, as well as Matamoras and Milford boroughs in Pike County.

Utility: Pike County Light & Power Co.

#### Default Rate Schedule for Gas Service in the Commonwealth of Pennsylvania

#### Rates for Default Service

Rate Classification	Customer Charge	Distribution Charge	Commodity Charge	GCR Adjustment	DSIC	MFC	Universal Service	STAS	TOTAL
Residential	-								
2 MCF (monthly bill)	\$7.50		\$9.33	\$11.34				(\$0.02)	\$28.15
Residential Heating									
15 MCF (monthly bill)	\$7.50		\$69.95	\$85.07				(\$0.08)	\$162.44
Small Commercial									
150 MCF/year (monthly bill)	\$9.40		\$57.54	\$70.90				(\$0.07)	\$137.77
Medium Commercial									
500 MCF/year (monthly bill)	\$9.40		\$173.69	\$236.32				(\$0.18)	\$419.23
Large Commercial									
9000 MCF/year (monthly bill)	\$9.40		\$2,334.81	\$4,253.70				(\$2.34)	\$6,595.57
Industrial									
> 9000 MCF/year (monthly bill)	\$9.40		\$2,334.81	\$4,253.70				(\$2.34)	\$6,595.57
	-								

**Shopping Update:** As of March 2018, no NGSs were making offers to Pike's customers. As a small gas utility with under \$6 million in annual revenues, Pike is not subject to the provisions of the Natural Gas Choice and Competition Act outlined in Chapter 22 of the Public Utility Code; however, Pike may voluntarily petition the Commission to be an active participant under the Act if it so chooses. As it becomes available, shopping information, including Pike's price to compare and competitive offers being made, may be viewed at <a href="https://www.PAGasSwitch.com">www.PAGasSwitch.com</a>.

#### Pine-Roe Natural Gas Co. Inc.

Pine-Roe Natural Gas Co. Inc. (Pine-Roe) serves customers in the townships of Beaver, Clarion, Monroe and Piney in Clarion County, Western Pennsylvania. Pine-Roe serves approximately 170 residential customers and operates under Gas Tariff Pa. P.U.C. No. 1.

# **Utility:** Pine Roe Natural Gas Co. Inc.

#### Default Rate Schedule for Gas Service in the Commonwealth of Pennsylvania

#### Rates for Default Service

Rate Classification	Customer Charge	Distribution Charge	Commodity Charge	GCR Adjustment	DSIC	MFC	Universal Service	STAS	TOTAL
Residential									
2 MCF (monthly bill)			\$6.62						\$6.62
Residential Heating									
15 MCF (monthly bill)		\$11.07	\$6.62	\$50.31					\$68.00
Small Commercial 150 MCF/year (monthly bill)									
Medium Commercial 500 MCF/year (monthly bill)									
Large Commercial 9000 MCF/year (monthly bill)									
Industrial > 9000 MCF/year (monthly bill)									

Notes: Pine-Roe charges a flat rate of \$6.62 for the first 2 Mcf, and then a delivery charge of \$.85 per Mcf and a GCR of \$3.87 per Mcf for each additional Mcf.

**Shopping Update:** As of March 2018, no NGSs were making offers to Pine-Roe's customers. As a small gas utility with under \$6 million in annual revenues, Pine-Roe is not subject to the provisions of the Natural Gas Choice and Competition Act outlined in Chapter 22 of the Public Utility Code; however, Pine-Roe may voluntarily petition the Commission to be an active participant under the Act if it so chooses. As it becomes available, shopping information, including Pine-Roe's price to compare and competitive offers being made, may be viewed at <a href="https://www.PAGasSwitch.com">www.PAGasSwitch.com</a>.

#### **Riemer Natural Gas LLC**

Riemer Natural Gas LLC (Riemer) f/k/a Herman Riemer Gas Co. provides natural gas service in Buffalo, Clinton and Jefferson townships, Butler County. Riemer provides service to approximately 600 residential customers and 50 commercial customers. Riemer operates under Gas Tariff Pa. P.U.C. No. 2.

**Utility:** Riemer Natural Gas LLC

#### Default Rate Schedule for Gas Service in the Commonwealth of Pennsylvania

#### **Rates for Default Service**

Rate Classification	Customer Charge	Distribution Charge	Commodity Charge	GCR Adjustment	DSIC	MFC	Universal Service	STAS	TOTAL
Residential									
2 MCF (monthly bill)	\$10.50	\$11.90		\$10.06					\$32.46
Residential Heating									
15 MCF (monthly bill)	\$10.50	\$89.29		\$75.46					\$175.25
Small Commercial									
150 MCF/year (monthly bill)	\$26.00	\$74.40		\$62.88					\$163.28
Medium Commercial									
500 MCF/year (monthly bill)	\$26.00	\$248.02		\$209.61					\$483.63
Large Commercial									
9000 MCF/year (monthly bill)	\$26.00	\$4,464.52		\$3,773.30					\$8,263.82
Industrial > 9000 MCF/year (monthly bill)									

**Shopping Update:** As of March 2018, no NGSs were making offers to Riemer's customers. As a small gas utility with under \$6 million in annual revenues, Riemer is not subject to the provisions of the Natural Gas Choice and Competition Act outlined in Chapter 22 of the Public Utility Code; however, Riemer may voluntarily petition the Commission to be an active participant under the Act if it so chooses. As it becomes available, shopping information, including Riemer's price to compare and competitive offers being made, may be viewed at <a href="https://www.PAGasSwitch.com">www.PAGasSwitch.com</a>.

### SAR Gas Co.

SAR Gas Co. (SAR), operating under Gas Tariff Pa. P.U.C. No. 1, furnishes natural gas service to the public in Rockland Township, Venango County. SAR serves approximately 190 residential customers and three commercial customers.

Utility: SAR Gas Co.

#### Default Rate Schedule for Gas Service in the Commonwealth of Pennsylvania

#### **Rates for Default Service**

Rate Classification	Customer Charge	Distribution Charge	Commodity Charge	GCR Adjustment	DSIC	MFC	Universal Service Charge	STAS	TOTAL
Residential									
2 MCF (monthly bill)			\$24.00						\$24.00
Residential Heating									
15 MCF (monthly bill)			\$173.50						\$173.50
Small Commercial									
150 MCF/year (monthly bill)			\$144.75						\$144.75
Medium Commercial									
500 MCF/year (monthly bill)									
Large Commercial									
9000 MCF/year (monthly bill)									
Industrial									
> 9000 MCF/year (monthly bill)									

Notes: SAR Gas charges \$12.50 for the first mcf and \$11.50 for each subsequent mcf.

**Shopping Update:** As of March 2018, no NGSs were making offers to SAR's customers. As a small gas utility with under \$6 million in annual revenues, SAR is not subject to the provisions of the Natural Gas Choice and Competition Act outlined in Chapter 22 of the Public Utility Code; however, SAR may voluntarily petition the Commission to be an active participant under the Act if it so chooses. As it becomes available, shopping information, including SAR's price to compare and competitive offers being made, may be viewed at <a href="https://www.PAGasSwitch.com">www.PAGasSwitch.com</a>.

## Sigel Gas Co.

Sigel Gas Co. (Sigel), based in New Bethlehem, Clarion County, serves approximately 200 residential and 20 commercial customers. Sigel's service territory is comprised of Barnett, Clover, Elder, Rose and Union townships in Jefferson County, Western Pennsylvania. Sigel operates under Gas Tariff Pa. P.U.C. No. 3.

**Utility:** Sigel Gas Co.

#### Default Rate Schedule for Gas Service in the Commonwealth of Pennsylvania

#### **Rates for Default Service**

Rate Classification	Customer Charge	Distribution Charge	Commodity Charge	GCR Adjustment	DSIC	MFC	Universal Service	STAS	TOTAL
Residential									
2 MCF (monthly bill)	\$12.00	\$7.00		\$10.98					\$29.98
Residential Heating									
15 MCF (monthly bill)	\$12.00	\$52.50		\$82.34					\$146.84
Small Commercial									
150 MCF/year (monthly bill)	\$12.00	\$43.75		\$68.61					\$124.36
Medium Commercial									
500 MCF/year (monthly bill)	\$12.00	\$145.83		\$228.71					\$386.54
Large Commercial									
9000 MCF/year (monthly bill)	\$12.00	\$2,625.00		\$4,116.75					\$6,753.75
Industrial									
> 9000 MCF/year (monthly bill)	\$12.00	\$2,625.03		\$4,117.21					\$6,754.24

**Shopping Update:** As of March 2018, no NGSs were making offers to Sigel's customers. As a small gas utility with under \$6 million in annual revenues, Sigel is not subject to the provisions of the Natural Gas Choice and Competition Act outlined in Chapter 22 of the Public Utility Code; however, Sigel may voluntarily petition the Commission to be an active participant under the Act if it so chooses. As it becomes available, shopping information, including Sigel's price to compare and competitive offers being made, may be viewed at www.PAGasSwitch.com.

### **UGI Central Penn Gas Inc.**

UGI Central Penn Gas Inc. (UGI Central), a subsidiary of UGI Utilities Inc., distributes gas in 36 counties throughout the Commonwealth of Pennsylvania, and operates under Gas Tariff Pa. P.U.C. No. 4. UGI Central serves approximately 71,000 residential, 10,900 commercial and 300 industrial customers throughout the state.

Utility: UGI Central Penn Gas Inc.

### Default Rate Schedule for Gas Service in the Commonwealth of Pennsylvania

### **Rates for Default Service**

Rate Classification	Customer Charge	Distribution Charge	Commodity Charge	GCR Adjustment	DSIC	GPC	MFC	Universal Service	STAS	TOTAL
Residential										
2 MCF (monthly bill)	\$14.60	\$11.50		\$9.33	\$1.71	\$0.08	\$0.21	\$0.55	(\$0.12)	\$37.86
Residential Heating										
15 MCF (monthly bill)	\$14.60	\$86.28		\$69.99	\$6.80	\$0.60	\$1.58	\$4.09	(\$0.59)	\$183.36
Small Commercial										
150 MCF/year (monthly bill)	\$30.40	\$40.12		\$58.33	\$4.52	\$0.50	\$0.08		(\$0.43)	\$133.52
Medium Commercial										
500 MCF/year (monthly bill)	\$30.40	\$133.74		\$194.43	\$10.55	\$1.67	\$0.27		(\$1.19)	\$369.86
Large Commercial										
9000 MCF/year (monthly bill)	\$30.40	\$2,407.28		\$3,499.65	\$157.01	\$30.00	\$4.90		(\$19.61)	\$6,109.62
Industrial										
> 9000 MCF/year (monthly bill)										

**Shopping Update:** As of March 2018, nine NGS offers were being made to UGI Central's customers. Furthermore, 5,248 customers (6.3 percent of customers; 59.5 percent of load) were using a competitive supplier. Information, including UGI Central's price to compare and competitive offers, is available at <a href="www.PAGasSwitch.com">www.PAGasSwitch.com</a>.

#### **UGI Penn Natural Gas Inc.**

UGI Penn Natural Gas Inc. (UGI Penn), a subsidiary of UGI Utilities Inc., is headquartered in Wilkes-Barre, Luzerne County. UGI Penn serves approximately 153,000 residential, 16,700 commercial and 220 industrial customers. UGI Penn's service territory consists of parts of Clinton, Columbia, Lackawanna, Luzerne, Lycoming, Montour, Northumberland, Pike, Snyder, Susquehanna, Union, Wayne and Wyoming counties in Northeastern Pennsylvania. UGI Penn operates under Gas Tariff Pa. P.U.C. No. 9. On Aug. 31, 2017, the Commission approved a settlement allowing for a \$11.25 million (5.4 percent) base rate increase for UGI Penn.

**Utility: UGI Penn Natural Gas Inc.** 

### Default Rate Schedule for Gas Service in the Commonwealth of Pennsylvania

#### **Rates for Default Service**

Rate Classification	Customer Charge	Distribution Charge	GCR Adjustment	DSIC	MFC	GPC	EEC*	Universal Service	STAS	TOTAL
Residential										
2 MCF (monthly bill)	\$13.25	\$8.15	\$7.96	(\$0.59)	\$0.15	\$0.08	\$0.15	\$0.51		\$29.66
Residential Heating										
15 MCF (monthly bill)	\$13.25	\$61.16	\$59.72	(\$2.14)	\$1.09	\$0.63	\$1.14	\$3.81		\$138.66
Small Commercial										
150 MCF/year (monthly bill)	\$34.00	\$31.71	\$49.77	(\$1.78)	\$0.12	\$0.53	\$0.42			\$114.77
Medium Commercial										
500 MCF/year (monthly bill)	\$34.00	\$105.70	\$165.90	(\$3.80)	\$0.41	\$1.75	\$1.41			\$305.37
Large Commercial										
9000 MCF/year (monthly bill)	\$34.00	\$1,902.60	\$2,986.20	(\$52.95)	\$7.47	\$31.50	\$25.43			\$4,934.25
Industrial > 9000 MCF/year (monthly bill)										

Notes: \*Energy Efficiency and Conservation Rider

**Shopping Update:** As of March 2018, 14 NGS offers were being made to UGI Penn's customers. Furthermore, 10,983 customers (6.4 percent of customers; 80 percent of load) were using a competitive supplier. Information, including UGI Penn's price to compare and competitive offers, is available at <a href="www.PAGasSwitch.com">www.PAGasSwitch.com</a>.

#### **UGI Utilities Inc. - Gas Division**

UGI Utilities Inc. (UGI), a subsidiary of UGI Corp., serves approximately 347,000 residential, 38,300 commercial and 1,340 industrial customers. UGI's service territory consists of parts of Berks, Bucks, Carbon, Chester, Cumberland, Dauphin, Lancaster, Lebanon, Lehigh, Luzerne, Monroe, Montgomery, Northampton, Schuylkill and York counties in Eastern Pennsylvania. UGI operates under the terms of Gas Tariff Pa. P.U.C. No. 6. UGI also provides electric service to more than 60,000 customers in Pennsylvania. UGI Corp., with principal offices in King of Prussia, Montgomery County, provides electric, gas, propane gas and energy supply through its subsidiaries UGI Utilities Inc., AmeriGas Inc. and UGI Energy Services, LLC.

Utility: UGI Utilities Inc. - Gas Division

#### Default Rate Schedule for Gas Service in the Commonwealth of Pennsylvania

#### Rates for Default Service

Rate Classification	Customer Charge	Distribution Charge	Commodity Charge	GCR Adjustment	GPC	MFC	EEC**	Universal Service	STAS	TOTAL
Residential										
2 MCF (monthly bill)	\$11.75	\$5.94		\$12.43	\$0.18	\$0.27	\$0.33	\$0.36	\$0.11	\$31.38
Residential Heating										
15 MCF (monthly bill)	\$11.75	\$44.58		\$93.24	\$1.35	\$2.04	\$2.49	\$2.69	\$0.58	\$158.72
Small Commercial										
150 MCF/year (monthly bill)	\$16.00	\$46.08		\$77.70	\$1.13	\$0.28	\$0.17		\$0.52	\$141.88
Medium Commercial										
500 MCF/year (monthly bill)	\$16.00	\$153.61		\$259.00	\$3.75	\$0.93	\$0.58		\$1.60	\$435.48
Large Commercial* 9000 MCF/year (monthly bill)										
Industrial* > 9000 MCF/year (monthly bill)										

\*Consistent with UGI's Restructuring Filing at R-00994786 in accordance with the Natural Gas Choice and Competition Act, UGI does not maintain an obligation to provide default service for customers having annual use of 4,000 Mcf or greater. Service to new customers under, or transfers of existing customers or customer loads to, default (Rate N) retail service provided by UGI where annual use is projected to be 4,000 Mcf or greater, is permitted only as determined by the Company, subject to reasonable limitations. Accordingly, as availability is determined on a case-by-case basis, UGI has not provided bill information for default service where usage exceeds 4,000 Mcf annually.

\*\*Energy Efficiency and Conservation Rider

**Shopping Update:** As of March 2018, 37 NGS offers were being made to UGI's customers. Furthermore, 74,051 customers (18.8 percent of customers; 69.7 percent of load) were using a competitive supplier. Information, including UGI's price to compare and competitive offers, is available at www.PAGasSwitch.com

## Valley Energy Inc.

Valley Energy Inc. (Valley), based in Sayre, Bradford County, serves approximately 6,000 residential, 850 commercial and 30 industrial customers. Valley's service territory consists of the Boroughs of Athens, Monroe, Sayre, South Waverly and Towanda, along with the Townships of Asylum, Athens, Monroe, North Towanda, Towanda, Ulster and Wysox, in Bradford County, Northeastern Pennsylvania. Valley operates under Gas Tariff Pa. P.U.C. No. 2. Valley is owned by C&T Enterprises Inc., which also owns the Pennsylvania electric utilities of Citizens' and Wellsboro.

Utility: Valley Energy Inc.

Default Rate Schedule for Gas Service in the Commonwealth of Pennsylvania

#### **Rates for Default Service**

Rate Classification	Customer Charge	Distribution Charge	Commodity Charge	GCR Adjustment	DSIC	MFC	Universal Service	STAS	TOTAL
Residential									
2 MCF (monthly bill)	\$10.50	\$5.13		\$8.16				(\$0.12)	\$23.67
Residential Heating						<u> </u>			
15 MCF (monthly bill)	\$10.50	\$38.44		\$61.22				(\$0.37)	\$109.79
Small Commercial									
150 MCF/year (monthly bill)	\$18.00	\$25.15		\$51.02				(\$0.33)	\$93.84
Medium Commercial									
500 MCF/year (monthly bill)	\$18.00	\$83.82		\$170.06				(\$0.78)	\$271.11
Large Commercial							<u> </u>		<u> </u>
9000 MCF/year (monthly bill)	\$18.00	\$1,508.70		\$3,061.13				(\$11.66)	\$4,576.17
Industrial			<u> </u>						
> 9000 MCF/year (monthly bill)	\$67.00	\$1,032.60		\$3,061.13				(\$8.40)	\$4,152.33

**Shopping Update:** As of March 2018, no NGSs were making offers to Valley's residential customers. However, 71 commercial and industrial customers (71.2 percent of load) were using a competitive supplier. Information, including Valley's price to compare and competitive offers, is available at <a href="https://www.PAGasSwitch.com">www.PAGasSwitch.com</a>.

### Wally Gas Co.

Wally Gas Co. (Wally) serves roughly 200 residential and seven commercial customers in the townships of East Franklin and North Buffalo in Armstrong County, Western Pennsylvania. Wally operates under Gas Tariff Pa. P.U.C. No. 1.

Utility: Wally Gas Co.

### Default Rate Schedule for Gas Service in the Commonwealth of Pennsylvania

#### Rates for Default Service

Rate Classification	Customer Charge	Distribution Charge	Commodity Charge	GCR Adjustment	DSIC	MFC	Universal Service	STAS	TOTAL
Residential									
2 MCF (monthly bill)	\$10.00		\$18.47	\$1.69					\$30.16
Residential Heating									
15 MCF (monthly bill)	\$10.00		\$138.53	\$12.68					\$161.21
Small Commercial									
150 MCF/year (monthly bill)	\$10.00		\$115.45	\$10.56					\$136.01
Medium Commercial									
500 MCF/year (monthly bill)	\$10.00		\$384.82	\$35.21					\$430.02
Large Commercial									
9000 MCF/year (monthly bill)	\$10.00		\$6,926.70	\$633.75					\$7,570.45
Industrial > 9000 MCF/year (monthly bill)									

**Shopping Update:** As of March 2018, no NGSs were making offers to Wally's customers. As a small gas utility with under \$6 million in annual revenues, Wally is not subject to the provisions of the Natural Gas Choice and Competition Act outlined in Chapter 22 of the Public Utility Code; however, Wally may voluntarily petition the Commission to be an active participant under the Act if it so chooses. As it becomes available, shopping information, including Wally's price to compare and competitive offers being made, may be viewed at <a href="https://www.PAGasSwitch.com">www.PAGasSwitch.com</a>.



# **Pennsylvania Public Utility Commission**

P.O. Box 3265 Harrisburg, PA 17105 www.puc.pa.gov 1-800-692-7380

