Application of Pennsylvania-American Water Company for Acquisition of Assets of The Municipal Authority of the City of McKeesport 66 Pa. C.S. §1329 Application Filing Checklist – Water/Wastewater Docket No. A-2017-____

- 20. Proof of Compliance. Provide proof of compliance with applicable design, construction and operation standards of DEP or of the county health department, or both, including:
 - c. For **wastewater** system acquisitions, provide a copy of the Chapter 94 Municipal Wasteload Management Report that was most recently submitted to DEP.

RESPONSE:

c. See enclosed Chapter 94 Municipal Wasteload Management Report for The Municipal Authority of the City of McKeesport.

MUNICIPAL AUTHORITY OF THE CITY OF MCKEESPORT

Chapter 94 Municipal Wasteload Management Report Dravosburg Wastewater Treatment Plant Operating Year 2015

KLH

A SUSPERIOR DATA

5173 CAMPBELLS RUN ROAD PITTSBURGH, PA 15205-9733

MUNICIPAL AUTHORITY OF THE CITY OF MCKEESPORT Allegheny County, Pennsylvania

Dravosburg Wastewater Treatment Plant

Chapter 94 – Municipal Wasteload Management Report Operating Year 2015

TABLE OF CONTENTS

Executive Summary
PaDEP – Chapter 94 Municipal Wasteload Management Annual Report
PaDEP Chapter 94 SpreadsheetAttachment 1
Sewer System Monitoring, Maintenance, Repair and Rehabilitation.....Attachment 2
Pumping StationsAttachment 3
Sewage Sludge Management InventoryAttachment 4
Flow Meter Calibration CertificateAttachment 5

MUNICIPAL AUTHORITY OF THE CITY OF MCKEESPORT Allegheny County, Pennsylvania

Dravosburg Wastewater Treatment Plant Chapter 94 – Municipal Wasteload Management Report Operating Year 2015

EXECUTIVE SUMMARY

In compliance with Section 94.12, of Chapter 94, Title 25 of the Pennsylvania Code and the Rules and Regulations of the Pennsylvania Department of Environmental Protection (PADEP), this report is submitted by the Municipal Authority of the City of McKeesport (Authority) as a summary of the loadings and conditions existing at the Dravosburg Wastewater Treatment Plant (WWTP), its associated pump station, and tributary sewage collection and conveyance sewer systems during the operating year 2015. In addition, this report includes a projection of the anticipated loadings at the WWTP for the next five years (2016-2020) and at the sewage pumping station for the next two years. DEP forms and spreadsheets were utilized in order to complete the report.

The WWTP is owned by the Municipal Authority of the City of McKeesport and is operated under NPDES Permit No. PA0028401. The WWTP discharges treated effluent to the Monongahela River, as shown in Figure 1.

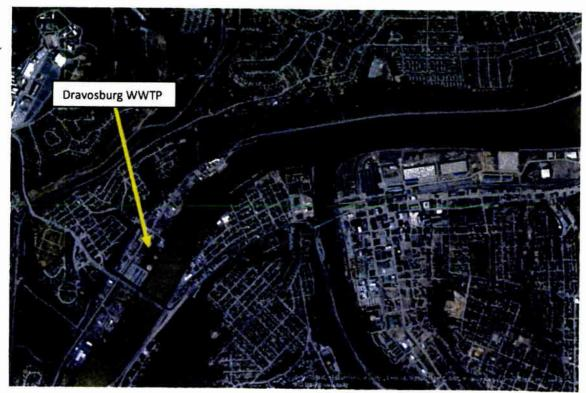


Figure 1: Dravosburg WWTP Location

Municipal Authority of the City of McKeesport Dravosburg Wastewater Treatment Plant 2015 Chapter 94 Report

Κ	LH	
	A CONTRACTOR OF	

The Dravosburg WWTP currently possesses a Hydraulic Design Capacity of 0.48 MGD along with an Organic Design Capacity of 2,780 lbs BOD5/day. The treatment plant is an extended aeration style activated sludge treatment plant which provides secondary treatment. The influent is a mixture of sanitary wastewater from the Richland conveyance system, sanitary wastewater from the Clay Street conveyance system, and combined wastewater from the Regulator Station. In 2001, the regulator and combined sewer overflow (CSO) pipe were reconstructed as part of the Army Corps Monongahela River Project. The reconstruction improved wastewater flows to the treatment plant by allowing more storage in the pipe, better control of flow, and stopping river water from entering the system. The CSO outfall is equipped with a flow meter to monitor bypass events at the WWTP.

Raw sewage enters the WWTP through a comminutor for the grinding of solids before the flow enters the wet well. Three raw sewage pumps in the wet well pump the sewage to the plant's receiving trough. The flow enters an aerated grit tank for the removal of heavy solids. The flow enters another trough where return activated sludge (RAS) is introduced into the sewage. The wastewater is treated in dual extended aeration tanks before continuing into dual final settling tanks, in which sludge and floatable material is removed. The plant utilizes dual chlorine contact tanks for disinfection. The treated effluent is discharged to the Monongahela River. An effluent flow meter was installed in 2010 to monitor the effluent of the WWTP.

In order to assist in maintenance, cleaning, repair or replacement of the various tanks and equipment, the WWTP has flow bypasses installed at each treatment process. The combined sewer regulator can be bypassed at the combined sewer floodgate by directing flow to the CSO or using the trunk line for temporary storage. Maintenance is performed on the working parts of the regulator without creating a bypass condition. The flow can be rerouted around the comminutor through a stationary bar screen when required. The raw sewage pumps can be individually bypassed by shutting valves on the intake, but at least one pump must always remain in operation during normal flow conditions. The grit tank has a trough around it, which can divert flow during maintenance periods. The extended aeration tanks can be shut off one at a time, but at least one tank must remain in operation. The final settling tanks and the chlorine contact tanks can also be removed from service for maintenance.

For the operating year 2015, the Dravosburg WWTP was neither hydraulically nor organically overloaded, and the plant is not projected to be overloaded within the next five (5) years.



CHAPTER 94 MUNICIPAL WASTELOAD MANAGEMENT ANNUAL REPORT

For Calendar Year: 2015

Permittee is owner and/or operator of a POTW or other sewage treatment facility

Permittee is owner and/or operator of a collection system tributary to a POTW not owned/operated by permittee

GENERAL INFORMATION							
		Municipal Authority of the City of McKeesport - Dravosburg WWTP	Permit No.:	PA0028401			
Ma	ailing Address:	100 Atlantic Ave.	Effective Date:	12/28/99			
Ci	ty, State, Zip:	McKeesport, PA 15132	Expiration Date:	12/28/04			
Сс	intact Person:	Charles R. Schultz	Renewal Due Date:				
Tit	le:	Superintendent	Municipality:	Dravosburg Borough			
Ph	one:	(412) 673-9701	County:	Allegheny			
En	nail:	cschultz@mck-macm.org	Consultant Name:	KLH Engineers, Inc.			
	······	CHAPTER 94 REPORT	COMPONENTS				
1.	 Attach to this report a line graph depicting the monthly average flows (expressed in MGD) for each month for the pas 5 years and projecting the flows for the next 5 years. The graph must also include a line depicting the hydrauli design capacity per the WQM permit. (25 Pa. Code § 94.12(a)(1)) 						
	 Check the appropriate boxes: ☑ Line graph for flows attached (Attachment 1b) ☑ DEP Chapter 94 Spreadsheet used (Attachment 1a) ☑ Section 1 is not applicable (report is for a collection system). 						
2.	month for the past 5 years and projecting the organic loads for the next 5 years. The graph must also include a line depicting the organic design capacity of the treatment plant per the WQM permit. (25 Pa. Code § 94.12(a)(2))						
	Check the appropriate boxes: ∑ Line graph for organic loads attached (Attachment 1c) ∑ DEP Chapter 94 Spreadsheet used (Attachment 1a) ☐ Section 2 is not applicable (report is for a collection system).						

r

3.	If the DEP Chapter 94 Spreadsheet was not used to determine projections, discuss the basis for the hydraulic and organic projections. In all cases, include a description of the time needed to expand the plant to meet the load projections, if necessary, and data used to support the projections should be included in an appendix to this report. (25 Pa. Code § 94.12(a)(3))
	The DEP Ch. 94 Spreadsheet was used. For the operating year 2015, the Dravosburg WWTP was neither hydraulically nor organically overloaded, and the plant is not projected to be overloaded within the next five (5) years.
4.	Attach a map showing all sewer extensions constructed within the past calendar year, sewer extensions approved or exempted in the past year in accordance with Act 537 and Chapter 71, but not yet constructed, and all known proposed projects which require public sewers but are in the preliminary planning stages. The map must be accompanied by a list summarizing each extension or project and the population to be served by the extension or project. If a sewer extension approval or proposed project includes schedules describing how the project will be completed over time, the listing should include that information and the effect this build-out-rate will have on populations served. (25 Pa. Code § 94.12(a)(4))
	Check the appropriate boxes:
	Map showing sewer extensions constructed, approved/exempted but not yet constructed, and proposed projects attached (Attachment)
	 List summarizing each extension or project attached (Attachment) Schedules describing how each project will be completed over time and effects attached (Attachment)
	Comments:
	There were no new sewer extensions during the operating year 2015, and no major sewer extensions are projected for the upcoming year.
5.	Discuss the permittee's program for sewer system monitoring, maintenance, repair and rehabilitation, including routine and special activities, personnel and equipment used, sampling frequency, quality assurance, data analyses, infiltration/inflow monitoring, and, where applicable, maintenance and control of combined sewer regulators during the past year. Attach a separate sheet if necessary. (25 Pa. Code § 94.12(a)(5))
	Refer to Attachment [2].

6.	 Discuss the condition of the sewer system including portions of the system where conveyance capacity is being exceeded or will be exceeded in the next 5 years and portions where rehabilitation or cleaning is needed or is underway to maintain the integrity of the system and prevent or eliminate bypassing, CSOs, SSOs, excessive infiltration and other system problems. Attach a separate sheet if necessary. (25 Pa. Code § 94.12(a)(6)) Check the appropriate boxes: □ System experienced capacity-related bypassing, SSOs or surcharging during the report year. On a separate sheet, list the date, location, and reason for each bypass, SSO or surcharge event. ☑ System did not experience capacity-related bypassing, SSOs or surcharging during the report year. Comments: Refer to Attachment [3]
7.	Attach a discussion on the condition of sewage pumping (pump) stations. Include a comparison of the maximum pumping rate with present maximum flows and the projected 2-year maximum flows for each station. (25 Pa. Code § 94.12(a)(7))
	Check the appropriate boxes:
	The collection system does not contain pump stations
	The collection system does contain pump stations (Number – 1)
	Discussion of condition of each pump station attached (Attachment 4)
8.	If the sewage collection system receives industrial wastes (i.e., non-sanitary wastes), attach a report with the information listed below. (25 Pa. Code § 94.12(a)(8))
	a. A copy of any ordinance or regulation governing industrial waste discharges to the sewer system or a copy of amendments adopted since the initial submission of the ordinance or regulation under Chapter 94, if it has not
	previously been submitted.
	 previously been submitted. b. A discussion of the permittee's or municipality's program for surveillance and monitoring of industrial waste discharges into the sewer system during the past year.
	previously been submitted. b. A discussion of the permittee's or municipality's program for surveillance and monitoring of industrial waste
	 previously been submitted. b. A discussion of the permittee's or municipality's program for surveillance and monitoring of industrial waste discharges into the sewer system during the past year. c. A discussion of specific problems in the sewer system or at the plant, known or suspected to be caused by industrial waste discharges and a summary of the steps being taken to alleviate or eliminate the problems. The discussion shall include a list of industries known to be discharging wastes which create problems in the plant or in the sewer system and action taken to eliminate the problem or prevent its recurrence. The report may describe pollution prevention techniques in the summary of steps taken to alleviate current problems caused by industrial waste dischargers and in actions taken to eliminate or prevent potential or recurring problems caused by
	 previously been submitted. b. A discussion of the permittee's or municipality's program for surveillance and monitoring of industrial waste discharges into the sewer system during the past year. c. A discussion of specific problems in the sewer system or at the plant, known or suspected to be caused by industrial waste discharges and a summary of the steps being taken to alleviate or eliminate the problems. The discussion shall include a list of industries known to be discharging wastes which create problems in the plant or in the sewer system and action taken to eliminate the problem or prevent its recurrence. The report may describe pollution prevention techniques in the summary of steps taken to alleviate current problems caused by industrial waste dischargers and in actions taken to eliminate or prevent potential or recurring problems caused by industrial waste dischargers. Check the appropriate boxes: Industrial waste report as described in 8 a., b. and c. attached (Attachment)
	 previously been submitted. b. A discussion of the permittee's or municipality's program for surveillance and monitoring of industrial waste discharges into the sewer system during the past year. c. A discussion of specific problems in the sewer system or at the plant, known or suspected to be caused by industrial waste discharges and a summary of the steps being taken to alleviate or eliminate the problems. The discussion shall include a list of industries known to be discharging wastes which create problems in the plant or in the sewer system and action taken to eliminate the problem or prevent its recurrence. The report may describe pollution prevention techniques in the summary of steps taken to alleviate current problems caused by industrial waste dischargers and in actions taken to eliminate or prevent potential or recurring problems caused by industrial waste dischargers. Check the appropriate boxes:
	 previously been submitted. b. A discussion of the permittee's or municipality's program for surveillance and monitoring of industrial waste discharges into the sewer system during the past year. c. A discussion of specific problems in the sewer system or at the plant, known or suspected to be caused by industrial waste discharges and a summary of the steps being taken to alleviate or eliminate the problems. The discussion shall include a list of industries known to be discharging wastes which create problems in the plant or in the sewer system and action taken to eliminate the problem or prevent its recurrence. The report may describe pollution prevention techniques in the summary of steps taken to alleviate current problems caused by industrial waste dischargers and in actions taken to eliminate or prevent potential or recurring problems caused by industrial waste dischargers. Check the appropriate boxes: Industrial waste report as described in 8 a., b. and c. attached (Attachment)
	 previously been submitted. b. A discussion of the permittee's or municipality's program for surveillance and monitoring of industrial waste discharges into the sewer system during the past year. c. A discussion of specific problems in the sewer system or at the plant, known or suspected to be caused by industrial waste discharges and a summary of the steps being taken to alleviate or eliminate the problems. The discussion shall include a list of industries known to be discharging wastes which create problems in the plant or in the sewer system and action taken to eliminate the problem or prevent its recurrence. The report may describe pollution prevention techniques in the summary of steps taken to alleviate current problems caused by industrial waste dischargers and in actions taken to eliminate or prevent potential or recurring problems caused by industrial waste dischargers. Check the appropriate boxes: Industrial waste report as described in 8 a., b. and c. attached (Attachment)

3800-FM-BPNPSM0507 4/2014 Chapter 94 Report

9. Existing or Projected Overload.								
Check the appropriate boxes:								
This report demonstrates an existing hydraulic over	load condition							
This report demonstrates a projected hydraulic overload condition.								
This report demonstrates an existing organic overlo								
This report demonstrates a projected organic overlo	ad condition.							
If one or more boxes above have been checked, attach or projected overloaded conditions under §§ 94.21 overload). (25 Pa. Code § 94.12(a)(9))	a Corrective Action Plan (CAP) to reduce or eliminate present and/or 94.22 (relating to existing overload and projected							
Corrective Action Plan attached (Attachment)								
10. Where required by the NPDES permit, attach a Sewag balance of solids coming in and leaving the facility over t	e Sludge Management inventory that demonstrates a mass he previous calendar year							
Sewage Sludge Management Inventory attached (At	tachment 5)							
 For facilities with CSOs and where required by the NPD combined sewer systems). 	ES permit, atlach an Annual CSO Report (including satellite							
Annua CSO Report attached (Attachment 7)								
 For POTWs, attach a calibration report documenting th been calibrated annually (25 Pa. Code § 94,13(b)) 	at flow measuring, indicating and recording equipment has							
Flow calibration report attached (Attachment 6)								
RESPONSIBLE OFFIC								
I certify under penalty of law that this document and all attac accordance with a system designed to assure that qualified submitted. Based on my inquiry of the person or persons wi for gathering the information, the information submitted is, t complete. I am aware that there are significant penalties for and imprisonment for knowledge of violations. See 18 Pa. C.S	personnel properly gathered and evaluated the information to manage the system or those persons directly responsible to the best of my knowledge and belief, true, accurate, and submitting false information, including the people little of false							
Charles R. Schultz	C_R Sant							
Name of Responsible Official	Signature							
(412) 673-9701	3-79-7011							
Telephone No.	Date							

!

PREPARER CERTIFICATION

I certify under penalty of law that this document and all attaches or supervision in accordance with a system designed to assu the information submitted. The information submitted is, to complete. I am aware that there are significant penalties for and imprisonment for knowledge of violations. See 18 Pa. C.S Steve Greenberg, P.5	re that qualified personnel properly gathered and evaluated the best of my knowledge and belief, true, accurate, and submitting false information including the possibility of fine
Steve Greenberg, P.E.	
Name of Preparer	Signature
412-494-0510	3-29-16
Telephone No.	Date

ATTACHMENT 1

PaDEP Chapter 94 Spreadsheet

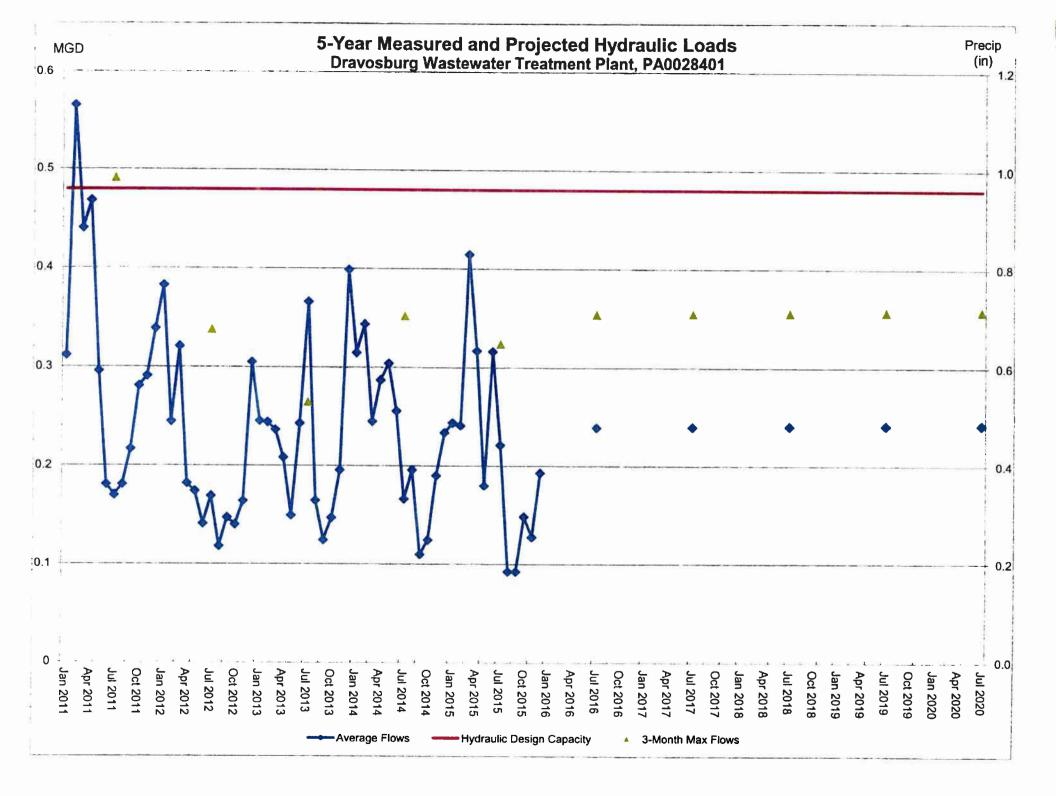
	Sylvania			P		pter 94 Spreadsho Treatment Plants			Re	porting Year:	2015
actility Name:	Name: Dravosburg Wastewater Treatment Plant					Permit No.: P	A0028401]	Pi	ersons/EDU:	
Existing Hydraulic		· -	0.48 M	AGD		Existing Organic De	asign Capaci	ity:	2,780 lb	s BOD5/day	
Jpgrade Planned i			No	Year:	Year: Upgrade Planned in Next			Next 5 Years? No Year			
iuture Hydraulic D	lesign Capacil	ty:	M	#GD		Future Organic Des	lign Capacity		lb	s BOD5/day	
				st Five Years (N			Monthly	Average BOD	5 Loads for P	ast Five Years	(Ibs/dav)
Month	2011	2012	2013	2014	2015	Month	2011	2012	2013	2014	2015
January	0.312	0.383	0.24536	0.31465	0.24365	January	126	150	91	68	142
Fébruary	0.566	0.245	0.24436	0.34396	0.24079	February	69	94	101	105	183
March	0.441	0.321	0.23639	0.245	0.41465	March	201	134	105	73	263
April	0.469	0.182	0.20837	0.287	0.31703	April	235	111	111	78	238
May	0.296	0.174	0.14923	0.3039	0.17975	May	197	122	49	68	114
June	0.181	0.141	0.24287	0.2557	0.3164	June	162	111	31	42	148
July	0.17	0.169	0.36639	0.16597	0.22126	July	88	94	49	49	42
August	0.181	0.118	0.16439	0.19568	0.09226	August	51	46	45	66	29
September	0.217	0.147	0.12443	0.10973	0.09226	September	60	49	28	40	16
October	0.281	0.14	0.14697	0.12442	0.14816	October	70	74	52	55	23
November	0.291	0.164	0.1954	0.19	0.1274	November	64	111	71	72	28
December	0.339	0.305	0.39874	0.23355	0.193	December [194	94	115	105	27
Annual Avg	0.312	0.207	0.226906	0.23079671	0.215551	Annual Avg	126	99	71	68	104
Max 3-Mo Avg	0.492	0.338	0.264904	0.35245048	0.324157	Max Mo Avg	235	150	115	105	263
Max : Avg Ratio	1.58	1.63	1.17	1.53	1.50	Max : Avg Ratio	1.86	1.51	1.63	1.54	2.52
Existing EDUs	850.0	850.0	850.0	852.0	854.0	Existing EDUs	850	850	850	852	854
Flow/EDU (GPD)	367.1	243.5	266.9	270.9	252.4	Load/EDU	0.149	0.117	0.083	0.080	0.122
flow/Capita (GPD)						Load/Capita					
Exist. Overload?	NO	NO	NO	NO	NO	Exist Overload?	NO	NO	NO	NO	NO

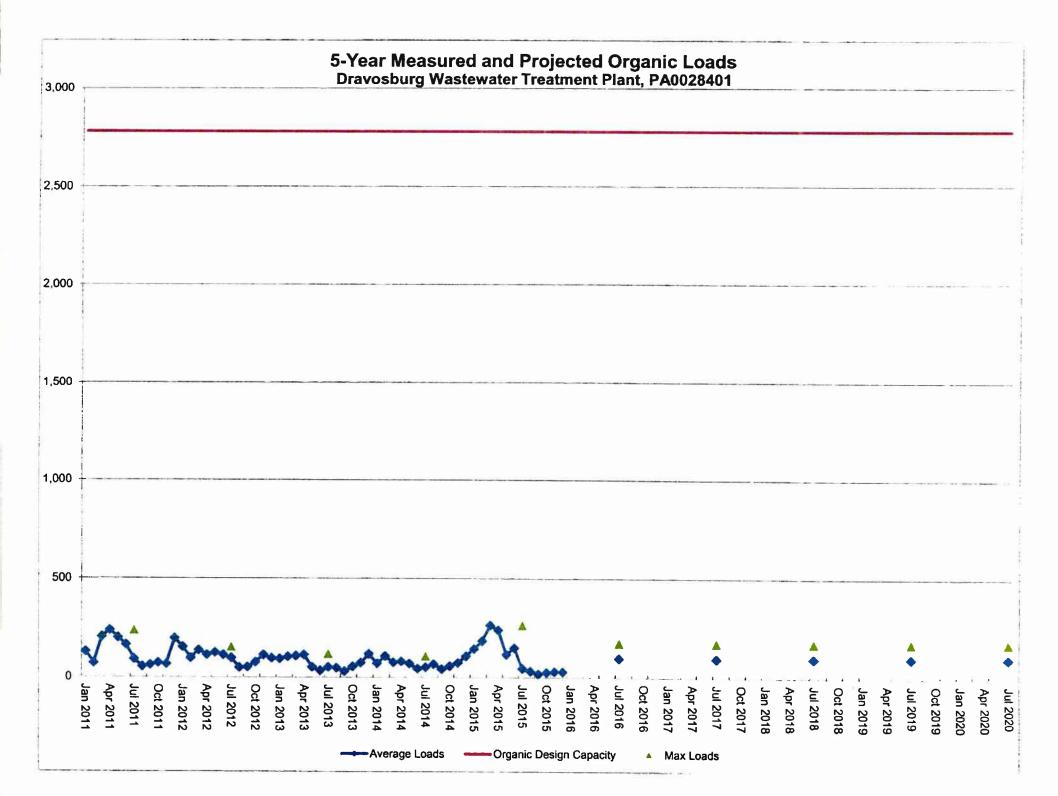
	TOTOLOGY FROM'S TOT WEAT FIVE TEN'S INCOM					
	2016	2017	2018	2019	2020	
New EDUs	2.0	2.0	2.0	2.0	2.0	
New EDU Flow	0.0006	0.0006	0.0006	0.0006	0.0006	
Proj. Annual Avg	0.23905	0.23965	0 24025	0.24085	0 24145	
Proj. Max 3-Mo Avg	0.35419	0.35508	0.35596	0.35685	0.35774	
Proj. Overload?	NO	NO	NO	NO	NO	

	Proje	cted BOD5 Lo	ads for Next	Five Years (Ib	s/dav)
	2016	2017	2018	2019	2020
New EDUs	2	2	2	2	2
New EDU Load	0.220	0.220	0.220	0.220	0.220
Proj. Annual Avg	94	94	94	95	95
Proj. Max Avg	170	171	171	171	172
Proj. Overload?	NO	NO	NO	NO	NO

Show Precipitation Data on Hydraulic Graph?

	<u>Total M</u>	Total Monthly Precipitation for Past Five Years (Inches)					
Month	2011	2012	2013	2014	2015		
January							
February							
March							
April							
May							
June							
July							
August							
September							
October	6						
November							
December							





ATTACHMENT 2

Sewer System Monitoring, Maintenance, Repair, and Rehabilitation

SEWER SYSTEM MONITORING, MAINTENANCE, REPAIR, AND REHABILITATION

In accordance with § 94.12(a)(5)

The Municipal Authority of the City of McKeesport is responsible for the operation and maintenance of the Dravosburg WWTP, approximately 9 miles of its collector and interceptor sewers and the pump station. These responsibilities include the administration, operation, maintenance and monitoring of the plant and sewer system.

The routine monitoring employed at the WWTP is conducted in compliance with state permit requirements and federal National Pollutant Discharge Elimination System (NPDES) permit requirements. The parameters monitored are as follows:

- Total Flow
- CBOD₅
- Total Suspended Solids (TSS)
- pH
- Fecal Coliform
- Total Residual Chlorine (TRC)

Major equipment maintenance operations at the WWTP are grouped into three general service categories: preventative maintenance, corrective maintenance and major repairs. Preventative maintenance consists of functions that are generally performed while the plant is operating. Corrective maintenance measures are minor repairs made while the plant is still in operation with minimum equipment downtime. Major repairs result in a process unit being out of service. Major, corrective and preventative maintenance are performed periodically at the WWTP. Records are kept to indicate all work done.

Maintenance of the sewage collection and conveyance system includes the inspection of manholes, sewers and the pump station. Cleaning is conducted on an as needed basis. The pump station is checked frequently for unusual conditions and the pumps are inspected internally for wear or damage. Repairs are made as necessary. Emergency maintenance operations include repair of broken sewer or force main and alleviating a blocked sewer line or manhole.

CONDITION OF THE SEWER SYSTEM In accordance with § 94.12(a)(6)

The service area of the Dravosburg WWTP is divided into four major conveyance systems. The McClure Street trunkline is a combined sewer system which serves a portion of the Borough of Dravosburg. This portion was revised as part of the Monongahela River Locks and Dam Project, which removed the brick sewer line and replaced it with a 60" and 72" pipe. Included in the McClure Street section of the system are the Riverview gravity section and the Bettis Road Pump Station service area. The third major conveyance system serves the Richland Avenue area. This system is strictly sanitary and serves a portion of the Borough of Dravosburg. The fourth major conveyance system serves the North Hills area. This system is strictly sanitary and serves a portion of the Borough of Dravosburg.

The total pipe lengths of all sewers in the Dravosburg WWTP conveyance system are as follows:

Pipe Diameter (inches)	Length (feet)		
8	24,577		
10	7,957		
12	7,396		
15	320		
18	2,376		
20	360		
24	1,440		
60	428		
72	2,227		
brick eggshape	613		
6" force main	1,100		
Total (feet)	48,794		
Total (miles)	9.24		

Table 1: Dravosburg Sewer System – Pipe Components

The general condition of the sewer system is fair, with parts of the system being relatively new. The central combination sewer system is the oldest area in the system and has shown problems in the past. The Riverview area has had some internal problems in the past.

ATTACHMENT 3

Pumping Stations

PUMPING STATIONS In accordance with § 94.12(a)(7)

There is one pump station in the Dravosburg WWTP conveyance system, and it is located along Bettis Road. The pump station was rebuilt in 2006. The Bettis Road Pump Station has a design capacity of 0.252 mgd.

There is little to no development expected in the area which is tributary to the Bettis Road Pump Station. Therefore, no increase in peak flows is anticipated within the next two years.

ATTACHMENT 4

Sewage Sludge Management Inventory

Sewage Sludge Management Inventory

-

Table 2 provides information on the monthly quantity (dry tons) of biosolids (sludge) production. No sludge was hauled from the WWTP during the operating year 2015.

____

Month	Dry Tons
January	0.00
February	0.00
March	0.00
April	0.00
May	0.00
June	0.00
July	0.00
August	0.00
September	0.00
October	0.00
November	0.00
December	0.00
Total	0.00

Table 2: Biosolids Disposal (2015)

ATTACHMENT 5

Flow Meter Calibration Certificate

KLH



TOTAL INSTRUMENT MAINTENANCE

423 Stoneybrook Drive Elizabeth, PA 15037

FIELD CALIBRATION CERTIFICATE

NOTE: This is a multi-part form. For legible copies, please press firmly when entering data.

		Certificate No CC	T. I.M1563
Customer Infor	mation:	Ref PO No	
Company	M. A. C. M.		
Site Address	100 Atlantic Ave.	~~~~~	
City	MIGKZZSpalt	State: <u>}</u>	Zip 15132
Contact Inform	ation:		
Name	Chuck Schultz		
Title	Same as about		
Street Address	Same as about		
City		State:	Zip
Tel	[]		
Instrument Da	ta:		
	Ultrasonic flow xmti		
	Amtex		
Serial No.		Tag No.	
Calibaration Da <u>Units of N</u>	ita: <u>Aeasurement</u>	Test Equipment:	
• .	ψ <u>ζ</u> 6		-
	7 8	2 3	
	9.	4	
	10	5	
Reference Data Ambient tempe	rature (°F): <u>57°</u>	Relative Humidity (%)	

The instrumentation described above has been accurately calibrated under ambient conditions in accordance with the Manufacturer's documented procedures and specification. The test equipment used is calibrated and is traceable to the National Institute of Standards and technology.

Calibrated by:

Ginley

2 ACV. 01/5 DATE

10/04

ATTACHMENT 6

CSO Report

MUNICIPAL AUTHORITY OF THE CITY OF MCKEESPORT Allegheny County, Pennsylvania

DRAVOSBURG Annual Combined Sewer Overflow Status Report Operating Year 2015

1.0 Introduction

The Municipal Authority of the City of McKeesport (Authority) owns, operated and maintains the Dravosburg Wastewater Treatment Plant (WWTP), its associated pump station, and tributary sewage collection and conveyance sewer systems. The Authority operates the plant under National Pollutant Discharge Elimination System (NPDES) Permit No. PA0028401. As required by the NPDES Permit, the Authority is required to submit an Annual Combined Sewer Overflow (CSO) Status Report to the Pennsylvania Department of Environmental Protection (PADEP) on March 31 of each year with the annual Municipal Wasteload Management Report required by 25 PA Code Chapter 94, Section 94.12. This report shall meet those requirements.

The Authority owns, operates and maintains one (1) CSO outfall which serves as a combined sewer overflow necessitated by storm water entering the sewer system and exceeding the hydraulic capacity of the sewers and/or the treatment plant and is permitted to discharge only for such reason. The permitted CSO outfall is located at the Dravosburg WWTP.

2.0 Summary of CSO Discharges for 2015

During the operating year 2015, CSO discharges occurred within the Dravosburg combined sewer system. Each discharge is monitored for cause, frequency, duration and quantity of flow. The data is recorded and reported as an attachment to the monthly discharge monitoring report (DMR) using the Department-provided DMR for CSOs. Monitoring is undergone in compliance with the requirements of the NPDES Permit. The CSO DMRs for the operating year 2015 are included in this Attachment. A summary of the total monthly and annual wet weather CSO discharges is provided in the following Table.

Month	Total (24-hour)	Total Overflow
	Precipitation (in)	(MG)
January	2.32	0.143
February	1.32	0.213
March	4.15	7.938
April	4.29	1.344
May	2.3	0.813
June	9.4	1.345
July	2.67	0.754
August	1.88	0.254
September	4.01	0.741
October	3.18	0.231
November	1.85	0.068
December	3.76	0.149
TOTAL	41.13	13.9934

Table 1: Annual CSO Status Summary

3.0 Water Quality Impacts

CSOs contain untreated domestic, commercial and industrial wastes, as well as surface runoff. Thus, many different types of contaminants may be present in the discharges. Contaminants may include pathogens, oxygen-demanding pollutants, suspended solids, nutrients, toxics and floatable matter. The presence of such contaminants in CSOs can cause a variety of adverse impacts on the physical characteristics of surface water, impair the viability of aquatic habitats, and pose a potential threat to drinking water supplies.

4.0 Implementation of the Nine Minimum Controls

The Nine Minimum Controls (NMCs) are identified in the Environmental Protection Agency (EPA) CSO Control Policy as minimum technology-based controls that can be used to address CSO problems without extensive engineering studies or significant construction costs, prior to the implementation of long-term control measures. The NMCs are listed and efforts to implement them are outlined as follows:

1. Proper operation and regular maintenance programs for the sewer system and the CSOs

The Municipal Authority of the City of McKeesport conducts inspection and maintenance of the outfall on a regular basis. Inspections are conducted and evidence of overflows is recorded on a field inspection log. Whenever blockages or clogging is found, the debris is cleared and removed from the CSO regulator. The number of regulator inspections and blockages found and corrected are provided in this Attachment.

The Authority also conducts catch basin cleaning, repairs and replacement as necessary. The 2015 catch basin repair and replacement records are included in this Attachment.

KLH

2. Maximum use of the collection system for storage

The Authority makes every effort possible to maximize storage within the collection system. The regulator gate is set to achieve maximum storage.

3. Review and modification of pretreatment requirements to assure CSO impacts are minimized

There are no industrial dischargers served by the Dravosburg WWTP. The service area has no industrial sources and does not expect any to move into the area. Therefore, there are no industrial impacts on the Dravosburg CSO.

4. Maximization of flow to the publicly owned treatment works for treatment

The Authority makes all efforts possible to maximize flow to the treatment plant. The regulator gate is adjusted as necessary to maximize this effort.

5. Prohibition of CSOs during dry weather

Dry weather CSO discharges are prohibited and none were experienced during the operating year 2015. If a dry weather overflow is experienced, however, the Allegheny County Health Department is notified immediately.

6. Control of solid and floatable materials in CSOs

The Borough of Dravosburg performs routine street-sweeping in effort to implement the NMCs. Additionally, the regulator contains a screen which collects solids. The solids are then removed by Authority personnel. These efforts help to control solids and floatables in the CSO.

7. Pollution prevention

The street sweeping program helps to prevent pollution, as it keeps solids and floatables from entering the combined sewer system and being discharged into the river through a CSO outfall. Additionally, the screen in the CSO regulator collects solids and floatables that make it into the sewer system. Authority personnel clean the regulator on a routine basis.

8. Public notification to ensure that the public receives adequate notification of CSO occurrences and CSO impacts

The Authority conducts water pollution training at several schools including White Oak Middle School, South Allegheny Elementary School and Cornell Middle School. This allows the Authority to reach out to the children about the importance of protecting our waterways for the future. The Authority spoke with approximately 400 students in 2014.

In addition, the Authority has a booth at the International Village at Renzie Park each year. Games are available for adults and children along with literature about water pollution prevention. The Authority spends time answering questions from concerned home owners from the McKeesport area and beyond. This annual event allows the Authority to reach out to hundreds of people.

The Authority always has an employee on the Household Hazardous Waste Collections Task Force and numerous volunteers that attend several events annually.

9. Monitoring to effectively characterize CSO impacts and the efficacy of CSO controls

As previously discussed, the Authority conducts routine inspections of the CSO regulator. These inspections occur after major wet weather events. Chalk is utilized on the walls of the outfall structure to identify any suspected overflow event. The Authority has installed a flow meter to monitor overflows at the outfall. Total daily rainfall is monitored using a rain gauge installed at the City of McKeesport treatment plant. The daily total inches of rain that caused each CSO discharge during 2015 is reported monthly in the supplemental DMR for CSOs and is included in this Attachment.

Dete 1 4-15	Observed Overflow	Passible Event	11me	Initial
1 4-15			9.45)*[a
			· · · ·	· • • • • • • • • • • • • • • • • • • •
1				
	-			
			·	
·				
			<u> </u>	
	· ·····	t — — •		
·				
				L.
				· ·
r				,
				· · ·
1				,
I !			_	
		[
		E		

- 1100 Kain 1-3-15

Dravosburg Overflow

Date	Observed Overflow	Possible Event	Time	Initial 1042 - / 2.8
1-12-15		1	1'10100	untri lar
		+		
-		· · · ·		
	·			<u> </u>
	-	L .		
				1
		1		
			Ī	
		1	1	
			+ ·	
	· ·			· · · ·
	•			<u> </u>
		I	L	l
·				1
			[I
-	1		ļ	
	-		• • •	
		ł		· · · · · · · · · · · · · · · · · · ·
	<u>├</u>	·		
		l	·	<u> </u>
	l		_	•

Dalo	Observed Overflow	Passible Event	Time	letivit
~ -0			A. A. 10	_ p. #/_
		+		•
i i				
	_			
			·	
-		•		
-		•••••		

ı.

.

• ·····

÷

_

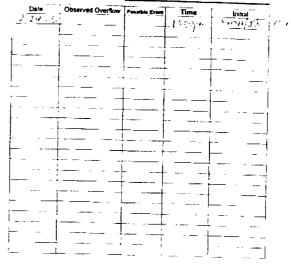
Dravosburg Overflow

Dravosburg <u>Overflow</u>				
Date Observed Overflow	Possible Event	Time		
	1	143	-en 1/27/	
			· · ·	
· · · · · · ·			1	
	i[1	
·			·	
· · ·	1 1		1	
	1		-	
_		2.	•	
· +		-	• • • –	
			<u> </u>	
		· ·	•	
_			·	
			1	
			1 —	
		· _		
!	: 1		i	

Denvoch ~

Date	Observed Overflow	Possible Event	Time	li vilo	
2-4 15		1	12.55	51 1	
		-	}		1
		+			
	!	<u>↓</u>			
<u> </u>	L	÷			
		1		1	
•	f	T			
	i	┝ - ──		+	
	<u> </u>				- 1
	1			1	1
				1	
	<u>↓ · · · · · </u> —				- 1
					1
• •			ł		- '
	+ ·				
		L	1	-	
		<u> </u>			
		1	-		
	1	T			1
	<u>†</u>	,			
	↓	<u>+</u>		· -	
-			L		
		1	1		
	•	<u> </u>		·	~


Dravosburg Overflow



Observed Overfillow Passible Event Time Instal Date 2 2.

Dravosburg Overflow

	COREIVED OVERHOW	Passible Event	Time	Intal
15		Pessible Event	Time 12. sc	Initial Zig Zig
		†	· · · ·	
	t			
		ha		
	-			· · ·
· ·				
		· · ·		
- 4				
		•		
	· ····································			
	·			
1				
		····· ··· ···· ···· ···· ···· ···· ···· ··· ··· ··· ··· ··· ··· ··· ····	i	
-1		'		
- '				
		l l	1	
- í			I	
i				
-+		·	+	
1		1		
1			1	
-				
I			. 1	
		1		
		-		

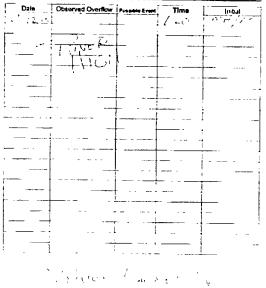


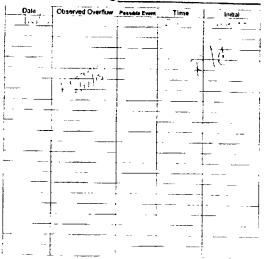
Date	Observed Overflow	T		
Data 3-6-15	CONTINUE CAULION	Puesdie Event		irvua)
5-6-19			1 20	Aller
			_	
	·			
		l		
		}		
				······································
· · - ·				
· · · · · · · · · · · · · · · · · · ·				
				~
·	······································			
L!		t		
		1		
1 - I				
	· · · · · · · · · · · · · · · · · · ·			
			·	
	· · · · ·		·	_1

Dravosburg Overflow

Distrosoung Overmon					
Date	Observed Overflow	Possible Evere	Time	fruitai	
1 10 11		· · · · · · · · · · · · · · · · · · ·			
	للمست المتفسيق والم	<u>+</u> − ' -	1.1	12110 1.	
	1				
	7	<u>.</u>		<u>i</u> -	
1		1		1	
	1	1		·	
	+· –		· · · · · · · · · · · · · · · · · · ·		
				4	
]		1	
	1			1 · · · · ·	
1	1	<u>↓</u>	-	1	
<u>-</u>	·			1	
	1	1			
	1				
	ī			<u>+</u> • — · _	
1	1			T	
· · · · · · · · · · · · · · · · · · ·	+	+	. .		
		L		i	
		1		F	
				· ·	
	·				
	1	i I			
I — —					
į –				t	
	·	· ·		t	

Dravosburg Overflow





Rour and dif

Dravosburg Overflow

Dane	Observed Overflow	Pasashia Everat	Time	Initial	
- ⁷² - ⁷⁵ - 7	<u> </u>	W. AM	0.0	14161	
· · · · ·					
[- · · ·					
			• <u>•</u>		
····· .					
			— · · .		
	·				
		!			

/				
Date	Observed Dvnrflow	Barro Bala Burra	Time	· · · · · · · · · · · · · · · · · · ·
Date 3-16-1-5	27/1	- outside Course	7.45	Wither The Ist
	·		13	Tr. 14/52
	WAS			<u> </u>
		I		
	Flower			
	Flow	<u>1</u>		
		[
		_		· - ·
		· ···-		
	· · · · · · · · · · · · · · · · · · ·			· ····
				·
		···		
h		<u> </u>		
	···· ···			
<u> </u>				
J				
ļ · ·			4	;
ha		L		

Dravosburg Overflow

				1-4-4
Date	Observed Overflow	Pessible Cveni	Time	Irwia
3 21 15	I	OF I	1-25 1.01	712 00/200
		- حاست ا	· · · · · · · · · ·	
	1	ι I		
	• · · · · · · · · · · · · · · · · · · ·			
· · · ·		<u> </u>		
	1		1	1
			-	
	1			
	·			
	· · · · · · · · · · · · · · · · · · ·			
1		I	[
<u> </u>		+		
1	1	1		_
		+	· · · · · · · · · ·	
		1		
}			1 -	
		+		
		1		
	1	1	<u> </u>	
				4
· · · · · · · · · · · · · · · · · · ·		1		
· · · · · ·			}	ł
+	1	1		
L -	4		+ ·	· ~-
	1			+
	-i	+		
		1 -	!	.
		1 -	1	
	· · · ·		+ -	
		1	1	L
	• • • • • • • • • • • • • • • • •	A		

Dravosburg Overnow				
Date 4 3 15	Observed Overflow	Puzzible Event	Time 9 20	Inital
4 215			923	Inital Init 27
	·	+		·····
	·			_
		-		
			_	
	•	† †		
			· · · · · · · · · · · · · · · · · · ·	
		1		· · · · · · · · · · · · · · · · · · ·
	-	i i		
		L		
	· · · · · · · · · · · · · · · · · · ·	<u> </u>		I
	•	، ا		;
	· · · · · · · · · · · · · · · · · · ·	·		
·	l		-	


1110+1-4-13 4-3-4-13 Dravosburg Overflow

U U-K	Observed Overflow	Possible Event	Time	Initial	
<u> 4 4 11</u>	·	0.6.		Jie CT	
		· ·			
		t	-		
-				- · ·	
		F	-		
		Ľ		t	
	·				
····		· · · · · · · · · · · · · · · · · · ·			
	l	l			
	l 				
	•	L	L	I	

·				
1-5-15	Observed Overfluw	Possible Event	Time 1025	Instal
4.11	•		10 25	Instal JY/AD
	· · · · · · · · · · · · · · · · · · ·	1	- 4	<u></u>
r — —	†			
	·			
	ļ			
				1
	-			- 1
-				·
	f ~			}
] ——				
·				
				· ·
	· · · · · · · ·			
F —	· · ·		•••••	
1	· ·			
⊢				
		1		
-		_		— — — —
j				
} ·/				
			_	

Dravosburg Overflow

Date	Observed Overflow	Bunnethin Round	Time	· · · · · · · · · · · · · · · · · · ·
4-11-15	Observed Overflow	5. 5. 40		ET JK
e vitir.	C. STORE	~ ` 개막		<u>[]</u>
				I
ſi		1		
			— ·	
		∔ł		!
		<u>}</u>		
}		÷ ł		·
1	·	F}	-	
		·	·	
		}{		
	· ·· ·	┥		··· ·]
		┼╍╴──┤	· •	
·		┝		
j				}
		·	}	
·		 		
	·····			



Date	Observed Overflow	Pesalble Event	Time	Intest
111-8			1.00	linitial 14 /C /
	+		µ	
		<u></u>		·
		·		
·		<u> </u>		
	·			
		·		
	· · · · · · · · · · · · · · · · · · ·			· · · · · · · · · · · · · · · · · · ·
				·
· ·	<u>ــــــــــــــــــــــــــــــــــــ</u>	_		
·				
				— — i
		i		
<u>├</u> ─	··			
<u> </u>			·	

Dravosburg Overflow

Dravosburg Overflow				
Date	Observed Overflow	Presente Present of These	1	
Date 4-11-15		Portable Every Time	lemay _	
L		[^ _ ^ _ ^ _ ^	- 19427	
⊢				
·	· · _ ·			
+				
		——— ——		
			· · · · · · · · · · · · · · · · · · ·	
├ <u>─</u> ─ ↓			·····	
·				
			·	
	— !			
]	
		— — <u>+</u>		
		· I.	1	

Rain 4-19 4-20

Dravosburg Overflow

0.5%	Observed Overflow	Penalbie Event	Thme	le dint
4-21	1	1.	19. 6. 00 19	JF/U
		<u>↓</u>	1.43	
	+ ·	1		1 ' -
		i	· · · · ·	
	T	+		· · · · · · · · · · · · · · · · · · ·
		1		
	1	[·		
	+			···· ··· .
		1		
			· · · · · · ·	
	1			
•	· · · · · · · · · · · · · · · · · · ·			
	· · · · · · · · · · · · · · · · · · ·			-
	T			· · · · · · · · · · · · · · · · · · ·
	·; ;			
	· · · · · · · · · · · · · · · · · · ·		4	
			·	
				·
	·++		·	
	÷			
_				
	···········			
			· · · · · · ·	

Date	Observed Overflow	Possible Event	Time	Initial
14/1	·		1.5	7 KT 61 -
·				
!			L	
		+		
F		+		
		·		+
				·
	i	†		
Í				<u></u>
L		1		
L				
				•
		Ļ _,		
· - ·		1		
			·	·
			· ·	
[· · ·	<u>←</u>		<u>}</u> −− '
· · ·		; ·	_	
				<u>├</u> ── ,
	L			; <u> </u>

	_ Date _	Observed Overflow	Possible France	Time	
i	<u>5-1 (5</u>			 /:30	
F			· ·*·		
			·		— — — — — — — — — — — — — — — — — — —
÷					
+					
-					
]-	<u></u>	· · · · · · · · · · · · · · · · · · ·			
ł				+	
+	· - ····-				
\vdash	· ·· <u> </u>			+	
j.					· ·
\vdash					
ŀ					
F		·			
<u>}</u> -			!.		
<u>}</u> –					_
			· i		
}				· ·	
- 1			· ·-• •		
			· [_	1	

Dravosburg Overflow

	-			
Date	Observed Overflow	Punatile Event	Time	I Statial
5.6.15			1.40m	Huttal
		÷		- +
·				
·	· ·			
			··· ·· <u> </u>	+
⊢				
		i		
⊨ _			· ·	
;				
} }				
	<u> </u>	- +		··
		4	I	

Dravosburg Overflow

· · ·					
Date 5-12-15	Obscrved Overflow	Possible Event	Time	Inihal ,	
1 3-12-15		~	2 15	Sind J K	
		!		- 7-2 K	
		<u> </u>			
			·		
[]			<u> </u>		
				·	
I					
F					
		}-	··· ···		
			·		
		{	+		
I				'	
ł					

F	-				
Date	Observed Overflow		r		
5-18-18		Put brune Evers		Initial	
		<u> </u>	10 00	- Initial	
· · · · ·					
			- <u> </u>		
ĪĪ			·		
·					
;					
	·				
		1			
			·	·	
				1	
	·	·	i		
1		-			
			+		
		·+			
	!				
· · · · · · · · · · · · · · · · · · ·		[
L		· — ト			
		!	1		
		T			
·			!		
				<u></u>	
		+-			
·	<u></u>	_	_		

5 719/15	Observed Overflow	Putaliste Event	Time	Instead
2119/15			12.53	-neulings
~		· ··· -	4.4	<u> </u>
		1		
		·		
		!		
		┝		
··		l		
~				
!				
·		i		
		·		
			+	
			·	
_ 1	1			

TVES Dravosburg Overflow

				· · · · · · · · · · · · · · · · · · ·
Dato 5-26-15	Observed Overflow	Parathin Reserve	Time	
5.26.15				Indut_
· · · · · · · · · · · · · · · · · · ·			1. 10 pm	nud JK
				,
+				
+	<u> </u>	1 1		
· · · · · ·				~
		+		
· ·				
		I		
·				
· · · · · · · · · · · · · · · · · · ·				
<u> </u>				
I	· · · · · · · · · · · · · · · · · · ·			
		·		
		·		
h	— — — — i	~		
P	·			
·				
r				
			·	
		la	L	J

1 ... 5 21

Orig Observed Overflow Presential Event Time Initial I

Date	1	· · · · · · · · ·		
Date	Observed Overtlow	Passible France	Time	T
6115				Initial
1011	1		1.14	1
	t	<u> </u>	1 1 1	1 1 1 1 1 1
4				F 1
+	1	1	1	
1				
· · · · · · · · · · · · · · · · · · ·	1	1	1	1
			· · · · · ·	/
			1	
	•			1 1
1	•			
· · · ·	· · · · · · · · · · · · · · · · · · ·			1
1	1			·
· ·				1
			÷	<u> </u>
			1	
	— · ··		L .	1
1				
				1 1
1				
1				i i
í				
				1
			. –	· · · · · · · · · · · · · · · · · · ·
				1
				•
		··		' !
1				· · · · · · · · · · · · · · · · · · ·
}↓				' '
1 1				~
• I	1			
1				
1				
1				
1	_	- 1		· · · · · · · · · · · · · · · · ·
				i
1	1			
1		1		
1			_	
1 k			1	l l
1				
		1		
		1		

-

.....

Data Observed Overflow Presede Room Time India C. 4. ADSCA TO ANS INC. VATY ''AL 4. ADSCA TO ANS INTERVISED AND INC. VATY ''AL 4. ADSCA TO ANS INTERVISED AND INC. VATY ''AL 4. ADSCA TO ANS INTERVISED AND INC. VATY ''AL 4. ADSCA TO ANS INC. VATY ''AL 4. ADSCA TO ANS INTERVISED AND INTERVISED AND INTERVISED AND INTER		Statosbulg Overnow						
	Date	Observed, Overflow	Penality Everal	Time				
	-6:4.1	-HOSET	5	10.15.	La Carilar			
					TANIST			
		VACTO	601		<i></i>			
	1				······································			
			┝ ╌					
			<u> </u>					
	┟╼╼╼╼┝							
				+				
			ļ]			
	·							
					- · -			
				·				

Dravosburg Overflow

- -----

Date	Channel ()	· · · · · · · ·	·····	
Date 6-6-15	Observed Overflow	Propertyle Event	Time (0'2'e	Indeal
6 6 1)	······································	↓	10:20	Initial
	·		·	
				├
			· ·	
— <u> </u>	L			
	·			
├ <u>─</u> _				
			······	
	· · · · · · · · · · · · · · · · · · ·			
·				
			— · <u> </u>	
		1		

Dravosburg Overflow

Date	Observed Overflow	Presiden Frank	Time	
Date 6- 9-15	1			Inital "THE # 15/1
			1-25-001	·*** + / 5/1
	<u>t</u> .			
-				
-				_
	1			
	t			
			1	
	1		·	• •- <u></u>
	t			
			1	
		L		
- ·			1	
· _· _·			L	
			1	
		·	—,, -, -, -, -, -, -, -, -, -, -,	
·		1		
	1			
		. 1		
	· · · · · · · · · · · · · · · · · · ·			
	·		- <u> </u>	
	·			
			1	

Antina (Dravosburg Overflow

	-				
Date	Observed Quertion	T			
Date 6-13-14	Observed Overflow	Punelote Eyent	Time 8:32er	Indial - +24. TK	
			8:320	·-+>+1.15+	
)		1			
			····· — —		
1					
·					
			· · · · · ·		
I					
1 1					
	·				
	·				
·					
			— ·		
		- +	•		
				- 1	
·					
1 1					
		·			
F					
r					
' <u></u> ł		1			
				- ,	

Data 0-16-15	Observed Overflow	Possible Event	Time	Initial
0° 16- 14				<u>1748</u> .a
			1.104-1	
_				
		1		
				_
		- T		
		· +		
			······· Ĺ_	
		1	-	
			—i	
	·· · !			
		1		
_				
+		1		
1			}	
†				
			i	
1	T			
	———· ———			
	· · · · · · · · · ·			
ŀ	-	1		
_				
L	!		1	

FAINAT 120 FAI

WED_ Dravosburg Overflow

Da'n	Observed Overflow	Puresities Craest	Time	1
Da'n //_/		V- 8.94	115	indial
	1	E. 124	· · · · -	
·				
			— -	
	l		~	•
	· · · · · · · · · · · · · · · · · · ·			
		t I		
		. 1		
		·	(
			. 1	
4			·	
				~~~~
				·
···			- 1	
			1	
·		1		

# Dravosburg Overflow

0-14/11	Observed Overflow	Passing Evert	Time	T Instal
10-11-11°		17	Time	Je faithal
			·	+*****
1		i —	· · · · · ·	
	i			
		— ·		
		•	L .	
·				
+				
	— - <u> </u>			
				· ·
F !				
		f		
			+	
1				
r				
!· ⊦				
┝─· -+				
·		!	Î	
+	~			
۱ <u> </u>				·
		1		J

### Dravosburg Overflow

.

( hata					_
Date	Observed Overflow	Presitie Event	Time	Initial	- 1
6-21-15			<u> </u>	16 21	1.
		I	<u> </u>		- 11
	·				1
		]			-
				i — — —	_1
		<u>+</u>	·	ł	
			-		
					-
			-		,
····· ··· ·		<u>├-</u> · !		·	i
··		Ik			1
					-
-)		-		·	- 1
			~ .		1
					1
		i i			-1
1					
1					
	· · · _				
					1
					1
					-4
1					
					1
		i			-
1				· ·	1
÷	·				1

. . . . .

1 B.C.A.	υ١	25
	1 R.C.A.	, Been or

Date 5-25-15	Observed Overflow	Passible Event	Time	Initial (1 114)
	·			51 16.7
			+	
~				
			+	
			+	
				_
		!	i	
		i		
			+	
				··
		+		
+				
		1		

• •

# Dravosburg Overflow Hugh Class

-----

Date	Observed Overflow	Pusalitie France	Time	
6 (4.1)			Time	Et IC
				- <u></u>
f				
1		<u> </u>		
		├─		
	• • •	+		
			·	
r				
1				
i				
1				
[			- <u> </u>	
				· · [
	· I.	—— · · · · · · · · · · · · · · · · · ·	t	

### Dravosburg Overflow

Date	Observed Overfluw	-		······
6 30 1	-	- ussene Event	Time	foruti al
			9 0000	
	1			<u> </u>
		++		
· · · · · · · · · · · · · · · · · · ·		1		
	1			
		++		
		├ ŀ		
	1 1			
		· ·		
				_
			Í	
	Li			·
			1	
	<u>+</u>	1	1	_
	L		· - i	
		·		
			_	
	·			
1	l	·		

#### Dravosburg Overflow ET-JK

Date	Observed Overflow	Passing Event	Time	······
1-1-15		.7	Time [2.40	FL IT
F	······································		<u> </u>	- <u></u>
	······			
			:	
	··· ·		·	
1				
1				
I				
				··
t			· ·	
<b>_</b>				
F		— ł		
	- <u> </u>			i
il				··
			<u> </u>	
	1	L		

F				
Date	Observed Overflow	Passade Event	Time 9.50	- Indiat
		T	950	Initial mu tol
i		1		THE T
		<u>+</u>		I
		,		L
		+		
h				
·				
L	_			
		t t		
1			··	
		ł — · _∔	·	
			· (	
┝ <u></u>				
·				
		~		
		i	h	
r+		I.		
		+		
┝╾╴╸ — ┝		- 1		
		+		
·				
				1

SUN Dravosburg Overflow

	•			
Date	Observed Overflow	Passing Press	Dme	
1.7:515	Observed Overflow		TICON	-111 / TZ+
ł			27	- <u>v-</u>
!				
÷				
· · · · · · · · · · · · · · · · · · ·				
	·			
		<u> </u>		
		+		
├				
				[
} +	· · · · · · · · · · · · · · · · · · ·	1		
1				
<u> </u>				
			ŀ-	]
			· — ·	
	······································	· I.		· ]

### Dravosburg Overflow

Dato	Observed Overflow	Passpie Even	Time	LE ICT
- 15	1			
		·	11.15	1 LEICE
	_			1
_		·	· · · · · · · · · · · · · · · · · · ·	+
	÷			
	1		+	
-				
			f	
		_		-
	1			1
	T		L	
			1	
				i
	+		i	1
	}	-		·
	+	- 1	ł	
	1		-·	t
	· · · · · · · · · · · · · · · · · · ·			
	<u> </u>			
	1 1			
	F	·		
	·			
	1 -1			i —
			,	
	L [			
			·	
	t	·		
	1 1	- 1		
. –	· · · · · · · · · · · · · · · · · · ·		· · · · · · · ·	
	· · ·	1	i	
		l		
	' '	1		
	1_			

Date	Observed Overflow			
2:10	Women and Commow	Pussible Event	Time	Initial Stiller
1 10-	i – K		1.15	des let
	<u> </u>	!		
		· · · · · ·		
				·
	I — — —			·····
<u>⊢</u>	·			
<u>}</u>				
	_			~ ~ ~
1				~ ~ ~ ~
		— — I		
			··	
		<u> </u>		
1			İ	· · ·
	·			
├				
I	T		+	· + {
ł l		- t		
				·
· · · ·				
' <u> </u>			_	
				1

Row 1 15 15 per

Dravosburg Overflow

		3			
7-11-15	Observed Overflow	Pussing Erand	Time	Anatori	
7-11-15-			<u> </u>	unru an	
		<u>u</u> .	1. 1.	linitat 1 - ft - j	
	1				
	1			<u> </u>	
				1	
		· · · · ·			
	······································			i	
				· · · · · · · · · · · · · · · · · · ·	
				1	
	1				
		{			
			······	·	
				1	
				+	
				<u></u>	
			-		
	!			T~~	
	· · · · · · · · · · · · · · · · · · ·			<u></u>	
				+	
				1	
		· •		·	
				1	
1					
	·				
		+			
		1			
		!	- 1	L	

No Piter Dravosburg Overflow

Date 15	Observed OverBow	Post line Event	Time	_lunat
- 15 15				t — """"" -
		I-'	1:1.	193457
				· · · · · · · · · · · · · · · · · · ·
i	-			··· ··· ···
			1	
				· -·
			·	
1				
-				
	i			
			_	
			1	
	~			
1			1	
			····	
			- 1	
t				
·				
1				
	1			
		·		-
-		,	ĩ	

していたい。 Dravosburg<u>Overflow</u>

Date 9/5	Observed Overflow	Passible Event	Time	minal Harrison (C)
55			7. 36.	The set of the
		f ~	- 2 ·-	
		1		1
		- · /		· · ·
				! !
		t+		
				1 1
		·		
	· · · · · · · · · · · · · · · · · · ·			
	T			
	1			· · · · · · · · · · · · · · · · · · ·
	t		·	· 1
	I			
		·		1
	·		l l	
				·
·	· · · · · · · · · · · · · · · · · · ·			İ
	L			
	t l			
	1		1	
	11			
	1			
	L I	1		
	[ ]			
	/	<u> </u>		
	1 1	•		
	••• -•• ··· ·· ·			

Date	Observed Overflow	Terretori	-	T
5 11 1-	1	CARDING CARL	Time	Inital EVICT
÷		L .	1.7	DISTER -
		i		·
	t			
· · · · · · · · · · · · · · · · · · ·		1	1	·
·	1	I		····
	'	t		
	I			
_				
	· · · · · · · · · · · · · · · · · · ·	·		
	H			
	1			h – – –
			_	
-	L			
				·
			· ·	
	·			
	· ·			
		1		
		1		
	1			
				· · · · · · · · · · · · · · · · · · ·
		ł		
		1	_	
	4	I		
			_	
			· `	

_ _ _ _

Date	Observed Overflow	Prodice Event	Tima	[ (mitrat
Date X-(17)	Observed Overflow			- <u></u>
				inter and an
		· · · · ·		
				· ·
L				
				· · · · · · · · · · · · · · · · · · ·
			·	
]				
			— — ·	
				· ···
1		·· L	ł	

# Dravosburg Overflow

Valm	Observed Overflow	Pensible Event	Time -	
<u> </u>	Hine &			wyal
	· · · · · · · · · · · · · · · · · · ·	الاد اوتسا	···	e' JE
[				·
			· ·	
		h		
<u>├</u> _·				
L				
			+	
	· · · · · · · · · · · · · · · ·			
		L		
┝── - <b> </b>				
			+	
	1.0			
			+-	· · · · · · · · · · · · · · · · · · ·
		•  -		
		-	<u> </u>	
			·	]
	· · · · · · · · · · · · · · · · · · ·			

### Dravosburg Overflow

Date	Observed Overflow	Passilie Event	Tinte	Initial
- · · · · ·	1		7	7-
				1 1 1 1 27
·		ļ		I
· · · · · · · · · · · · · · · · · · ·	· · · · · · · · · · · · · · · · · · ·			
				· ·····
	· ·			
		[		
1				
				··· ·
		1		
1	T	<u> </u>		
	_			
		_ •	1	
	·····		· · · · · · · · · · · · · · · · · ·	
	· · · · · · · · · · · · · · · · · · ·	,		
			— — · · · · · · ·	
:			i i	
/				
		1		
			i	
	L			

Date 5 4-15	Observed Overflow	Passible Event	Типо	Indual
- Y-15-		[. / ]	12014	The state
· ·				
		┝		
				—
		j- ;	— —	· .
			• • •	
	·			
·				·
+	· _ ·			
T		;		
Ĺ - †				
			+	
·			•	'

Date	Observed Overflow	Pesatite Event	Time	Indui
7-6-		TI		ET JY-
			1	6
			<b>i</b>	
		1		
	[		_	·
L		-1		; i
				·
		+ -		
		<u>†</u> · -∣		·····
1		1		
,		+		—·
i~~~~~~~~~~~~~~~~~~~~~~~~~~~~~~~~~		† I		
		† †		
		ti	• · · · · · · · · · ·	
		T - T	·····	
		+ +		
<u> </u>		1		
·		<u>+</u> −		
F:		1 ——	···· - +	—— ·i
		1	· i	
· · · ·		<u> </u>		1
·	·	• · i-		!

# Dravosburg Overflow

Date	Observed Overflow Pessible Eve		
Date 7.10 15	Conditive Crofflow Pessible Ere	m Time	Initial
1.15.12	1 . V	- 1 12-11	301.1.2.
		· ·	
		1	
	1	1 1 1	
	↑		
-	1 l	. L	
-			
-	·		-
	•	1 1	
	1	1 1	
	· · · · · · · · · · · · · · · · · · ·	┑─╍╴╺╼╾┼	
-	+		
		1	
		· · · · · · · · · · · · · · · · · · ·	
	t+		
		1	
	·	;	
	'		
		·• 1	
	• • •		
		1°	

### Dravosburg Overflow

Date	Observed Overflow	Passible Event	Time 🗌	Arrists and
<u>t (†</u> 6			1. 15	+1 1
				· · · · ·
		•		
	•	• _ <del> </del>	·	1
	_	ł		1
		-		1
				· ·
_ , ,	-			• •
	—	1 1		• -
-	—	- )		+
<u> </u>		_		
				Ī
				•
				!
- 4				•
1			_	
	• •	-		
·	r			
	k	-		
[				
				-
	1			
- i				
I	1	1		

A Pute	Observed Overflow	Panalbig Event	Time	Initial
イブごうぐ	· · · · · · · · · · · · · ·		0 33	
			<u> </u>	
		•		
	·	1		
	1			
		t		
	·			·
·				
	-	· · - ·		
		i		
	· · · · · · · · · · · · · · · · · · ·			
			· -	
└─── - I		<u> </u>		
				·······
			··	
	·			
			<u> </u>	
		t j		
· ·	· ·			۰

Data		r		
Date 9.37.15	Observed Overflow	Possible Eveni	Time 7.12	Bruhal AIIISLE
1 930 5	1		7 17	intere 1
	•	*		
				+ +
h				I
	1			
				1. 1
L				
1				+
		I		1 1
· ·		r		
1				
.⊢		,		[]
	1	1		
		- ·		
··· · · · · · · · · · · · · · · · · ·				1
_			-	
		h		
		1	1	
				7
1				
				!
$\langle -$				
h				

#### Dravosburg Overflow

	-			
Dale	Observed Overflow	Possible Erant	Tima	- Initial
10-4	-	L /		Initial
r	·			
L · ·			·	
·		<u>!</u> ]		
				]
1			· ·	
ļ				
<u>├</u>				
<u>├</u> · <u></u> ·			·	
		· ł		
i				
┝	·			
├──				
	· · l	·	1	

#### Date Observed Overflow alible Event Time luvbat 1 10-10 4 ľ - ---

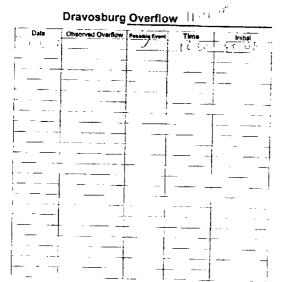
	Dravosburg	<u>Overflo</u>	F'^*	10.21
Date -	Observed Overflow	Porsible Event	Time	inital
1- • 2_		¦ ~´	• 0 is	JELU
		+		!
			· · · ·	
<u>├</u>		+		!
L		· · · · · · · · · · · · · · · · · · ·		
		<u> </u>		·
· ~		·		
		T _		
-				
	-	+·		·
		· · · ·		
!		· ····		

- - - - - -----

	-			
 	Observed Overflow	Passale Event	Time	tutial
16-11:			Time 2 c y	funtial.
				· · · · ·
L ,				
·				
*			· · · · · · · ·	
1 - 1				··
				····· ·
'↓				
<u>}-</u> ↓	~	·		
┡╴ ┦		··		
		· /		
	1			
		1	. [	
⊢— +				<u> </u>
		$\rightarrow$	ł	
		{		ļ

#### Dravosburg Overflow

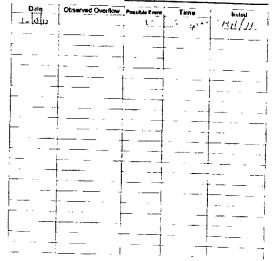
-	-				
Data	Observed Dverilow	Fursible Event	Time		
「小丁			_19.22	Initial {}	
		}		l	
	t —	+	·	-	
		<u> </u>			
		¦ i		•	
			· ·	+	
—· .		<u>⊢</u>			
·		r			
		$\vdash$ $\dashv$			
		-			
			· _ ·	·	
· ·	·				
			· _		
				·	
4	··	· · · · · · · · · · · · · · · · · · ·			



		T	1	
Data	Observed Overflow	Posuble Event	11me . 25	Indai
11-19 11		1-	2.00	In stor
		₩ ⁺		1 2 2 2
		ł !		
1		1		
		1	-	
- 1		·		÷
		1		•
	-	· · · · · · · · · · · · · · · · · · ·		
		1		1
		1		;
				i
				-
				·
				1
1				1
		· · · · · · · · · · · · · · · · · · ·		÷
			-	·
		1		<u>+</u>
				-
				1
· ;		·		
i				
· ·				÷

Daie Observed Overflow Freudant Frent Time Initial

#### Dravosburg Overflow



### Dravosburg Overflow

Date	Observed Overflow	Pass Bie Frank	Time	1
12/18				Ledine
	·	h	10 10.4.5	- ALL/ET_
	├- ·			
				i
		—— · }	·	_·_
			·	
		_		
·				
		- 1	—-— -ł	
			— —+	
i		— I		1
			<u> </u>	
+	~ — — ⊬			]
+	-· [		- r	
	. – – –		· · · · · · · · · · · · · · · · · · ·	

-Date 12/-4/15	Observed Overflow	· · · · · · · · · · · · · · · · · · ·		
U	CONTRACTOR OVINTEW	Passible Fuent	Time	
1 12 1.060		1	<u> </u>	linitat VII. IET
1 1.1.1.1.1.			10 %	ind lat-
		+		1 4 H / C
•				· company
			_	
· · · · · · · · ·		1		1
1 1		1	-	
+		4 [		
1		• • • • • • •	_	L
		·		
				1
J		·		r — — I
1				1
1		· [		
F				
1				1
- i - i				
				· /
				·
1	1			·· ·· ·· ··
· — — .				1
- ( )		· · •		·
	-	1		
				L I
· I		i		
		· · ·	-	
+	·			
· · · - ·				1 1
	-			
· — ·		,		
		- t		
1 –		i		
1				
		1		-
1 1			-	
1				1
1 1				
			1	1
1 ,			-	
1		+	·	
· · · · ·	1		1	
1		4 -		
1				
	L			

Dravosburg Overflow

Dete	Observed Overflow	Possible Event	Time	Instal
- 28	· · · · · · · · · · · · · · · · · · ·		Time	
			Tr 77 - 1	-114
		1		-
_	1			
	1	t t		
	+···· ·	I — —		
—			_	
		_		
			· ·	
·	+		_ /	
	1.	, 1		
	Ţ			
		· ·		~
	·			
		-		
	·			
		i i		
	1	· i		
	·			
	<u>├</u> ──── · ── · ─┥			
	·!			
	1			
	f	F		
	h i			
	l I			
				····
	· · · · · · · ·		1	

Oate	Observed Overflow	Passible Press	Time	
- 12-210			TIN	noul "num/.31"
1				- martine
I		۳ 		
} ↓		!		
·				
		· · -+		
		i	<u> </u>	
			· i	
1 l				
	·			
t			I	
1				
F				
		·		
	······································			[
'_		·		
	1			
· ·	ī			·

Month	Total (24-hour) Precipitation (in)	Total Overflow (MG)
January	2.32	0.143
February	1.32	0.213
March	4.15	7.938
April	4.29	1.344
May	2.3	0.813
June	9.4	1.345
July	2.67	0.754
August	1.88	0.254
September	4.01	0.741
October	3.18	0.231
November	1.85	0.068
December	3.76	0.149
TOTAL	41.13	13.9934

January Daily Rainfall		
Date	Precipitation (in)	
1-Jan		
2-Jan	0.01	
3-Jan		
4-Jan	0.10	
5-Jan	0.02	
6-Jan	0.21	
7-Jan		
8-Jan		
9-Jan		
10-Jan	0.08	
11-Jan	0.01	
12-Jan	0.41	
13-Jan	0.20	
14-Jan	0.12	
15-Jan		
16-Jan		
17-Jan	0.02	
18-Jan	0.13	
19-Jan		
20-Jan		
21-Jan		
22-Jan		
23-Jan		
24-Jan		
25-Jan		
26-Jan		
27-Jan	0.15	
28-Jan		
29-Jan		
30-Jan	0.01	
31-Jan		
Total	1.47	

Febru	ary Daily Rainfall
Date	Precipitation (in)
1-Feb	
2-Feb	0.27
3-Feb	0.01
4-Feb	
5-Feb	0.45
6-Feb	0.03
7-Feb	
8-Feb	0.02
9-Feb	
10-Feb	
11-Feb	0.05
12-Feb	0.01
13-Feb	
14-Feb	0.15
15-Feb	0.03
16-Feb	
17-Feb	0.01
18-Feb	0.18
19-Feb	0.18
20-Feb	0.09
21-Feb	0.28
22-Feb	
23-Feb	0.01
24-Feb	
25-Feb	
26-Feb	0.01
27-Feb	
28-Feb	
29-Feb	
Total	1.78

March Daily Rainfall		
Date	Precipitation (in)	
1-Mar		
2-Mar		
3-Mar	0.01	
4-Mar	0.15	
5-Mar		
6-Mar		
7-Mar		
8-Mar	0.05	
9-Mar		
10-Mar		
11-Mar		
12-Mar	0.84	
13-Mar		
14-Mar		
15-Mar	0.05	
16-Mar		
17-Mar		
18-Mar		
19-Mar	0.12	
20-Mar		
21-Mar	0.05	
22-Mar		
23-Mar		
24-Mar		
25-Mar		
26-Mar		
27-Mar		
28-Mar	0.04	
29-Mar	0.67	
30-Mar	0.11	
31-Mar		
Total	2.09	

- - - - - -

_

_ ___

April Daily Rainfall		
Date	Precipitation (in)	
1-Apr		
2-Apr	0.50	
3-Apr	0.36	
4-Apr	0.65	
5-Apr		
6-Apr		
7-Apr	0.04	
8-Apr	0.07	
9-Apr		
10-Apr		
11-Apr	0.25	
12-Apr	0.01	
13-Apr		
14-Apr	0.18	
15-Apr	0.23	
16-Apr		
17-Apr		
18-Apr		
19-Apr		
20-Apr		
21-Apr		
22-Apr	0.04	
23-Apr		
24-Apr		
25-Apr	0.25	
26-Apr		
27-Apr		
28-Apr	0.48	
29-Apr	0.17	
30-Apr	0.75	
Total	3.98	

- -- - -

May Daily Rainfall		
Date	Precipitation (in)	
1-May	0.02	
2-May		
3-May	0.18	
4-May		
5-May		
6-May		
7-May	0.17	
8-May		
9-May		
10-May	0.54	
11-May		
12-May	0.24	
13-May	0.52	
14-May	0.03	
15-May	0.84	
16-May	0.25	
17-May	0.13	
18-May		
19-May		
20-May		
21-May		
22-May		
23-May		
24-May		
25-May		
26-May		
27-May	0.01	
28-May	1.42	
29-May	0.03	
30-May		
31-May		
Total	4.38	

June Daily Rainfall		
Date	Precipitation (in)	
1-Jun		
2-Jun		
3-Jun	0.55	
4-Jun	0.22	
5-Jun	0.11	
6-Jun		
7-Jun		
8-Jun	0.09	
9-Jun		
10-Jun		
11-Jun	0.30	
12-Jun	1.00	
13-Jun	0.74	
14-Jun		
15-Jun		
16-Jun		
17-Jun		
18-Jun	0.42	
19-Jun	0.36	
20-Jun	0.01	
21-Jun	0.58	
22-Jun	0.01	
23-Jun		
24-Jun	0.47	
25-Jun	0.39	
26-Jun		
27-Jun		
28-Jun	0.23	
29-Jun	0.31	
30-Jun	0.03	
otal	5.82	

July Daily Rainfall		
Date	Precipitation (in)	
1-Jul		
2-Jul		
3-Jul	0.06	
4-Jul		
5-Jul		
6-Jul		
7-Jul		
8-Jul	0.09	
9-Jul		
10-Jul		
11-Jul		
12-Jul		
13-Jul	0.42	
14-Jul		
15-Jul		
16-Jul		
17-Jul		
18-Jul	0.05	
19-Jul	0.84	
20-Jul	0.01	
21-Jul		
22-Jul		
23-Jul	0.01	
24-Jul	0.01	
25-Jul		
26-Jul	0.44	
27-Jul	0.59	
28-Jul	0.09	
29-Jul	0.05	
30-Jul	0.03	
31-Jul	0.05	
Fotal	2.63	
Uldi	4.03	

August Daily Rainfall		
Date	Precipitation (in)	
1-Aug	0.05	
2-Aug	0.28	
3-Aug	1.41	
4-Aug	0.01	
5-Aug		
6-Aug		
7-Aug		
8-Aug		
9-Aug		
10-Aug		
11-Aug	0.22	
12-Aug	0.98	
13-Aug	0.04	
14-Aug		
15-Aug		
16-Aug		
17-Aug	0.03	
18-Aug	0.06	
19-Aug		
20-Aug	1.30	
21-Aug	0.07	
22-Aug	0.29	
23-Aug	0.01	
24-Aug		
25-Aug		
26-Aug		
27-Aug	0.12	
28-Aug		
29-Aug		
30-Aug		
31-Aug	1.08	
Total	5.95	